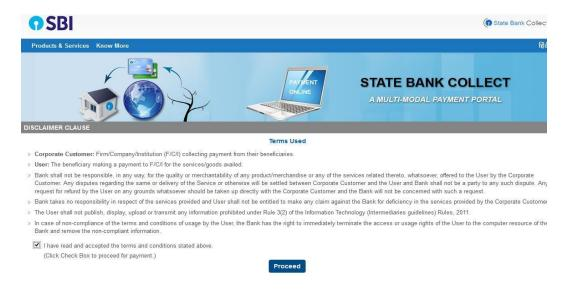


Indian Oil Corporation Limited (Refineries Division) Haldia Refinery

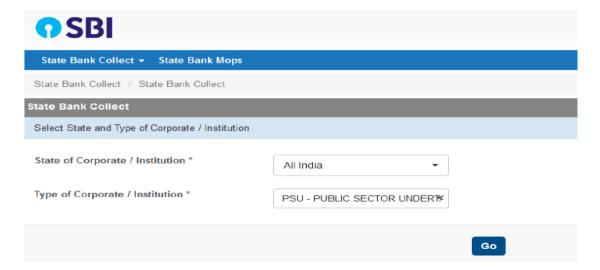
Advertisement No. PH/R/01/2019

Payment Procedure for Application fee against Advt. No. PH/R/01/2019

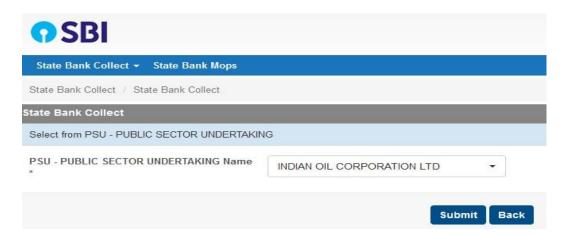
- 1. Go to link https://www.onlinesbi.com/sbicollect/icollecthome.htm
- 2. Click on I have read and accepted the terms and conditions stated above checkbox and click on Proceed



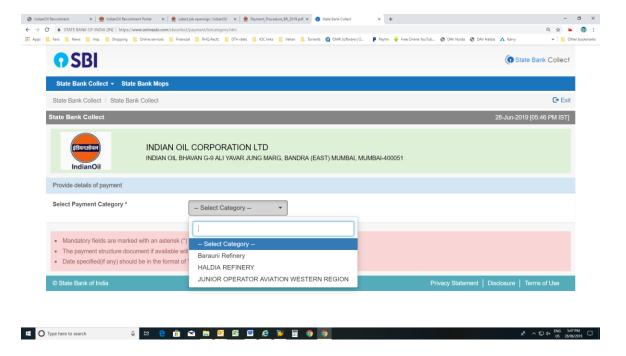
- 3. Under State of Corporate / Institution Select "All India"
- 4. Under Type of Corporate / Institution Select PSU Public Sector Undertaking
- 5. Then Click on Go



6. In PSU/ Public Sector Undertaking Name select Indian Oil Corporation Limited and click Submit



7. Under Select Payment Category select Haldia Refinery



8. Fill in all fields in the form and proceed for payment of fees. In the 'Category' field, select Haldia Refinery. Then fill the other fields and complete the payment of application fees.
