

इंडियन ऑयल कॉर्पोरेशन लिमिटेड

नोंगाइगाँव रिफाइनरी

दाकपर : वालीगाँव - 783 365 विज्ञा - विशंग (असम्)

Indian Oil Corporation Limited

Bongaigaon Refinery

RO.: Dholigoon, Dist.: Chirang, Assum-783385

Phone : 03664-

E-mail

Website: www.ioct.com FAX: 03664-



REF: IOC/BGR/ENV/DHDT/MoEF&CC/2022-23/02

Date: 28/06/.2023

To
The Regional Officer,
Ministry of Environment, Forest and Climate Change,
Integrated Regional Office, Guwahati,
4th Floor, House fed Building,
GS Road, Rukminigaon Guwahati-781022

Subject: Half yearly Report for the period of (124 October, 2022 to 31st March, 2023) for Diesel Hydro Treatment Plant

Sir.

With reference to above, we are enclosing the Six Monthly Report for the period of 1st October, 2022 to 31st March, 2023 for your kind perusal. The reports are being sent as per EIA Rules'2006 on the "Environmental Clearances" issued by MoEF&CC to Bongaigaon Refinery (BGR), for "Diesel Hydro Treatment Project".

Thanking you,

Yours faithfully,

(Biman Gogoi) CM (HSE) Ph: 9435122647

Copy to:

- Member Secretary, Pollution Control Board, Assam Barnunimaidam, Guwahati - 781 021
- Zonal Officer, Central Pollution Control Board Eastern Zonal Office, 'TUM-SIR', Lower Motinagar, Near Fire Brigade H.Q., Shillong – 793014

"Half yearly Report for "Diesel Hydro Treatment Plant"

For the period (1st October, 2022 to 31st March, 2023)



Submitted by:

Indian Oil Corporation Limited Bongaigaon Refinery

PO: Dhaligaon. District: Chirang. Assam

Diesel Hydro-treatment Project,

MoEF letter No. J.11011/78/2001-IA-II (I) dated 25/06/2002. Renewal of "Environment Clearance" by MoEF on 01.05.2006

Six Monthly Status Report for the period: (1st October, 2022 to 31st March, 2023)

INDEX:

SI. No	Conditions	Status	
1.	Specific & General conditions Compliance status of Diesel Hydro treatment Project.	Annexure- A	
2.	Six monthly Stack Monitoring/ Air Quality Data	Furnished in Appendix-A1	
3.	Six monthly effluent discharged quantity,Quality	Furnished in Appendix-A2	
4.	Tree Plantation Data	Furnished in Appendix-A3	
5.	Additional Information	Furnished in Appendix-A4	
6.	Quarterly Fugitive Emission Reports.	Furnished in Appendix-A5	
7.	Annual return of hazardous waste	Furnished in Appendix- A6(a)	
8.	Authorization from PCBA under Hazardous and Other Waste (Management and Transboundary Movement) Rules 2016	Furnished in Appendix-A6(b)	
9.	Details of Waste water treatment and disposal system	Furnished in Appendix-A7	
10.	Quarterly Noise Survey Reports.	Furnished in Appendix-A8	
11.	Status of Rainwater Harvesting	Furnished in Appendix-A9	
12.	Screen Shot of IOCL Website upload of report	Furnished in Appendix-A10	
13.	NABL certificate of QC Lab of Bongaigaon Refinery	Furnished in Appendix-A11	
14.	Employees Occupational Heath Check up Status	Furnished in Appendix-A12	
15.	Flare system.	Furnished in Appendix-A13	

Sr. No	Specific Conditions	Compliance Status
i	The company must comply with conditions and safeguards stipulated by the Ministry while granting environmental clearance to the refinery expansion project vide Ministry's OM No. J-11011/24/90-IA II (I) dated 3 rd June 1991	All conditions of the environmental clearance are complied and verified by statutory agencies time to time. (Please Refer to compliance report of Refinery Expansion Project and other compliance report against EC granted to BGR.)
ii	A comprehensive risk assessment study for the complex must be undertaken and report submitted to the Ministry before commissioning of the Diesel hydro-treatment project.	 Rapid Risk Analysis (RRA) was carried by M/s EIL in September'2006, and a copy of the report was also submitted to your good office vide our letter No. BRPL/ENV/MS-MAX/06-07/03 dated 08.11.2006. Comprehensive Risk Assessment was conducted by M/s Chilworth Technology Pvt. Ltd. was submitted on 11.10.2010. Post commissioning, fresh CRA was carried out by M/S CGC Converse Technologies in 2016 and M/s Environmental Technical Service Ltd. In 2021.
iii	The company must formulate and firm up a scheme/action plan for handling the oily sludge which is presently being disposed off into the oil sludge lagoon. The firmed up plan must be submitted to the Ministry within one year.	BGR has engaged authorized third party for processing of the oily sludge & recovery of oil from the oily sludge stored in the sludge lagoon by mechanized centrifuge processing. Melting pit facility is also available for recovering oil from oily sludge. During 1 st October, 2022 to 31 st March, 2023, 4296 MT of oily sludge has been processed by mechanised processing.
		A confined bio reactor was commissioned in July 2017 in association with IOCL R&D for bio-remediation of residual oily sludge. During 1 st October, 2022 to 31 st March, 2023, 21.0 MT of oily sludge has been processed in the Bio-reactor.
iv	The project proponent shall also comply with all the environmental protection measures and safeguards recommended in the EMP and risk analysis report prior to commissioning of the project.	Environmental protection measures and safeguards recommended in the EMP and in risk analysis reports are implemented & complied.
v	Company must take additional measures to mitigate the risks including the following:	-
	a. Provision of double mechanical seal for the pumps handling H2S to reduce the frequency of failure	Taken care off in design stage, installed & commissioned.
	b . Provision of adequate no. of H ₂ S detector (s) in appropriate locations of the plant for early detection of the leak, so that the release duration and hence the hazardous consequence is reduced.	Following no. of H_2S detectors along with HC/H_2 detectors provided in various process units under DHDT project as on 30^{th} Sep'2021 after new addition. DHDT: (HC = 35 , $H_2S = 5$, $H_2 = 9$) HGU: (HC = 15 , $H_2S = 4$, CO = 4 , $H_2 = 4$) ARU: (HC= 18 $H_2S = 6$) SWSU: (HC= 18 $H_2S = 7$) SRU: (18 (H ₂ S= 15 , HC= 18 18 18 18 18 SRU: (18 S= 18 SRU: (18
	c. Provision of emergency stop button for rich amine group in the control room to stop the pump.	Taken care off in design stage, installed & commissioned.

Sr. No.	Specific Conditions	Compliance Status
vi	Government of Assam (Dept. of Forest and Wildlife), must prepare a contingency plan to mitigate the adverse impact of the increased human activities on the wildlife habitat around the refinery, mainly w.r.t. Golden Langur. Funds for implementing mitigation strategies should be provided by the company. The refinery should also arrange to provide free gas to the villagers residing within Kakoijana reserved forests as well as residents of Hapachara, Garegaon, Gorapara, Rabhapara and Chitkagaon, so that felling of trees for fuel wood is reduced .A comprehensive Action Taken Repot should be submitted within one year.	Complied. i) Free LPG connection under 'Prime Minister's 'Ujjwala Yujana' has been provided by IOC, (M D), in the villages mentioned ii) BGR has planted around 3000 tree saplings in Rabhapara in Kakoijana Reserve Forest iii) Awareness program was also arranged by IOCL, BGR, among the adjoining villagers of Kakoijana Reserve Forest time to time. One such program was arranges, where noted environmentalist, forest men Dr. Jadav Payang was present as guest speaker.

	One and One differen	Oamariianaa Otatua
SL.	General Conditions	Compliance Status
i	The project authority must adhere to the stipulations made by Assam State Pollution Control Board and State Government.	Complied. Stipulations made in the environmental clearance of the project are taken care during detailed engineering and any stipulations made by Assam State Pollution Control Board and State Government implemented.
	No expansion or modification of the plant should	Complied.
ii	be carried out without prior approval of this Ministry.	EC was granted by MoEF&CC to BGR for IndMax & BS-VI projects vide letter F. no.J11011/48/2016-IA-II (I), Dated 19 th Apr'2017.
		The project aims to enhance expansion of Crude processing from 2.35 to 2.7 MMTP, other associated projects, e.g. DHDT capacity from 1.2 to 1.8 MMTP, HGU from 25 KTPA to 30 KTPA, CRU-MSQ revamp and SDS (SRU) unit. All the units of the Projects are commissioned successfully.
iii	Handling, manufacturing, storage and transportation of hazardous chemicals should be carried out in accordance with the Manufacturing, storage and transportation of hazardous chemicals Rules, 1989, as amended in 1991. Permission from State and Central nodal agencies in this regard must be obtained.	Complied. The rules and guidelines under Manufacture, Storage and Import of Hazardous Chemicals (MSIHC) Rules, 1989 are complied.

iv (A)	Hazardous wastes, if any, must be handled and disposed as per Hazardous waste (Management and handling) Rules, 2008. Authorization from State Pollution Control Board in this regard must be obtained.	Complied. Authorization under Hazardous and Other Waste (Management, and Transboundary Movement) Rules 2016 obtained from PCBA and valid up to 31 st March, 2027. Copy attached as Appendix A6 (b).
v fa		Copy attached as Appendix A6 (b) .
v fa		
	Adequate provisions for infrastructure facilities such as water supply, fuel, sanitation etc. should be ensured for construction workers during the construction bhase so as to avoid felling of trees and collution of water and the surrounding.	Complied. Infrastructure facilities like water supply, canteen facility, sanitation were provided during the project construction period to the workers.
p s c s n s	plant area should be kept well within the standards (85 dBA) by providing noise control measures including acoustic hoods, silencers, enclosures etc, on all sources of noise generation. The ambient noise levels	 Complied. a) Taken care off in the design stage, installed & commissioned. b) Precautionary measures were taken during construction period to control the noise level & present activities do not generate noise of high db. c) Quarterly Noise Survey is being carried out regularly to check noise level. Quarterly Noise survey report for the period of 1st October, 2022 to 31st March, 2023, is attached as Appendix A8.
v	Occupational health Surveillance of the workers should be done on a regular basis and records maintained.	Complied. Report Attached as Appendix A12
i v	A separate environmental management cell with full fledged laboratory facilities to carry out various management and monitoring functions should be set up under the control of Senior Executive.	Complied. Already exists. BGR is having a separate environmental monitoring dept. (Health Safety & Environment dept.) and a full-fledged Quality control laboratory to carry-out environment management and monitoring functions. BGR Environment Laboratory is accredited by NABL (Copy attached as Appendix A11)
r	The funds earmarked for the environmental protection measures should be reported to this Ministry and SPCB.	Complied. Funds were made available for implementing all recommendations
x r	Six monthly status reports on the project vis-a-vis Implementation of environmental measures should be submitted to this Ministry (Regional Office, Shillong/ CPCB/SPCB).	Complied. Soft copy of last six monthly compliance reports was submitted vide, document no. IOC/BGR/ENV/DHDT/MoEF&CC/2022-23/01 Date: 30.12.2022
		The six monthly compliance reports were also displayed on the Website of the Company. Screen shot attached as Appendix A10 .

SL.	General Conditions	Compliance Status
xi	The project proponent should advertise in at least two local newspapers widely circulated in the region around the project, one of which shall be in the vernacular language of the locality concerned informing that the project has been accorded environmental clearance by the Ministry and copies of the clearance letter are available with State Pollution Control Board/Committee and may also be seen at Website of the Ministry and Forests at http://envfor.nic.in The advertisement should be made within 7 days from the date of issue of the clearance letter and a copy of the same should forwarded to Ministry's Regional Office at Shillong.	Complied.
xii	The Project Authorities should inform the Regional Office as well as the Ministry the date of financial closer and final approval of the project by the concerned authorities and the date of land development work.	Board of Directors of the Company has approved revised cost estimate of Rs.1701.52 Crore. Last capitalization date is 06.06.2015. The initial capitalization date is 13.08.2011 (Original approved cost is Rs. 1431.91 crore) for this project on 28th May, 2008. Financial closure of DHDT Project is not yet complete because of some pending issues of GTG package, which is part of DHDT Project.

Sr. No	CONDITIONS (As given in concurren	ce to changes in Env. Clearance dated May 1, 2006)		
i	The total SO_2 emission level from the unit after the proposed up gradation shall not exceed 40 kg/MT of the feed.			
ii	The company shall comply with the revised standards of NO_X emission.	Taken care in design stage itself.		
iii	The total effluent generation shall not exceed 7.9 m³/hr The fresh water consumption shall not exceed 275 m³/hr.			
iv	No further modernization of project shall be carried out without prior permission of this Ministry.	Complied. EC was granted by MoEF& CC to BGR for IndMax & BS-VI projects vide letter F. no.J11011/48/2016-IA-II (I), Dated 19 th Apr'2017. The project aims to enhance expansion of Crude processing from 2.35 to 2.7 MMTP, other associated projects, e.g. DHDT capacity from 1.2 to 1.8 MMTP, HGU from 25 KTPA to 30 KTPA, CRU-MSQ revamp and SDS(SRU) unit. All the units of the Projects are commissioned successfully.		
V	The company shall comply with the conditions stipulated in the clearance order of even no. dated 25 th June, 2002.	Complied.		
	The company shall carry out a comprehensive risk assessment study and a copy submitted to the Ministry before commissioning of the Diesel Hydro Treatment Project.	Complied. 1. Rapid Risk Analysis (RRA) was carried by M/s EIL in September'2006, and a copy of the report was also submitted to your good office vide our letter No. BRPL/ENV/MS-MAX/06-07/03 dated 08.11.2006.		
vi	A comprehensive risk assessment study for the complex must be undertaken and report submitted to the Ministry before commissioning of the Diesel hydro-treatment	Comprehensive Risk Assessment conducted by M/s Chilworth Technology Pvt. Ltd. was submitted on 11.10.2010.		
	project.	3. Post commissioning, fresh CRA was carried out by M/S CGC Converse Technologies in 2016 and M/s Environmental Technical Service Ltd. In 2021.		

Status of Diesel Hydro-Treatment Project

(1st October, 2022 to 31st March, 2023,)

Environmental Clearance for Diesel Hydro-treatment Project, MoEF's Letter No. J.1101/78/ 2001- IA- II (I) dated 25/06/2002

Status:

Following are some of the important mile stones towards implementing of the project:

1. Renewal of "Environment Clearance" from the Ministry of Environment & Forests:

The Ministry of Environment & Forests had conveyed its 'No Objection' to the proposed revised Diesel up gradation project at Indian Oil - Bongaigaon Refinery vide their letter No.J-II0II/78 /2001- IA 11(1) dated 01.05.2006.

2. Renewal of "NOC" from State Pollution Control Board:

Pollution Control Board of Assam had renewed the NOC vide their letter No. WB/Z-II/T-1 345/2000-2001/138 Dated Guwahati, the 8th May, 2006

3. Board approval for Project:

Board of Directors of IOCL has approved revised cost estimate of **Rs.1701.52** Crore (original approved cost is Rs. 1431.91 crore) for this project.

4. Fresh REIA & RRA Study:

REIA & RRA study for the project was carried out by M/s EIL, New Delhi. Final report was submitted in September, 2006.

Further, HAZOP study for DHDT unit (13.12.06 to 22.12.06), Sulfur Block (15.01.07 to 24.01.07), HGU (08.10.07 to 12.10.07) and OSBL Utilities & Off sites (16.10.07 to 17.10.07) completed and reports submitted by EIL on 04.01.07, 17.02.07, 27.10.07 & 31.10.07 respectively.

Fresh HAZOP study completed by Asia Pacific Risk Management Services Pvt. Ltd in February 2014

Further, Fresh EIA & RRA for New Projects conducted in 2015-16 by M/s ABC Techno Lab Pvt. Ltd, Chennai

1. Commissioning of various units under DHDT project:

- a) All the utilities & off sites viz. LP steam, MP steam, VHP steam, Service Water, DM water, Drinking water, Nitrogen, Process Air, Inst. Air, CK, Slop, GO, FG lines commissioned
- b) H₂ unloading & Storage facility along with H₂ unloading Compressor commissioned
- c) All the Seven Feed tanks commissioned
- d) Nitrogen Plant & Flare System commissioned
- e) Hydrogen Generation Unit (HGU) commissioned in March, 2011
- f) Diesel Hydro Treatment (DHDT) Unit has been commissioned in August, 2011.
- g) Amine Absorption Unit & Sour Water Stripping Unit commissioned
- h) Sulfur Recovery Unit (SRU) commissioned in December, 2012.
- i) Gas Turbine Generator (GTG) with Heat Recovery Steam Generator (HRSG) commissioned in May, 2013.
- j) HGU Revamp (Capacity enhancement from 25 TMTPA to 30 TMTPA) in March.2020.
- k) DHDT capacity enhancement from 1.2 MMTPA to 1.8 MMTPA in March, 2020.

<u>APPENDIX -A1</u> STACK MONITORING DATA: (1st October, 2022 to 31st March, 2023) A. SO₂ Emission (mg/Nm³):

Stacks	Freignian Otal	Observed value			
	Emission Std.	Min	Avg.	Max	
CDU-I		2.37	106	156.4	
CDU-II		2.96	10.2	15.5	
DCU-I		3.97	11.7	96.0	
DCU-II		4.00	8.4	12.2	
СРР	700	10.56	158	355.5	
Reformer	~ "	10.23	29.6	106.8	
HO-1	a.	24.7	116	245.0	
HO-2). F		Shut Down		
Isomerisation	For F	4.89	36.7	122.1	
DHDT	"	0.06	18.8	300.2	
HGU		13.7	14.8	20.9	
SRU		80.84	169.6	172.1	
GTG		0.64	7.9	33.5	

NO_X Emission (mg/Nm³)

Stacks	Funitaria a Otal		Observed val	ue	
	Emission Std.	Min Avg.		Max	
CDU-I		16.0	24.5	31.8	
CDU-II		6.7	15.0	22.8	
DCU-I		2.8	8.9	19.0	
DCU-II	350	7.0	8.7	10.4	
СРР		9.5	24.4	37.0	
Reformer		21.6	52.1	60.9	
HO-1		84.1	121.7	151.1	
HO-2	шш		Shut Dowr	Avg. Max 24.5 31.8 15.0 22.8 8.9 19.0 8.7 10.4 24.4 37.0 52.1 60.9 21.7 151.1 ut Down 48.9 78.4 6.0 6.0 10.3 25.0 Analyser	
Isomerisation	For	4.4	48.9	78.4	
DHDT		6.0	6.0	6.0	
HGU		4.9	10.3	25.0	
SRU		No Analyser			
GTG		3.4	10.5	19.0	

C. PM Emission (mg/Nm³)

Stacks	Emission Ctd	Observed value		
	Emission Std.	Min	Avg.	Max
CDU-I		2.33	9.91	31.8
CDU-II		3.87	7.86	17.8
DCU-I		80.0	5.85	36.2
DCU-II		3.63	7.20	23.0
CPP	20	1.05	10.46	26.0
Reformer	5 -	4.21	15.65	60.9
HO-1	". 45	0.62	26.07	147.0
HO-2	, L	Shut Down		
Isomerisation	For F	4.38	13.79	76.6
DHDT	_	0.22	1.39	8.93
HGU		0.34	2.10	15.6
SRU		0.54	1.71	6.16
GTG		0.83	4.66	25.0

STACK MONITORING DATA: (1st October, 2022 to 31st March, 2023)

D. CO Emission (mg/Nm³)

Stacks	Emission	Observed value		lue	
Olacka	Std.	Min	Avg.	Max	
CDU-I		4.73	33.42	150.1	
CDU-II		3.47	10.39	20.6	
DCU-I		3.70	9.91	93.0	
DCU-II		0.89	6.51	12.2	
СРР		2.00	35.64	241.7	
Reformer	= 200	7.28	11.94	36.2	
HO-1	Ö. Ö.	10.54	26.45	130.0	
HO-2	For F		Shut Down		
ISOMERISATION	ш.ш.	4.89	13.76	40.8	
DHDT		0.05	11.18	300.2	
HGU		7.22	16.46	21.0	
SRU		0.00	0.08	0.3	
GTG		4.15	18.43	52.3	

E. Ni + V Emission (mg/Nm³):

	Emission		Observed value		
Stacks	Std.	Min	Avg.	Max	
CDU-I		BDL	BDL	BDL	
CDU-II		BDL	BDL	BDL	
DCU-I	=	BDL	BDL	BDL	
DCU-II		BDL	BDL	BDL	
СРР	ئ	BDL	BDL	BDL	
Reformer	Ö	BDL	BDL	BDL	
HO-1/2	For F.O.	BDL	BDL	BDL	
ISOMERISATION	Ĕ	BDL	BDL	BDL	
DHDT		BDL	BDL	BDL	
HGU	1	BDL	BDL	BDL	
SRU		BDL	BDL	BDL	
GTG		BDL	BDL	BDL	

AMBIENT AIR QUALITY AROUND BGR COMPLEX

(Average of monthly sample Schedule – VII) (1st October, 2022 to 31st March, 2023)

	Station	Continuous Monitoring Station	Near Tube Well No.14	Near LPG Bottling plant	Rural Health Centre	Bartala Rail Gate	Near TW No.7 in Township
1	SO ₂ (Std. 50/80 μg/m	³)					
	Min	0.40	9.80	10.40	8.20	8.70	8.30
	Average	5.58	13.22	14.01	13.54	13.94	12.97
	Max	20.80	17.30	20.80	20.00	19.60	16.60
	No. of observation	Continuous	52	52	52	52	52
2	NO ₂ (Std. 40/80 μg/m	1 ³)					
	Min	0.49	16.1	17.8	15.5	16.2	14.1
	Average	1.45	20.3	21.1	20.3	20.6	18.9
	Max	3.20	25.0	25.6	26.5	26.2	24.1
	No. of observation	Continuous	52	52	52	52	52
3	PM-10 (Std. 60/100 μ	g/m³)					
	Min	35.01	63.8	61.9	63.2	62.3	61.7
	Average	45.50	72.2	72.4	72.6	72.0	65.1
	Max	54.64	85.8	84.8	84.7	87.0	69.2
	No. of observation	Continuous	52	52	52	52	52
4	PM-2.5 (Std. 40/60 μς	g/m³)					
	Min	6.53	21.2	20.4	22.5	21.2	21.2
	Average	14.58	30.2	29.5	30.3	30.2	28.9
	Max	30.11	41.2	39.6	40.8	39.6	37.5
	No. of observation	Continuous	52	52	52	52	52
5	Ammonia (Std. 100/4	l00 μg/m³)					
	Min	0.76	11.6	11.4	10.9	10.0	8.70
	Average	1.76	15.5	14.8	14.9	14.6	14.8
	Max	2.51	19.1	19.9	19.9	18.7	20.3
	No. of observation	Continuous	52	52	52	52	52
6	Pb (Std. 0.5/1.0 μg/m	1 ³)				•	
	Min		BDL	BDL	BDL	BDL	BDL
	Average		BDL	BDL	BDL	BDL	BDL
	Мах		BDL	BDL	BDL	BDL	BDL
	No. of observation		52	52	52	52	52
7	Arsenic (As) (Std. 6	ng/m3)					
	Min		BDL	BDL	BDL	BDL	BDL
	Average		BDL	BDL	BDL	BDL	BDL
	Max		BDL	BDL	BDL	BDL	BDL
	No. of observation		52	52	52	52	52

		Statio	n	Contir Monit Stat	oring	Near Tu Well No.		Near Li Bottling p		Rural Health Centre	Bartala Gate	,	Near No.7 Town	7 in
8	Ni (S	Std. 20	ng/m3)	1	•		•					•		
	Min					BDL		BDL		BDL	BD	L	В	DL
	Avera	ige				BDL	1	BDL		BDL	BD	L	В	DL
	Max					BDL		BDL		BDL	BD	L	В	DL
	No. c	of obse	rvation			52		52		52	52			52
9	CO (Std. 2/4	4 mg/m	13									1	
	Min			0.	00	0.02		0.01		0.02	0.0	2	0.	.02
	Avera	ige		0.	39	0.09		0.09		0.05	0.0	8	0.	.04
	Max			0.	94	0.17		0.18		0.16	0.1	7	0.	.08
	No. c	of obse	rvation	Conti	nuous	52		52		52	52			52
10	Ozon	e (Std.	100/180	μg/m³ fo	or 8 hrs/	1 hr)								
	Min			30	0.3	12.8		10.0		12.0	12.	3	1	1.0
	Avera	ige		36	6.0	16.4		14.1		15.8	17.	1	1:	5.6
	Max			44	4.5	19.5		18.8		19.8	21.	5	19	9.2
	No. c	of obse	rvation	Conti	nuous	52		52		52	52			52
11	Benz	ene (St	td. 5 μς	g/m³)										
	Min			0.	06	BDL		BDL		BDL	BD	L	В	DL
	Average		0.	24	BDL		BDL		BDL	BD	L	В	DL	
	Max			0.	68	BDL		BDL		BDL	BD	L	В	DL
	No. c	of obse	rvation	Conti	nuous	52		52		52	52			52
12	Benz	o (a) P	yrene (Std. 1 ng	/m³)									
	Min					BDL		BDL		BDL	BD	L	В	DL
	Avera	ige				BDL		BDL		BDL	BD	L	В	DL
	Max					BDL		BDL		BDL	BD	L	В	DL
	No. c	of rvation				52		52		52	52			52
	ODSE	i vation						<u> </u>						
					<i>,</i>	Average (of SIX	Stations	S	Τ_				
	mete r	SO ₂	NO ₂	PM- 10	PM- 2.5	NH ₃	Pb	As	Ni	Benzo (a) Pyrene	со	C ₆ H ₆	6	O ₃
U	Unit		I	μg	/m³				ng/m	n ³	mg/m³	μ	g/m ³	3
S	AAQ std. 009	50/ 80	40/ 80	60/ 100	40/ 60	100/ 400	0.5/ 1.0	Max 6	Max 20	Max 1	2/4	Max 5	1	100/ 180
	/lin	0.40	0.49	35.0	6.53	0.76	BDL	BDL	BDL	BDL	0.00	0.25	1	10.0
Ave	erage	12.2	17.1	66.6	27.3	12.7	BDL	BDL	BDL	BDL	0.12	0.38	1	19.2
N	lax	20.8	26.5	87.0	41.2	20.3	BDL	BDL	BDL	BDL	0.94	0.80	4	14.5

APPENDIX-A2

Effluent Discharged (Figure in M³/Hr): (1st October, 2022 to 31st March, 2023)

Α	Industrial Effluent M³/Hr	168.58
В	Domestic Effluent from BGR Township M³/Hr	56.15
С	Total Effluent Treated (A + B) M³/Hr	224.73
D	Treated Effluent Reused M³/Hr	224.73
E	Effluent Discharged M³/Hr	0.00
F	M ³ of Effluent discharged for 1000 tons of Crude processed	0.00

1. Treated Effluent Quality

(1st October, 2022 to 31st March, 2023)

SI. No	Parameter	Std,2008	Min	Avg.	Max
1	p ^H value	6.0 - 8.5	6.9	7.3	8.4
2	Oil and Grease, mg/l	5.0	2.0	4.2	5.0
3	Bio-Chemical Oxygen Demand (3 Day at 27°C), mg/l	15.0	4.0	8.0	13.0
4	Chemical Oxygen Demand (COD), mg/l	125.0	29.0	55.3	120.0
5	Suspended solids, mg/l	20.0	8.0	14.9	20.0
6	Phenolic compounds (as C6H5OH), mg/l	0.35	0.07	0.24	0.34
7	Sulphide (as S), mg/l	0.50	0.17	0.33	0.49
8	CN mg/l	0.20	BDL	BDL	BDL
9	Ammonia as N, mg/l	15.0	3.92	4.43	5.04
10	TKN, mg/l	40.0	9.80	10.31	10.92
11	P, mg/l	3.0	0.40	0.53	0.66
12	Cr (Hexavalent), mg/l	0.10	-	BDL	-
13	Cr (Total), mg/l	2.0	-	BDL	-
14	Pb, mg/l	0.10	-	BDL	-
15	Hg, mg/l	0.01	-	BDL	-
16	Zn, mg/l	5.0	0.35	0.47	0.55
17	Ni, mg/l	1.0		BDL	
18	Cu, mg/l	1.0	0.35	0.41	0.45
19	V, mg/l	0.20	-	BDL	-
20	Benzene, mg/l	0.10	-	BDL	-
21	Benzo (a) pyrene, mg/l	0.20	-	BDL	-

2. Final Outlet (From the Complex) storm water channel Quality

(1st October, 2022 to 31st March, 2023)

SI. No.	Parameter	Std 2008	Min	Avg.	Max
1	p ^H value	6.0 - 8.5	7.35	7.41	7.50
2	Oil and Grease, mg/l	5.0	2.70	2.70	2.70
3	Bio-Chemical Oxygen Demand (3 Days at 27° C), mg/l	15.0	9.00	10.29	12.50
4	Chemical Oxygen Demand (COD), mg/l	125.0	35.00	39.75	45.00
5	Suspended Solids, mg/l	20.0	6.00	8.25	11.00
6	Phenolic compounds (as C ₆ H ₅ OH), mg/l	0.35	BDL	BDL	BDL
7	Sulphide (as S), mg/l	0.50	0.20	0.30	0.40
8	CN, mg/l	0.20	BDL	BDL	BDL
9	Ammonia as N , mg/l	15.0	3.23	3.58	3.92
10	TKN, mg/l	40.0	9.52	11.69	13.92
11	P, mg/l	3.0	0.30	0.58	0.74
12	Cr (Hexavalent), mg/l	0.10	-	BDL	-
13	Cr (Total), mg/l	2.0	-	BDL	-
14	Pb, mg/l	0.10	-	BDL	-
15	Hg, mg/l	0.01	-	BDL	-
16	Zn, mg/l	5.0	0.31	0.41	0.52
17	Ni, mg/l	1.0	BDL	BDL	BDL
18	Cu, mg/l	1.0	0.23	0.28	0.37
19	V, mg/l	0.20	-	BDL	-
20	Benzene, mg/l	0.10	-	BDL	-
21	Benzo (a) pyrene, mg/l	0.20	-	BDL	-

APPENDIX - A3

Tree Plantation (1st October, 2022 to 31st March, 2023)


The entire area inside BGR covered with greenery through massive plantation activities. Through massive plantation work and by giving protection to natural forest growth in side BGR premises, the entire area has become green. The entire plant area where processing plant facilities do not exist has a green cover. This helps in reduction of noise and air pollution level in one hand while on the other hand provides protection to ecological features of the area. The refinery has an excellent quality environment around its complex. Natural greenery can be seen all around the complex as well as in BGR Township in all seasons of the year.

Tree Census was done by Divisional Forest Office, Chirang in the year 2012-13. As per census, 84545 numbers of plants which include trees including shrubs, ocular estimated 33000 numbers bamboos in 1150 no. bamboo culms and also trees, planted by BGR during 2003 to 2012.

To comply IndMax BS-VI EC conditions, BGR has planted 29600 nos of saplings in the FY 2017-18, in FY 2018-19, 30,062 nos, in FY 2019-20 14340 nos, in FY 2020-21 25606 nos, and in FY 2021-22 BGR has planted 1,00,000 nos of saplings planted in and around the complex

During the FY 2022-23 BGR has planted 26710 nos. of tree saplings.

Tree Plantation 2017-18



<u>Birhangaon State Dispensary Plantation, 10,000 nos. Sapling Planted by Miyawaki Method in the</u>
month of August, 2017. Grouth as on Mary, 2023

Tree Plantation 2018-19



BGR TOWNSHIP PLANTATION, Planted Van mahotsav 2018, Growth as on Mar'2023



<u>Birhangaon State Dispensary Plantation, 5375 nos. Sapling Planted by Miyawaki Method in the month of September, 2019 Grouth as on Mar, 2023.</u>

Tree Plantation 2020-21



On WED'2020, 3740 nos. of sapling planted in BGR Township, Grouth as on April, 2023.






4810 nos of sapling Planted in the month of August'2020 at Hatipota Brahma Mandir, Grouth as on Mar,2023.

Tree Plantation 2021-22 (One Lacks sapling planted during FY 2021-22)



Part of Plantation at Amguri Forest Range, Koila Moila, In collaboration with DFO Chirang

Tree Plantation 2021-22(One Lacks sapling planted during FY 2021-22)




Planted on WED'2021, in BGR Township, Grouth as on April,2023

Tree Plantation 2021-22(One Lacks sapling planted during FY 2021-22)



Planted on Aug,2021, in the complex, North side of new project(IndMax & BS-VI), Grouth as on Mar,2023

Tree Plantation 2022-23



Planted on WED'2022, in BGR Township, Grouth as on Mar,2023

APPENDIX - A 4

Additional Information

(1st October, 2022 to 31st March, 2023)

Effluent reused during the period is **100**% of the total effluent treated which includes plant effluent as well as BGR Township sewer.

Under the Leak Detection and Repair programme (LDAR), BGR is conducting quarterly Fugitive Emission Survey. During the period from 1st October, 2022 to 31st March, 2023, all potential leaky points checked and few Leaky points detected and rectified. By following LDAR programme in true spirit, the company could not only avoid potential loss of 798.1092 KG/Day (approx.) of light Hydrocarbon to the atmosphere through fugitive sources but also able to keep healthy work environment in the plants.

To ensure work area quality and health of equipments, quarterly noise survey was conducted covering all the operating plants, control rooms and ambient surrounding the BGR. During 1st October, 2022 to 31st March, 2023, Noise Survey for two quarters of 2022-23(Q-3 & Q-4) has been completed and no major abnormality was reported.

As a measure of Hazardous Waste Management, A third party has been engaged for processing tank bottom sludge through mechanized treatment. Another third party is engaged for processing of the oily sludge & recovery of oil from the oily sludge stored in the concrete lagoon. Melting pit facility is available for recovering oil from oily sludge.

One old slurry thickener in ETP from Petrochemical section was converted to confined space bioremediation reactor to treat oily sludge with help from IOCL-R&D. The process of bio-remediation started from July 2017. From 1st October, 2022 to 31st March, 2023, 21.0 MT of oily sludge has been processed in the Bio-reactor.





Bio-remediation facility of BGR

Further two more Rain Water Harvesting (Ground Water Recharging) schemes in BS-VI project have been implemented during 2019-20 and Two more implemented in the FY 2020-21 in Admn. building and BGR Township temple complex.

APPENDIX -A5

Quarterly Fugitive emission survey Data (LDAR) (1st October, 2022 to 31st March, 2023)



Fugitive Emission _3rd Quarter_Oct - D



Fugitive emission survey Q-4 22-23.pdf

APPENDIX-A6 (a)



HW return FY 22-23.pdf



IOCL BGR HW Return for 2022-23 i

इंडियन ऑयल कॉर्पोरेशन लिमिटेड

बोंगाइगाँव रिफाइनरी

डाकघर : धालीगाँव - 783 385 जिला : चिरांग (असम)

Indian Oil Corporation Limited Bongaigaon Refinery

P.O.: Dhaligaon, Dist.: Chirang, Assam-783385

Phone : 03664-E-mail :

Website: www.iocl.com FAX: 03664-

इंडियनऑयल

रिफाइनरी प्रभाग

Refineries Division

BGR/ENV/HW-RETURN/22-23/01

Date: 26.06.23

To

The Member Secretary, Pollution Control Board, Assam Bamunimaidam Guwahati – 781021

Subject: Submission of Hazardous waste Annual Return in Form-4 along with revised Format A,B & C as per Hazardous and Other Waste (Management and Transboundary Movement) Rules' 2016

Ref: (i) Letter No. PCBA/T-357/23-24/(I-80)/753 dtd. 20th June'23 (ii) Letter No. RLO/BON/T-2591/Pt-1/21-22/80/61 dtd. 21st June'23

Dear Sir,

As per your mail instruction dtd. 20th June'23, we are submitting herewith the Revised copy of the Annual Return on Hazardous waste for IOCL BGR in Form-4 along with the filled in Format A, B and C as per Hazardous and Other Waste (Management and Transboundary Movement) Rules'2016 for the period from 1st April'22 to 31st March'23 for your kind perusal.

Along with this we are again attaching our earlier submitted Annual Return on Hazardous Waste submitted to your good office on 16-05-23.

Thanking You,

Yours faithfully

(Biman Gogoi) Chief Manager (HSE)

IOCL Bongaigaon Refinery

Ph- 03664 25 3302

Annexure -A6 (b)

Authorization from PCBA for Hazardous Waste (Management and Transboundary Movement) Rules 2016

No. WB/BONG/T-748/19-20/109



HW Auth. CertiFicate 22-27.pdf



Pollution Control Board:: Assam Bamunimaidam; Guwahati-21

(Department of Environment & Forests:: Government of Assam)
Phone: 0361-2652774 & 3150318; Fax: 0361-3150319

Website: www.pcbassam.org

No. WB/T-311/21-22/ 252

Dated Guwahati the, 18 September, 2022

FORM – 2 [See Rule 6(2)]

[Grant of Authorization under the Provision of the Hazardous and Other Wastes (Management & Transboundary Movement) Rules, 2016]

Number of Authorisation and date of issue : No. WB/T-311/21-22/ dtd. .09.2022

Reference of application (No. and date) : 634914

 M/s Indian Oil Corporation Limited (IOCL), Bongaigaon Refinery, NH 31C (New NH 27), Dhaligaon, Chirang is hereby granted an authorisation based on the signed inspection report for Generation, storage and transportation of Hazardous or Other wastes or both.

DETAILS OF AUTHORISATION

SI. No.	Category of Hazardous Waste as per the Schedules-I, II & III of these rules	Authorised mode of disposal or recycling or utilisation or co- processing, etc.	Quantity (ton/annum)	Mode of Management
1	Schedule-I, St.No. 4.1 : Oil sludge or emulsion	Generation, Storage & Transportation	7000 MT/Annum	Transportation to authorized actual user/Recyclers/ Disposa agencies/ reprocessing and recovery/Captive treatment,through Bio- remediation as per prescribed norms
2	Schedule-I, Sl.No. 4.2: Spent catalyst	Generation, Storage & Transportation	2500 MT/Annum	Transportation to authorized actual user/Recyclers in accordance with HOWM Rules, 2016
3	Schedule-I, St.No. 4.3; Slop Oil	Generation, Storage & Transportation	32000 MT/Annum	Captive Utilization as per prescribed norms.
4	Schedule-I, Sl.No. 5.1: Used or spent oil	Generation, Storage & Transportation	20 MT/Annum	Transportation to authorized actual user/Recyclers
5	Schedule-I, St.No. 33.1:Empty barrels/containers/liners contaminated with hazardous chemicals/wastes	Generation, Storage & Transportation	7000 numbers/Annum	Transportation to authorized actual user/Recyclers

- This authorisation shall be in force in force for the period of five years up to 31.03.2027 unless otherwise revoked or withdrawn within this period.
- 5. The authorisation is subject to the following general and specific conditions:

A. GENERAL CONDITIONS OF AUTHORISATION:

- The authorised person shall comply with the provisions of the Environment (Protection) Act, 1986, and the
 rules made there under.
- The authorisation or its renewal shall be produced for inspection at the request of an officer authorised by the State Pollution Control Board.
- The person authorised shall not rent, lend, sell, transfer or otherwise transport the hazardous and other wastes except what is permitted through this authorization.
- The agencies should ensure that the barrels are decontaminated before collection in the premises of the occupier / generator equipped with adequate effluent treatment plant.
- Any unauthorised change in personnel, equipment or working conditions as mentioned in the application by the person authorised shall constitute a breach of his authorization.
- 6. The person authorised shall implement Emergency Response Procedure (ERP) for which this authorisation is being granted considering all site specific possible scenarios such as spillages, leakages, fire etc. and their possible impacts and also carry out mock drill in this regard at regular interval of time
- 7. The person authorised shall implement Emergency Response Procedure (ERP) for which this authorisation is being granted considering all site specific possible scenarios such as spillages, leakages, fire etc. and their possible impacts and also carry out mock drill in this regard at regular interval of time



APPENDIX-A7

Detail of Waste water treatment and disposal system.



Quarterly Noise Survey Data

(1st October, 2022 to 31st March, 2023)

HSE (ENVIRONMENT) DEPARTMENT



Noise _ 3rd Quarter_Oct-Dec_20




Noise survey report Q-4 2022-23.pdf

Rain Water Harvesting Data

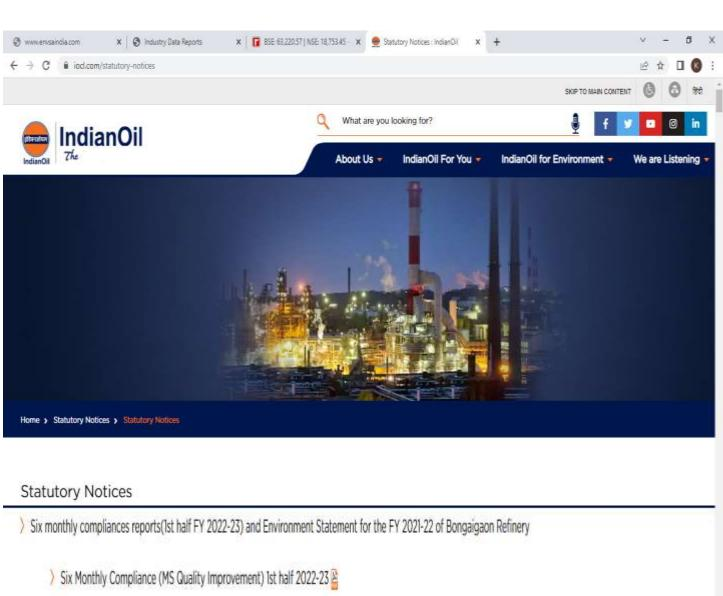
BGR: Rain Water Harvesting till March 2021

Sł.No.	RWH systems	Area in m ²	Recharging, m ³ /Yr	Total Recharging, m³/Yr	Status
1	Rainwater Harvesting at Mandir Complex Pond	7125	20748		
2	Manjeera Guest House	677	1848		In operation
3	Deoshri Guest House	581	1586	99239.14	
4	Rainwater Harvesting at Parivesh Udyan Pond	5775	16817		
5	Rainwater Harvesting at Eco-Park Pond	20000	58240		
6	Mandir Complex	B33	2274		
7	Manas Guest House	639	1744		In operation
8	BGR HS School, BGR Township	1361	3716	14597	
9	DPS Block-I	704	1922		
10	DPS Block-II	1810	4941		
11	BGR Canteen, CISF Office & Scooter Shed	3134	8555	8556	In operation
12	Champa Club (Officers Club)	1100	3003	10046	In operation
13	Refinery Club cum Community Centre	2580	7043	10040	
14	Employee Union Conference Hall Building	275	751	3003	In operation
15	CISF Quarter Guards Building	825	2252	3303	in operation
16	CISF Conference Hall & Barack	1050	2867		to annual an
17	BGR Community Centre	650	1775	4541	In operation
18	Foot Ball Stadium gallery				
19	Vollyball Stadium Gallery	988	2697	2597	In operation
20	Control Room - BS-VI	1372.5	3747	3747	Commissione
21	Substation – BS-VI	942	2572	2572	in June 2020
22	Admin. Block-B	1730	4723	4723	Commissione In Aug'2020
23	Temple Complex(NEW)	1015.1	2771	2771	Commissione in March 2021
	TOTAL	55,167	156593	156592	



Screen Shot of IOCL Website upload of report

Link: https://iocl.com/statutory-notices



Six monthly compliances reports (Ist half FY 2022-23) and Environment Statement for the FY 2021-22 of Bongaigaon Refinery

Six Monthly Compliance (MS Quality Improvement) Ist half 2022-23

Six Monthly Compliance (IndMaxBS-VI) Ist half 2022-23

Six Monthly Compliance (Refinery-II) Ist half 2022-23

Six Monthly Compliance (DHDT) Ist half 2022-23

Six Monthly Compliance (MS Maximasitation) Ist half 2022-23

Six Monthly Compliance (MS Maximasitation) Ist half 2022-23

Output

Environment Statement 2021-22

NABL certificate of QC Lab of Bongaigaon Refinery





National Accreditation Board for Testing and Calibration Laboratories

NABI

CERTIFICATE OF ACCREDITATION

INDIAN OIL CORPORATION LIMITED, QC LABORATORY, BONGAIGAON REFINERY

has been assessed and accredited in accordance with the standard

ISO/IEC 17025:2017

"General Requirements for the Competence of Testing & Calibration Laboratories"

for its facilities at

P.O. DHALIGAON, BONGAIGAON, CHIRANG, ASSAM, INDIA

in the field of

TESTING

Certificate Number:

TC-6027

Issue Date:

29/04/2022

Valid Until:

28/04/2024

This certificate remains valid for the Scope of Accreditation as specified in the annexure subject to continued satisfactory compliance to the above standard & the relevant requirements of NABL.

(To see the scope of accreditation of this laboratory, you may also visit NABL website www.nabl-india.org)

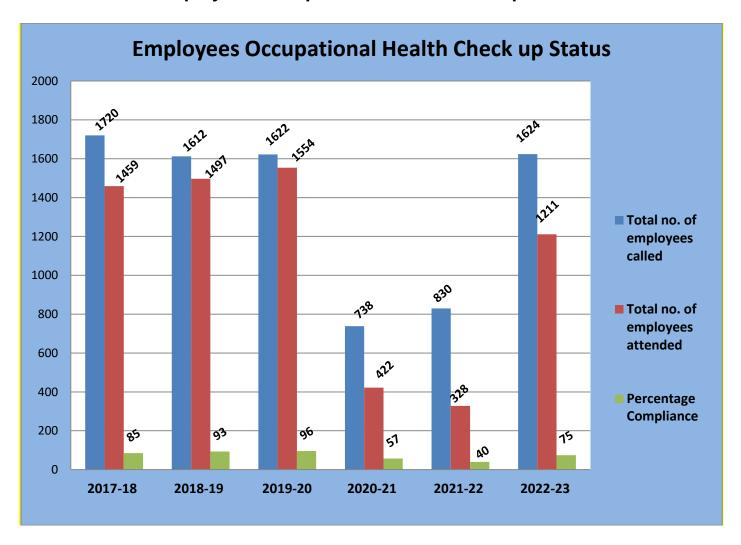
Name of Legal Identity: Indian Oil Corporation Limited

Signed for and on behalf of NABL

N. Venkateswaran Chief Executive Officer

Appendix-A12

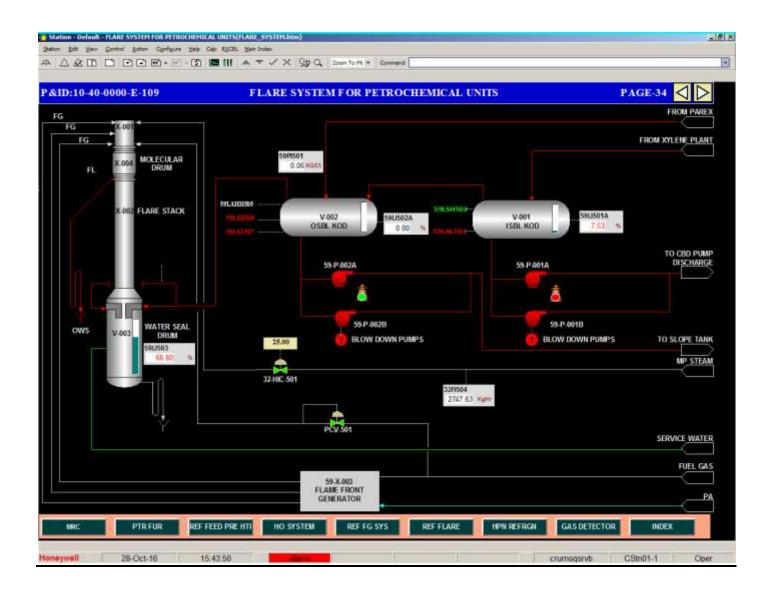
Employees Occupational Heath Check up Status



Note: Employees occupational health check up program affected during the year 2020-22, due to the COVID-2019 pandemic situation.

Appendix-A13

Flare system.



THANKS