

#### इंडियन ऑयल कॉर्पोरेशन लिमिटेड

बोंगाइगाँव रिफाइनरी

बाक्यर - धालीगीन - 783 385 दिला : चित्रोत (प्रशम)

Indian Oil Corporation Limited Bongaigaon Refinery

P.O. Dhalgaon, Dist. Chirang, Assam-753385

Phone : 03654-E-mail :

Website: www.lock.com FAX: 03664-



रिकाइनरी प्रमाग Refineries Division

REF: IOC/BGR/ENV/MS Max/MoEF&CC/2022-23/01

Date: 30/12/2022

To
The Regional Officer,
Ministry of Environment, Forest and Climate Change,
Integrated Regional Office, Guwahati,
4th Floor, House fed Building,
GS Road, Rukminigaon Guwahati-781022

Subject: Half yearly Report for the period of 1<sup>st</sup> April, 2022 to 30<sup>th</sup> September, 2022 for the "MS Maximization Project".

Dear Sir,

With reference to above, we are enclosing the Six Monthly Report for the period of 1<sup>st</sup> April, 2022 to 30<sup>th</sup> September, 2022 for your kind perusal.

The reports are being sent as per EIA Rules'2006 on the "Environmental Clearances" issued by MoEF&CC to Bongaigaon Refinery, (BGR) for "MS Maximisation Project".

Thanking you

1 1/1/91

Yours faithfully

(Biman Gogoi) CM (HSE) Ph: 9435122647

#### Copy to:

 Member Secretary, Pollution Control Board, Assam Bamunimaidam, Guwahati - 781 021

 Zonal Officer Central Pollution Control Board Eastern Zonal Office, 'TUM-SIR', Lower Motinagar, Near Fire Brigade H.Q., Shillong – 793014

Refinetes Division: Head Quarter: IndianOlf Bhavan, SCOPE Complex, Core-2, 7, Institutional Area, Lodhi Road, New Delhi - 110 003

# **Half yearly Report for MS Maximisation Project**

(1<sup>st</sup> April, 2022 to 30<sup>th</sup> September, 2022)



# Submitted by:

Indian Oil Corporation Limited Bongaigaon Refinery

PO: Dhaligaon. District: Chirang. Assam

### **Status of MS Maximisation Project**

(1<sup>st</sup> April, 2022 to 30<sup>th</sup> September, 2022)

Environmental Clearance for "Expansion of Pretreater & Reformer from 107,000 TPA to 160,000 TPA of Naphtha for Motor Spirit (MS) Maximisation Project" at Dhaligaon, Chirang, Assam by M/s Bongaigaon Refinery & Petrochemicals Ltd. vide MoEF's letter No.J.11011/375/2006-IA-II (I) dated 22/03/2007;

### Project was commissioned on 31.01.2009

#### **INDEX:**

SI. No	Conditions	Status
1.	General & specific conditions and Compliance status of MS Maximisation Project.	Annexure- A
2.	Six monthly Stack Monitoring/ Air Quality Data	Furnished in Appendix-A1
3.	Six monthly effluent discharged quantity, Quality	Furnished in Appendix-A2
4.	Tree Plantation Data	Furnished in Appendix-A3
5.	Additional Information	Furnished in Appendix-A4
6.	Fugitive Emission Data	Furnished in Appendix-A5
7.	Annual return of hazardous waste	Furnished in Appendix-A6(a)
8.	Authorization from PCBA under Hazardous and Other Waste, (Management and Transboundary Movement) Rules 2008	Furnished in Appendix-A6(b)
9.	Details of Waste water treatment and disposal system	Furnished in Appendix-A7
10.	Quarterly Noise Survey Report.	Furnished in Appendix-A8
11.	Status of Rainwater Harvesting	Furnished in Appendix-A9
12.	Screen Shot of IOCL Website upload of report	Furnished in Appendix-A10
13.	NABL certificate of QC Lab of Bongaigaon Refinery	Furnished in Appendix-A11
14.	Employees Occupational Heath Check up Status	Furnished in Appendix-A12
15.	Test report of underground water in the surrounding areas	Furnished in Appendix-A13
16	Flare system.	Furnished in Appendix-A14

# **Annexure-A**

Sr. No.	Specific Conditions	Compliance Status
(i)	The gaseous emissions (SO2, NOx, HC, VOC and	Complied.
	Benzene) from various process units shall conform to the standards prescribed by the concerned State Pollution Control Board. All the measures detailed in	The gaseous emission is within limits.
	the EMP and response to the Public Hearing shall be taken to control the point/stack and fugitive gaseous emissions from the proposed facilities, process plants and storage units etc. for ensuring that the ambient air quality around the Refinery due to the	Emission and ambient air (VOC) data attached as Appendix-A1.
	expansion is maintained at the predicted 24 hourly average maximum concentration.	HC Fugitive data in Appendix-A5.
400	There will be no increase in the pollution load for any parameter, except the waste water and solid waste	Complied.
(ii)	generation, due to the expansion project.	No increase in emission pollutant load.
<i>,</i> ,,,,	No additional stack is envisaged for the revamp of	Complied.
(iii)	Pretreater and Reformer.	No new stack in the project.
	The emission levels of the other pollutants shall	Complied.
(iv)	remain within the existing levels.	The emission levels of the other pollutants are within the existing levels.
	Low Sulphur internal fuel oil & fuel gas will be fired in	Complied.
(v)	process heaters and boilers.	Low sulphur fuel oil & low sulphur fuel gas is only burnt in the system.
	Quarterly monitoring of fugitive emissions will be	Complied.
(vi)	carried out by Fugitive Emission Detectors (GMI Leak Surveyor). Guidelines of CPCB will be followed for monitoring fugitive emissions.	Quarterly fugitive emissions Survey is being carried out regularly.
(VI)		The quarterly reports for the period of 1 <sup>st</sup> April, 2022 to 30 <sup>th</sup> September, 2022 are attached as Appendix-A5.
	For control of fugitive emissions, all unsaturated	Complied.
(vii)	hydrocarbons will be routed to the flare system. The flare system shall be designed for smokeless	There is no open vent.
(vii)	burning.	All process systems are routed to the Flare Gas Recovery System (FGRS) for recovery of gas before flaring.
	Flare Gas Recovery System will be installed for	Complied.
(viii)	reduction of Hydrocarbon loss and emissions of VOCs, NOx, SO <sub>2</sub> & CO <sub>2</sub> to the environment.	Flare Gas Recovery System (FGRS) was installed and commissioned on 2 <sup>nd</sup> August, 2009.

Sr. No.	Specific Conditions	Compliance Status
(ix)	Regular Ambient Air Quality Monitoring shall be carried out. The location and results of existing monitoring stations will be reviewed in consultation with the concerned State Pollution Control Board based on the occurrence of maximum ground level concentration and downwind direction of wind. Additional stations shall be set up, if required. It will be ensured that at least one monitoring station is set up in up-wind & in down-wind direction along with those in other directions.	Complied.  Regular Ambient Air Quality Monitoring is being carried out. The locations of ambient station are decided on the basis of the highest ground level concentration of pollutants based on dispersion modeling in consultation with PCBA.  Additional station is not envisaged.
(x)	Online data for air emission shall be transferred to the CPCB and SPCB regularly. The instruments used for ambient air quality monitoring shall be calibrated regularly. The monitoring protocol shall ensure continuous monitoring of all the parameters.	Complied.  On-line stack emission data is being transmitted continuously to CPCB and SPCB servers.  The analyzer instruments are calibrated regularly.
(xi)	The practice of acoustic plant design shall be adopted to limit noise exposure for personnel to an 8 hr time weighted average of 90 db (A).	Complied.  Quarterly Noise Survey is being carried out regularly.  Quarterly Reports for the period of 1 <sup>st</sup> April, 2022 to 30 <sup>th</sup> September, 2022 are attached as Appendix-A8.
(xii)	All the Pumps and other equipment's where there is a likelihood of HC leakages shall be provided with LEL indicators and hydrocarbon detectors. Provision for immediate isolation of equipments, in case of a leakage will also be made. The company shall adopt Leak Detection and Repair (LDAR) programme for quantification and control of fugitive emissions.	Complied.  Additional detectors have been installed after adequacy survey was carried out in addition to earlier installed detectors.  LDAR program (Fugitive emission) is being conducted quarterly.  The quarterly reports for the period 1 <sup>st</sup> April, 2022 to 30 <sup>th</sup> September, 2022 are attached as Appendix-A5.
(xiii)	The product loading gantry shall be connected to the product sphere in closed circuit through the vapor arm connected to the tanker. Data on fugitive emission shall be regularly monitored and records will be maintained.	Not Applicable in this project.  Quarterly monitoring of fugitive emissions is carried out.  The quarterly reports for the period 1 <sup>st</sup> April, 2022 to 30 <sup>th</sup> September, 2022 are attached as Appendix-A5.

Sr. No.	Specific Conditions		Compliance Status	
(xiv)	organic is sent to the flares. If any stream of the halogenated organic are present, then the respective streams may be incinerated. If there are no technically feasible or economically viable reduction/recovery options. Any stream containing		There is no halogenated organic component in the streams of this project.  All process systems are routed to the Flare Gas Recovery System (FGRS) for recovery of gas before flaring	
(xv)	All new standards/norms that are being proposed by the CPCB for Petrochemical Plants and Refineries shall be applicable for the proposed expansion unit. The company shall conform to the process vent standards for organic chemicals including non-VOCs and all possible VOCs i.e. TOCs standards and process vent standards for top priority chemicals. Regular monitoring will be carried out for VOC and HC and On-line monitors for VOC measurements may be installed.		Complied.  New Emission & Effluent Standards'2008 are being complied.  Emission and ambient air (VOC) data attached as Appendix-A1.  HC Fugitive emission data in Appendix-A5.	
(xvi)	No additional fresh water will be required for expansion project. The total requirement of 197 of fresh water will be met from the existing withdrawal permissions.	m3/hr	Ensured & complied.  No additional fresh water is being consumed in this project.	
(xvii)	Wastewater generation after the expansion p will be around 0.015 m³/hr, which will be treat the existing ETP. Part of the treated effluent sh recycled and remaining shall be disposed into Tunia Nullah through closed pipeline.	ted in all be	Complied. No treated effluent being discharged outside, 100% recycled. Detail of WWTP is attached as  Appendix-A7.	
(xviii)	Regular monitoring of relevant parameters for the underground water in the surrounding areas will be undertaken and the results will be submitted to the relevant States Pollution Control Board.	tested	blied.  bles from surrounding areas are being d twice in a year and report is attached as endix-A13.	
(xix)	Solid waste generated as Pretreater and Reformer Catalysts, Sulphur guard absorbent and Alumina Balls will be disposed off as per the authorisation from State Pollution Control Board.	Comp	olied. se Refer <b>Appendix-A6(a)</b> .	
(xx)	Oily sludge shall be sent to melting pit treatment for recovery of oil. The recovered oil shall be recycled into the refinery system. The residual sludge will be stored in HDPE lined pit for disposal after treatment. The sludge will be incinerated in the premises only.	As a measure of Haz. Waste Management, party is engaged for processing of the		

Sr. No.	Specific Conditions	Compliance Status
	Green belt shall be provided to mitigate the effects of fugitive emissions all around the plant	Greenbelt is already existed. More than 33% of plant area is having green cover.
	in a minimum of 33% of the plant area in consultation with DFO as per CPCB guidelines.	Tree Census has been carried out through DFO Chirang District in 2013 where 84545 nos. of grown up trees were enumerated.
		The company is planting more than 10000 nos. of tree every year as a part of its environment initiative.
		Post IndMax & BS-VI project, following plantation done to achieve required greenbelt.
xxi)		In the financial year 2017-18 BGR has planted 29600 nos of Sapling
		In the financial year 2018-19, BGR has planted 30062 nos. of trees in and around the complex. In financial year 2019-20 BGR has planted 14340 nos. of tree sapling. In the FY 2020-21 BGR has planted 25606 nos. of tree sapling. In the current FY 2021-22 BGR has planted 1,00,000 nos. of tree sapling. And in the current FY 2022-23 BGR has planted 26610 nos. of tree sapling till September.
(xxii)	The company shall strictly follow all the recommendations mentioned in the Charter on Corporate Responsibility for Environmental Protection (CREP).	The company followed all the recommendation mentioned in the charter on Corporate Responsibility for Environmental Protection (CREP) prior to coming of the Revised Standards applicable to refinery for Environment Protection.
	The Company shall harvest surface as well as	Complied.
,	rainwater from rooftops of the buildings proposed in the expansion project and storm water drains to recharge the ground water and use the same water for the various activities of the project to conserve fresh water.	Total 23 nos. of Rainwater Harvesting Projects have been implemented covering roof area of 22267 SQM and surface area of 32900 SQM, having potential rainwater harvesting volume of 15659.3 M <sup>3/Yr.</sup>
(xxiii)		The harvested rainwater for ground water recharge is through recharge pits and recharge trench based on technical details and guidelines from Central Ground Water Board, North Eastern Region, Guwahati.
	O a surration at the other Committee and the assessment	Details attached as Appendix-A9.
(xxiv)	Occupational Health Surveillance of the workers should be done on a regular basis and records	Complied.  Details attached as <b>Appendix-A12</b> .
(,	maintained as per the Factories Act.	Details attached as Appendix-A12.
(xxv)	The Company shall implement all the recommendations made in the EIA /EMP report and risk assessment report.	All recommendation has been complied.
(xxvi)	The company will undertake all relevant measures, as indicated during the Public Hearing for improving the Socio-economic conditions of the surrounding area.	Complied.  Taking care under CSR Program.

### **C. GENERAL CONDITIONS**

Sr. No.	General Conditions	Compliance status
(i)	The project authorities must strictly adhere to the stipulations made by the concerned State Pollution Control Board (SPCB) and the State Government.	Complied.
(ii)	No further expansion or modifications in the	Complied.
	plant shall be carried out without prior approval of the Ministry of Environment and Forests.	EC was granted by MoEF&CC to BGR for IndMax & BS-VI projects vide letter F. no.J11011/48/2016-IA-II (I), Dated 19 <sup>th</sup> Apr'2017.
		The project aims to enhance expansion of Crude processing from 2.35 to 2.7 MMTP, other associated projects, e.g. DHDT capacity from 1.2 to 1.8 MMTP, HGU from 25 KTPA to 30 KTPA, CRU-MSQ revamp and SDS(SRU) unit.
		All the units of the Project commissioned successfully.
(iii)	At no time, the emissions should go beyond the	Complied.
	prescribed standards. In the event of failure of any pollution control system adopted by the units, the respective unit should be immediately put out of operation and should not be restarted until the desired efficiency has been achieved.	Provision for emergency shutdown of unit is provided.
(iv)	Adequate number of influent and effluent quality	Complied.
	monitoring stations shall be set up in consultation with the SPCB. Regular monitoring shall be carried out for relevant parameters for	All the stipulations made in the NOC issued by PCBA have been complied.
	both surface and ground water.	Regular monitoring of all relevant parameters is being carried out and reports are being regularly submitted.
(v)	Industrial wastewater shall be properly collected	Complied.
	and treated so as to conform to the standards prescribed under GSR 422 (E) dated 19th May 1993 and 31st December, 1993 or as amended	Industrial waste water disposal system is designed to conform to this norm.
	from time to time. The treated wastewater shall be utilized for plantation purpose.	Detail of Waste water treatment and disposal system is attached as <b>Appendix-A7</b> .
		Treated Effluent water quality from refinery is attached as <b>Appendix-A2</b> .
		Treated effluent after Tertiary Treatment, reused 100% inside the complex as Cooling Water & Firewater make up, unit housekeeping and for horticulture.

Sr. No.	General Conditions	Compliance status
(vi)	The overall noise levels in and around the plant area shall be limited within the prescribed standards (85 dBA) by providing noise control measures including acoustic hoods, silencers, enclosures etc. on all sources of noise generation. The ambient noise levels should conform to the standards prescribed under EPA Rules, 1989 viz. 75 dBA (day time) and 70 dBA (night time).	Complied.  Taken care during implementation of the project.  Quarterly Noise Survey is being carried out regularly.  Quarterly Reports for the period of 1 <sup>st</sup> April, 2022 to 30 <sup>th</sup> September, 2022 are attached as Appendix-A8.
(vii)	The project authorities must strictly comply with the provisions made in Manufacture, Storage and Import of Hazardous Chemicals Rules 1989 as amended in 2008 for handling of hazardous chemicals etc. Necessary approvals from Chief Controller of Explosives must be obtained before commission of the expansion project. Requisite On-site and Off-site Disaster Management Plans will be prepared and implemented.	The rules and guidelines under Manufacture, Storage and Import of Hazardous Chemicals (MSIHC) Rules, 1989 is complied.  Emergency Response & Disaster Management Plan (ERDMP) is in place at BGR and mock drills (on-site & off-site) conducted quarterly on various emergency scenarios.
(viii)	Authorization from the State Pollution Control Board must be obtained for collections/ treatment/ storage/ disposal of hazardous wastes.	Complied.  Authorization under Hazardous and Other Waste (Management, and Transboundary Movement) Rules 2016 obtained from PCBA and valid up to 31 <sup>st</sup> March, 2027.  Copy attached as <b>Appendix-A6(b)</b> .
(ix)	The project authorities will provide adequate funds both recurring and non-recurring to implement the conditions stipulated by the Ministry of Environment and Forests as well as the State Government along with the implementation schedule for all the conditions stipulated herein. The funds so provided should not be diverted for any other purposes.	Complied.  Funds were made available for implementing all recommendations
(x)	The stipulated conditions will be monitored by the concerned Regional Office of this Ministry /Central Pollution Control Board/State Pollution Control Board. A six monthly compliance report and the monitored data should be submitted to them regularly. It will also be displayed on the Website of the Company.	Complied.  Refer: ANNEXURE-A10

Sr. No.	General Conditions	Compliance status
(xi)	The Project Proponent should inform the public that the project has been accorded environmental clearance by the Ministry and copies of the clearance letter are available with the State Pollution Control Board/ Committee and may also be seen at Website of the Ministry of Environment and Forests at http://www.envfor.nic.in. This should be advertised within seven days from the date of issue of the clearance letter at least in two local newspapers that are widely circulated in the region of which one shall be in the vernacular language of the locality concerned and a copy of the same should be forwarded to the concerned Regional office of this Ministry.	Complied.
(xii)	The date of Financial Closure and final approval of the project by the concerned authorities and the date of commencing the land development work as well as the commissioning of the project will be informed to the Ministry and its Regional Office.	<ul> <li>Complied.</li> <li>Project commissioned on: 31.01.2009</li> <li>Financial Closure: 29.07.2010</li> <li>No land development activity was there in this project</li> </ul>
(xiii)	Proper Housekeeping and adequate occupational health Programme shall be taken up. Regular Occupational Health Surveillance Programme for the relevant diseases shall be carried out and the records shall be maintained properly for at least 30-40 years. Sufficient preventive measures shall be adopted to avoid direct exposure to emission and other Hydrocarbons etc.	Complied.  BGR has implemented TPM across the refinery and proper housekeeping is an integral part of the system.  Regular health check-up is carried out for the employees and records are maintained.  Details attached as <a href="Appendix-A12">Appendix-A12</a> .  All necessary precautions/ preventive measures are taken to avoid direct exposure to emission and other Hydrocarbons etc.
(xiv)	A separate environment management cell with full fledge laboratory facilities to carry out various management and monitoring functions shall be set up under the control of a Senior Executive.	Complied.  BGR is having a separate environmental management cell and a full-fledged laboratory to carry-out environment management and monitoring functions.  BGR Environment Laboratory is accredited by NABL. (Copy attached as Appendix-A11)

# <u>APPENDIX -A1</u> STACK MONITORING DATA: (1<sup>st</sup> April, 2022 to 30<sup>th</sup> September, 2022) A. SO<sub>2</sub> Emission (mg/Nm<sup>3</sup>):

Stacks	Emission Ctd		Observed value			
	Emission Std.	Min	Avg.	Max		
CDU-I		5.00	96.6	425.3		
CDU-II		2.17	13.0	19.5		
DCU-I		0.75	21.0	85.9		
DCU-II		3.63	7.91	15.2		
СРР	1700	86.5	151.6	240.5		
Reformer	17 = 5	2.58	17.2	70.0		
HO-1		7.90	62.0	382.4		
HO-2	9. F	Shut Down				
Isomerisation	For F	0.52	23.2	102.6		
DHDT		0.03	30.8	712.7		
HGU		8.95	13.8	20.0		
SRU		160.0	174.7	197.4		
GTG		2.17	8.60	17.2		

# B. NO<sub>x</sub> Emission (mg/Nm<sup>3</sup>)

Stacks	<b>5</b>		Observed val	ue
	Emission Std.	Min	Avg.	Max
CDU-I		13.1	21.4	37.7
CDU-II		3.62	12.3	78.3
DCU-I		5.00	9.88	25.0
DCU-II		4.39	10.3	16.0
CPP	). = 450 3. = 350	14.3	21.6	34.0
Reformer		13.1	47.1	59.1
HO-1		74.2	99.5	151.3
HO-2	O.F. O. D.	Shut Down		
Isomerisation	For	11.2	35.7	51.7
DHDT		4.09	6.73	11.8
HGU	1	6.89	9.73	21.4
SRU	] [	No Analyser		
GTG		3.37	11.7	20.5

## C. PM Emission (mg/Nm<sup>3</sup>)

Stacks	Emission Std.		Observed value	ue
	Emission Std.	Min	Avg.	Max
CDU-I		0.51	6.64	20.7
CDU-II		1.87	9.49	28.1
DCU-I		0.19	3.52	7.04
DCU-II		1.58	14.9	40.4
CPP	0 0	5.81	10.3	14.9
Reformer	100	1.78	5.28	10.7
HO-1	0.0.	1.69	4.38	10.7
HO-2		Shut Down		
Isomerisation	For F.	1.02	5.34	9.30
DHDT		0.04	0.49	3.60
HGU		0.10	0.87	12.0
SRU		4.24	30.4	103
GTG		1.93	6.47	11.0

# STACK MONITORING DATA: (1st April, 2022 to 30th September, 2022)

## D. CO Emission (mg/Nm³)

Stacks	Emission		Observed value		
Stacks	Std.	Min	Avg.	Max	
CDU-I		0.47	8.4	15.2	
CDU-II		1.10	5.2	11.8	
DCU-I		3.48	8.6	18.7	
DCU-II	200	2.36	6.3	13.9	
СРР		9.98	14.3	24.3	
Reformer		3.19	7.8	10.5	
HO-1		5.60	12.5	16.4	
HO-2		Shut Down			
ISOMERISATION		0.29	9.3	21.5	
DHDT		0.01	7.4	57.9	
HGU		3.11	10.5	16.6	
SRU		0.53	9.9	15.5	
GTG		1.68	24.3	62.2	

# E. Ni + V Emission (mg/Nm³):

	Emission		Observed va	lue
Stacks	Std.	Min	Avg.	Max
CDU-I		BDL	BDL	BDL
CDU-II		BDL	BDL	BDL
DCU-I		BDL	BDL	BDL
DCU-II		BDL	BDL	BDL
СРР	S.	BDL	BDL	BDL
Reformer		BDL	BDL	BDL
HO-1/2	For F.O.	BDL	BDL	BDL
ISOMERISATION	<u> </u>	BDL	BDL	BDL
DHDT		BDL	BDL	BDL
HGU		BDL	BDL	BDL
SRU		BDL	BDL	BDL
GTG		BDL	BDL	BDL

### AMBIENT AIR QUALITY AROUND BGR COMPLEX

(Average of monthly sample Schedule – VII) (1<sup>st</sup> April, 2022 to 30<sup>th</sup> September, 2022)

	1	_	1				l .
	Station	Continuous Monitoring Station	Near Tube Well No.14	Near LPG Bottling plant	Rural Health Centre	Bartala Rail Gate	Near TW No.7 in Township
1	SO <sub>2</sub> (Std. 50/80 μg/m	n <sup>3</sup> )					
	Min	0.00	8.39	9.00	8.63	8.00	8.18
	Average	4.56	14.2	14.1	14.2	13.4	13.4
	Max	13.6	22.0	20.9	20.7	18.4	19.8
	No. of observation	Continuous	52	52	52	52	52
2	NO <sub>2</sub> (Std. 40/80 μg/m	1 <sup>3</sup> )					
	Min	0.06	10.8	15.4	15.7	14.4	15.4
	Average	0.86	21.0	21.9	22.8	21.3	21.3
	Max	6.01	27.2	28.1	30.9	26.7	27.9
	No. of observation	Continuous	52	52	52	52	52
3	PM-10 (Std. 60/100 μ	g/m³)					
	Min	20.0	62.5	61.7	63.1	62.7	62.1
	Average	37.1	71.3	70.1	72.5	72.2	71.6
	Max	50.7	81.2	80.4	85.2	84.3	82.7
	No. of observation	Continuous	52	52	52	52	52
4	PM-2.5 (Std. 40/60 μς	g/m³)			1	1	
	Min	10.0	22.1	20.8	21.7	21.7	22.7
	Average	13.6	32.5	31.6	33.0	32.8	31.8
	Max	16.2	45.8	43.5	43.3	46.7	42.5
	No. of observation	Continuous	52	52	52	52	52
5	Ammonia (Std. 100/4	100 μg/m³)	,				
	Min	0.00	11.2	9.90	9.05	11.6	22.7
	Average	2.52	16.6	15.1	15.2	16.9	31.8
	Max	5.58	23.3	22.0	21.2	24.6	42.5
	No. of observation	Continuous	52	52	52	52	52
6	Pb (Std. 0.5/1.0 μg/m	n <sup>3</sup> )			1	1	
	Min		BDL	BDL	BDL	BDL	BDL
	Average		BDL	BDL	BDL	BDL	BDL
	Max		BDL	BDL	BDL	BDL	BDL
	No. of observation		52	52	52	52	52
7	Arsenic (As) (Std. 6	ng/m3)			•	•	•
	Min		BDL	BDL	BDL	BDL	BDL
	Average		BDL	BDL	BDL	BDL	BDL
	Max		BDL	BDL	BDL	BDL	BDL
	No. of observation		52	52	52	52	52
	•	-		•	•	•	•

		Statio	n	Contin Monit Stat	oring	Near Tul Well No.		Near LF Bottling p		Rural Health Centre	Bartala   Gate	Kali	Near TW No.7 in Township
8	Ni (S	td. 20	ng/m3)		<b>,</b>		<b>,</b>		1			•	
	Min					BDL	•	BDL		BDL	BD	L	BDL
	Avera	ige				BDL	•	BDL		BDL	BD	L	BDL
	Max					BDL	•	BDL		BDL	BD	L	BDL
	No. c	f obse	rvation			52		52		52	52	!	52
9	CO (	Std. 2/4	4 mg/n	13									
	Min			0.	14	0.02		0.020	)	0.02	0.0	2	0.02
	Avera	ige		0.	27	0.03		0.036	;	0.04	0.0	3	0.04
	Max			0.	52	0.05		0.057	•	0.06	0.0	6	0.06
	No. c	f obse	rvation	Conti	nuous	52		52		52	52	1	52
10	Ozon	e (Std.	100/180	) μg/m³ fo	or 8 hrs/	1 hr)							
	Min			3′	1.7	12.8		2.8		13.7	12.	8	13.4
	Avera	ige		34	4.0	19.1		19.4		20.2	19.	7	18.2
	Max			38	3.1	31.7		27.6		30.8	30.	5	28.2
	No. c	f obse	rvation	Conti	nuous	52		52		52	52		52
11	Benz	ene (St	td. 5 μ	g/m³)									
	Min			0.	06	BDL	ı	BDL		BDL	BD	L	BDL
	Avera	ige		0.	24	BDL	ı	BDL		BDL	BD	L	BDL
	Max			0.	68	BDL	ı	BDL		BDL	BD	L	BDL
	No. c	f obse	rvation	Conti	nuous	52		52		52	52	ı	52
12	Benz	o (a) P	yrene (	Std. 1 ng	/m³)								
	Min					BDL	ı	BDL		BDL	BD	L	BDL
	Avera	ige				BDL		BDL		BDL	BD	L	BDL
	Max					BDL		BDL		BDL	BD	L	BDL
	No. c	f rvation				52		52		52	52		52
					Δ	verage (	of Six	Stations	6				
	mete r	SO <sub>2</sub>	NO <sub>2</sub>	PM- 10	PM- 2.5	NH <sub>3</sub>	Pb	As	Ni	Benzo (a) Pyrene	со	C <sub>6</sub> H <sub>6</sub>	O <sub>3</sub>
U	nit			µg	/m³				ng/m	1 <sup>3</sup>	mg/m³	μ	g/m³
S	AAQ td. 009	50/ 80	40/ 80	60/ 100	40/ 60	100/ 400	0.5/ 1.0	Max 6	Max 20	Max 1	2/4	Max 5	100/ 180
	1in	0.00	0.06	20.0	10.0	0.00	BDL	BDL	BDL	BDL	0.02	0.23	2.83
Ave	erage	12.3	18.2	65.8	29.2	13.6	BDL	BDL	BDL	BDL	0.08	0.36	21.8
N	lax	22.0	30.9	85.2	46.7	24.6	BDL	BDL	BDL	BDL	0.52	0.47	38.1

# **APPENDIX-A2**

# Effluent Discharged (Figure in M³/Hr): (1st April, 2022 to 30th September, 2022)

Α	Industrial Effluent M³/Hr	151.0
В	Domestic Effluent from BGR Township M³/Hr	42.3
С	Total Effluent Treated (A + B) M³/Hr	193.3
D	Treated Effluent Reused M³/Hr	193.3
Е	Effluent Discharged M³/Hr	0.00
F	M <sup>3</sup> of Effluent discharged for 1000 tons of Crude processed	0.00

## 1. Treated Effluent Quality

(1<sup>st</sup> April, 2022 to 30<sup>th</sup> September, 2022)

SI. No	Parameter	Std,2008	Min	Avg.	Max
1	p <sup>H</sup> value	6.0 - 8.5	6.50	7.1	8.00
2	Oil and Grease, mg/l	5.0	2.00	4.1	5.00
3	Bio-Chemical Oxygen Demand (3 Day at 27°C), mg/l	15.0	4.00	8.0	15.0
4	Chemical Oxygen Demand (COD), mg/l	125.0	20.0	49.3	115.0
5	Suspended solids, mg/l	20.0	12.0	15.7	20.0
6	Phenolic compounds (as C6H5OH), mg/l	0.35	0.02	0.29	0.35
7	Sulphide (as S), mg/l	0.50	0.29	0.36	0.49
8	CN mg/l	0.20	0.02	0.03	0.04
9	Ammonia as N, mg/l	15.0	3.64	4.08	5.04
10	TKN, mg/l	40.0	7.98	9.15	10.36
11	P, mg/l	3.0	0.52	0.64	0.75
12	Cr (Hexavalent), mg/l	0.10	-	BDL	-
13	Cr (Total), mg/l	2.0	-	BDL	-
14	Pb, mg/l	0.10	-	BDL	-
15	Hg, mg/l	0.01	-	BDL	-
16	Zn, mg/l	5.0	0.16	0.35	0.58
17	Ni, mg/l	1.0	-	BDL	-
18	Cu, mg/l	1.0	0.29	0.38	0.48
19	V, mg/l	0.20	-	BDL	-
20	Benzene, mg/l	0.10	-	BDL	-
21	Benzo (a) pyrene, mg/l	0.20	-	BDL	-

## 2. Final Outlet (From the Complex) storm water channel Quality

(1<sup>st</sup> April, 2022 to 30<sup>th</sup> September, 2022)

SI. No.	Parameter	Std 2008	Min	Avg.	Max
1	p <sup>H</sup> value	6.0 - 8.5	6.50	7.48	8.50
2	Oil and Grease, mg/l	5.0	2.60	4.16	4.80
3	Bio-Chemical Oxygen Demand (3 Days at 27° C), mg/l	15.0	4.00	10.5	15.00
4	Chemical Oxygen Demand (COD), mg/l	125.0	30.0	69.5	122.0
5	Suspended Solids, mg/l	20.0	12.0	17.0	20.0
6	Phenolic compounds (as C <sub>6</sub> H <sub>5</sub> OH), mg/l	0.35	0.28	0.33	0.35
7	Sulphide (as S), mg/l	0.50	0.32	0.44	0.50
8	CN, mg/l	0.20	BDL	BDL	BDL
9	Ammonia as N , mg/l	15.0	3.23	3.64	4.20
10	TKN, mg/l	40.0	10.6	12.2	14.8
11	P, mg/l	3.0	0.54	0.64	0.71
12	Cr (Hexavalent), mg/l	0.10	-	BDL	-
13	Cr (Total), mg/l	2.0	-	BDL	-
14	Pb, mg/l	0.10	-	BDL	-
15	Hg, mg/l	0.01	-	BDL	-
16	Zn, mg/l	5.0	0.48	0.52	0.56
17	Ni, mg/l	1.0	BDL	BDL	BDL
18	Cu, mg/l	1.0	0.34	0.41	0.52
19	V, mg/l	0.20	-	BDL	-
20	Benzene, mg/l	0.10	-	BDL	-
21	Benzo (a) pyrene, mg/l	0.20	-	BDL	-

### **APPENDIX - A3**

# Tree Plantation (1<sup>st</sup> April, 2022 to 30<sup>th</sup> September, 2022)


The entire area inside BGR covered with greenery through massive plantation activities. Through massive plantation work and by giving protection to natural forest growth in side BGR premises, the entire area has become green. The entire plant area where processing plant facilities do not exist has a green cover. This helps in reduction of noise and air pollution level in one hand while on the other hand provides protection to ecological features of the area. The refinery has an excellent quality environment around its complex. Natural greenery can be seen all around the complex as well as in BGR Township in all seasons of the year.

Tree Census was done by Divisional Forest Office, Chirang. As per census, 84545 numbers of plants which include trees including shrubs, ocular estimated 33000 numbers bamboos in 1150 no. bamboo culms and also trees planted by BGR during 2003 to 2012

To comply IndMax BS-VI EC conditions, BGR has planted 29600 nos of saplings in the FY 2017-18, in FY 2018-19, 30,062 nos, in FY 2019-20 14340 nos, in FY 2020-21 25606 nos. and in FY 2021-22 BGR has planted 1,00,000 nos of saplings planted in and around the complex


During the FY 2022-23 BGR has planted 25610 nos. of tree saplings till September.

#### **Tree Plantation 2017-18**



<u>Birhangaon State Dispensary Plantation, 10,000 nos. Sapling Planted by Miyawaki Method in the</u>
<u>month of August, 2017. Grouth as on May, 2022</u>

#### **Tree Plantation 2018-19**



BGR TOWNSHIP PLANTATION, Planted Van mahotsav 2018, Growth as on April'2022





<u>Birhangaon State Dispensary Plantation, 5375 nos. Sapling Planted by Miyawaki Method in the month of September, 2019 Grouth as on Nov, 2022.</u>

### **Tree Plantation 2020-21**



On WED'2020, 3740 nos. of sapling planted in BGR Township, Grouth as on Nov,2022.

**Tree Plantation 2020-21** 



4810 nos of sapling Planted in the month of August'2020 at Hatipota Brahma Mandir, Grouth as on Nov,2022.

Tree Plantation 2021-22 (One Lacks sapling planted during FY 2021-22)



Part of Plantation at Amguri Forest Range, Koila Moila, In collaboration with DFO Chirang

Tree Plantation 2021-22(One Lacks sapling planted during FY 2021-22)




Planted on WED'2021, in BGR Township, Grouth as on Nov,2022

**Tree Plantation 2021-22(One Lacks sapling planted during FY 2021-22)** 



Planted on Aug,2021, in the complex, North side of new project(IndMax & BS-VI), Grouth as on Nov,2022





Planted on WED'2022, in BGR Township, Grouth as on Nov,2022

### APPENDIX - A 4

#### **Additional Information**

(1<sup>st</sup> October, 2021 to 31<sup>st</sup> March, 2022)

Effluent reused during the period is **100%** of the total effluent treated which includes plant effluent as well as BGR Township sewer.

Under the Leak Detection and Repair programme (LDAR), BGR is conducting quarterly Fugitive Emission Survey. During the period from 1<sup>st</sup> April, 2022 to 30<sup>th</sup> September, 2022, all potential leaky points checked and few Leaky points detected and rectified. By following LDAR programme in true spirit, the company could not only avoid potential loss of 0.05316 MT/D (approx.) of light Hydrocarbon to the atmosphere through fugitive sources but also able to keep healthy work environment in the plants.

To ensure work area quality and health of equipments, quarterly noise survey was conducted covering all the operating plants, control rooms and ambient surrounding the BGR. During 1<sup>st</sup> April, 2022 to 30<sup>th</sup> September, 2022, Noise Survey for two quarters of 2022-23(Q-1 & Q-2) has been completed and no abnormality was reported.

As a measure of Hazardous Waste Management, A third party has been engaged for processing tank bottom sludge through mechanized treatment. Another third party is engaged for processing of the oily sludge & recovery of oil from the oily sludge stored in the concrete lagoon. Melting pit facility is available for recovering oil from oily sludge.

One old slurry thickener in ETP from Petrochemical section was converted to confined space bioremediation reactor to treat oily sludge with help from IOCL-R&D. The process of bio-remediation started from July 2017. From 1<sup>st</sup> April, 2022 to 30<sup>th</sup> September, 2022, 30.5 MT of oily sludge has been processed in the Bio-reactor.



**Bio-remediation facility of BGR** 

Further two more Rain Water Harvesting (Ground Water Recharging) schemes in BS-VI project have been implemented during 2019-20 and Two more implemented in the FY 2020-21 in Admn. building and BGR Township temple complex.

# **APPENDIX –A5**

# Quarterly Fugitive emission Data (LDAR) (1st April, 2022 to 30th September, 2022)



Fugitive Emission 2nd qtr 2022-23\_R.pdf

# APPENDIX-A6 (a)



Haz waste Return Form-4(2021-22).pdf

# Annexure -A6 (b)

# Authorization from PCBA for Hazardous Waste (Management and Transboundary Movement) Rules 2016

No. WB/BONG/T-748/19-20/109



HW Auth. CertiFicate 22-27.pdf

# **APPENDIX-A7**

Detail of Waste water treatment and disposal system.



# Quarterly Noise Survey Data (1st April, 2022 to 30th September, 2022)

**HSE (ENVIRONMENT) DEPARTMENT** 



Noise Survey Report Q-1 of 2022-23.pdf



Noise Survey report Q-2 of 2022-23.pdf

# **Rain Water Harvesting Data**

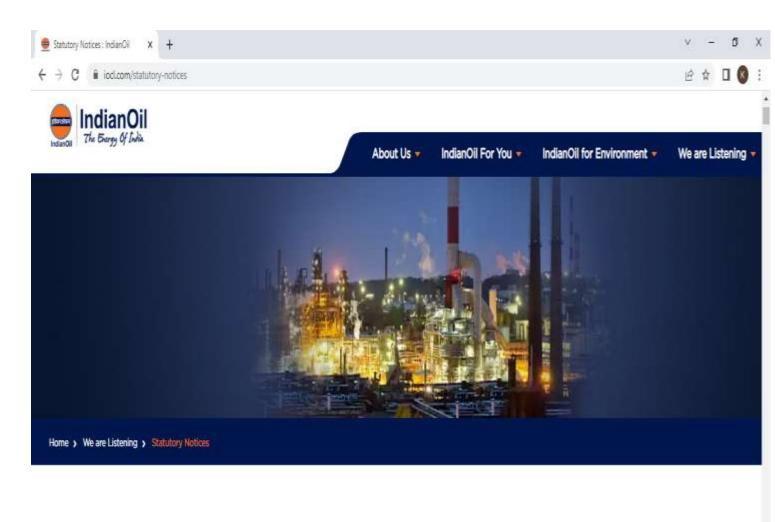
#### BGR: Rain Water Harvesting till March 2021

Sł.No.	RWH systems	Area in m <sup>2</sup>	Recharging, m <sup>5</sup> /Yr	Total Recharging, m³/Yr	Status
1	Rainwater Harvesting at Mandir Complex Pond	7125	20748		
2	Manjeera Guest House	677	1848		
3	Deoshri Guest House	581	1586	99239.14	In operation
4	Rainwater Harvesting at Parivesh Udyan Pond	5775	16817		
5	Rainwater Harvesting at Eco-Park Pond	20000	58240		
6	Mandir Complex	833	2274		
7	Manas Guest House	639	1744		
8	BGR HS School, BGR Township	1361	3716	14597	In operation
9	DPS Block-I	704	1922		
10	DPS Block-II	1810	4941		State of the last
11	BGR Canteen, CISF Office & Scooter Shed	3134	8555	8556	In operation
12	Champa Club (Officers Club)	1100	3003	10046	In operation
13	Refinery Club cum Community Centre	2580	7043	10040	iii operacon
14	Employee Union Conference Hall Building	275	751	3003	In operation
15	CISF Quarter Guards Building	825	2252	3,00	nt spatial sit
16	CISF Conference Hall & Barack	1050	2867	4541	In operation
17	BGR Community Centre	650	1775	4041	in operation
18	Foot Ball Stadium gallery		****	0.00	
19	Vollyball Stadium Gallery	988	2697	2597	In operation
20	Control Room - BS-VI	1372.5	3747	3747	Commissione
21	Substation - BS-VI	942	2572	2572	in June'2020
22	Admin. Block-B	1730	4723	4723	Commissioner in Aug'2020
23	Temple Complex(NEW)	1015.1	2771	2771	Commissione in March 2021
	TOTAL	55,167	156593	156592	



### Screen Shot of IOCL Website upload of report

Link: <a href="https://iocl.com/statutory-notices">https://iocl.com/statutory-notices</a>



# Statutory Notices

> Six monthly compliances reports(2nd half FY 2021-22) of Bongaigaon Refinery
 > Six Monthly Compliance (IndMax&BS-VI) 2nd half, 2021-22 
 > Six Monthly Compliance (MS Maximasitation) 2nd half, 2021-22 
 > Six Monthly Compliance (MS Quality Improvement) 2nd half, 2021-22 
 > Six Monthly Compliance (Refinery-II) 2nd half, 2021-22

₽ Nype here to search

NABL certificate of QC Lab of Bongaigaon Refinery





National Accreditation Board for Testing and Calibration Laboratories

NABL

#### CERTIFICATE OF ACCREDITATION

### INDIAN OIL CORPORATION LIMITED, QC LABORATORY, BONGAIGAON REFINERY

has been assessed and accredited in accordance with the standard

ISO/IEC 17025:2017

"General Requirements for the Competence of Testing & Calibration Laboratories"

for its facilities at

P.O. DHALIGAON, BONGAIGAON, CHIRANG, ASSAM, INDIA

in the field of

TESTING

Certificate Number:

TC-6027

Issue Date:

29/04/2022

Valid Until:

28/04/2024

This certificate remains valid for the Scope of Accreditation as specified in the annexure subject to continued satisfactory compliance to the above standard & the relevant requirements of NABL.

(To see the scope of accreditation of this laboratory, you may also visit NABL website www.nabl-india.org)

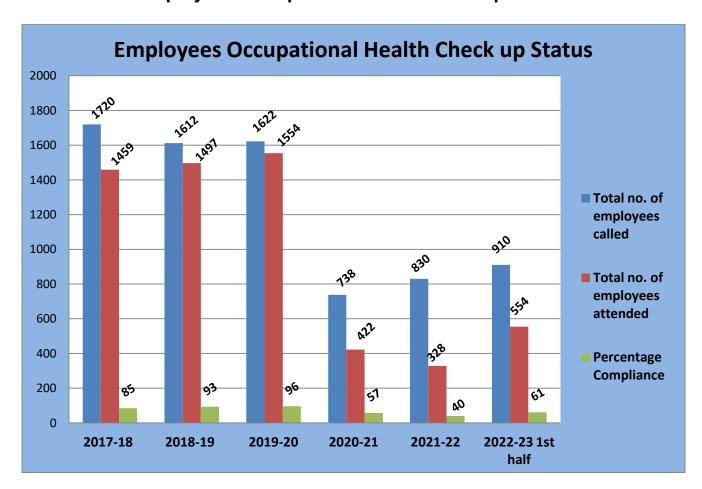
Name of Legal Identity: Indian Oil Corporation Limited

Signed for and on behalf of NABL

N. Venkateswaran Chief Executive Officer

# **Appendix-A12**

## **Employees Occupational Heath Check up Status**



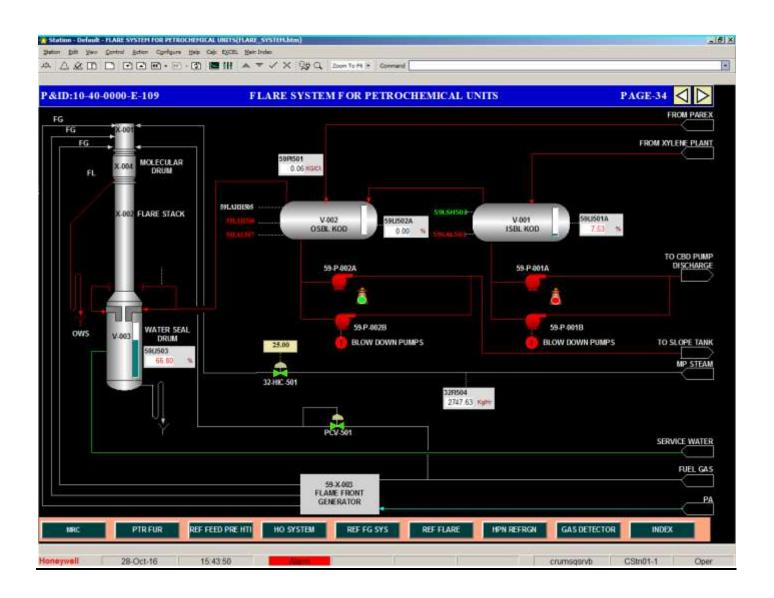
Note: Employees occupational health check up program affected in the year 2020-22, due to the COVID-2019 pandemic situation.

# Appendix-A13 Ground Water Report of surrounding Area

Samples collected on: 18th and 20th September 2021	rial Distance/Source	Barsan Namalpur, Shirargand Caon Sali (Well) (Tubewell)	Agreeable Agreeable	Agreeable Agreeable Ag	7.0 7.0	0.6 0.36 0	38 50	86 168	6.3	3.02 0.01	5.6 7.1	9.03	SDL SDL	BDL BDL	MOL DICE	BUIL BUIL	BLI BDL	0 0	0
atory 85 Samples collected on	Sample particulars, Aerial Distance/Source	Disaligaon L. P. School (Tuhewell) (Tand Pump)	Agreeable Agreeable	-	-7.0 6.5	0.3 0.56	3.8	82 110	4.1 3.6	0.02 0.02	5.1 6.1	-	-	+		1		BDL BDL	5 0
P. O. Phaligaon -783385	S	Chitkagaon., Haripara (Well)	Amecabic	Agreeable	7.0	0.31	09	128	3.6	0.02	4.7	90'0	BDL	BDI.	BDF	BDL	BDL	BDL	0
P. O. D		Bageswari Templ= (Well)	Acresemble	Aorocable	7.5	6.39	86	142	4.7	0.02	5.6	6,03	BDL	BDI.	BDC	BDL	BDL	BDL.	0
	2	Till I				ILL	Lou	mod	me/L	me/l.	.Usm	neT	ne/L	mg/L	mg/L	mg/L.	mg/l,	myl	cfu
	Drinking Water 1S 10500:2012	Permissible Limit		Agreeance	Agreade	6.0 -6.2 8 mean	200 May as CaCO3	COO, Will's as Care.	250 max	Theory (	Angu Ang	0.3 msx	0.01 max	0,05 max	0.003 max	от 60.0	5 max.	0,01 max	0
TEST REPORT	Date: 05.10.2021 Drinkly	Requirement		Faste	Odour	hd	Lurbidity	Total Hardacas	all like	Chloride	Fluoride	Suphate	Amendia	Conner	Cadmium	Chromium	Zinc	Lead	Fecal Coliform

# **Appendix-A14**

Flare system.



#### **THANKS**