

इंडियन ऑयल कॉर्पोरेशन लिमिटेड बोंगाइगाँव रिफाइनरी कांकपर : पालीगींच - 783 365 जिला : विशंग (अलम) Indian Oil Corporation Umited Bongalgaon Refinery PO. Ebalgaon Dirt. Chirang Asiam-783385 Phone 103664-E-mail Website: www.iocl.com FAX: 03664-

Date: 30/12/22



रिफाइनरी प्रभाग **Refineries Division**

REF: IOC/BGR/ENV/MSQ/MoEF&CC/2022-23/01

To

The Regional Officer, Ministry of Environment, Forest and Climate Change, Integrated Regional Office, Guwahati, 4th Floor, House fed Building, GS Road, Rukminigaon Guwahati-781022

Subject: Half yearly Report for the period of 1st April, 2022 to 30th September, 2022 for MS Quality Improvement Project

Dear Sir,

With reference to above, we are enclosing the Six Monthly Report for the period 1st April, 2022 to 30th September, 2022 for your kind perusal. The reports are being sent as per EIA Rules, 2006 on the "Environmental Clearances" issued by MoEF&CC to Bongaigeon Refinery, (BCR) for "MS Quality Improvement Project".

Thanking you,

Yours faithfully, 20

(Biman Gogoi) CM (HSE) Ph: 9435122647

Copy to:

- Member Secretary, Pollution Control Board, Assam 1. Bamunimaidam. Guwahati - 781 021
- 2 Zonal Officer, Central Pollution Control Board Eastern Zonal Office, 'TUM-SIR', Lower Motinagar, Near Fire Brigade H.Q., Shillong - 793014

राजेक्टर्ड ऑफिन : जी-२, अली डावर जंग भागे, बान्द्रा (पूर्व) मुम्बई - 400 351 रिभवहनरी डिभिजन : हेंड क्वार्टर : इंडियन जीयल भवन, स्वटेंप कंपलेक्स, कोर - 2, 7, इंस्टिटक्ट्र्यूसल, इंरिया, लोपी रोड, नई दिल्ली - 110,003

Regal: Office : G-9, Al Yavar Jung Marg, Sandra (East) Mumbal-400.051 Refineles Division : Head Quarter: IndianOil Bravan, SCOPE Complex, Core-2, 7, Institutional Area, Ladhi Road, New Delhi - 110.003

Half yearly Report for MS Quality Improvement Project

(1st April, 2022 to 30th September, 2022)



Submitted by:

Indian Oil Corporation Limited Bongaigaon Refinery P.O: Dhaligaon District: Chirang. Assam

Compliance Status w.r.t. Env. Clearance of MS Quality Improvement Project

Six Monthly Status Report for the period (1st April, 2022 to 30th September, 2022)

Environmental Clearance for "MS Quality Improvement Project (Light Naphtha Isomerisation using existing Xylene Isomerisation unit)" at Dhaligaon, Chirang, Assam by M/s Bongaigaon Refinery & Petrochemicals Ltd. vide MoEF letter No. J.11011/1171/2007-IA-II (I) dated 5/02/2008.

Project was commissioned in September, 2011

INDEX:

SI. No	Conditions	Status	
1.	General conditions and Compliance status of MS Quality improvement Project.	Annexure- A	
2.	Six monthly Stack Monitoring/ Air Quality Data	Furnished in Appendix-A1	
3.	Six monthly effluent discharged Quality	Furnished in Appendix-A2	
4.	Tree Plantation Data	Furnished in Appendix-A3	
5.	Additional Information	Furnished in Appendix-A4	
6.	Fugitive Emission Data	Furnished in Appendix-A5	
7.	Annual return of hazardous waste	Furnished in Appendix-A6(a)	
8.	Authorization from PCBA under Hazardous and Other Waste (Management and Transboundary Movement) Rules 2016	Furnished in Appendix-A6(b)	
9.	Details of Waste water treatment and disposal system	Furnished in Appendix-A7	
10.	Quarterly Noise Survey Report.	Furnished in Appendix-A8	
11.	Status of Rainwater Harvesting	Furnished in Appendix-A9	
12.	Screen Shot of IOCL Website upload of report	Furnished in Appendix-A10	
13.	NABL certificate of QC Lab of Bongaigaon Refinery	Furnished in Appendix-A11	
14.	Employees Occupational Heath Check up Status	Furnished in Appendix-A12	
15.	Flare system.	Furnished in Appendix-A13	

2.0	
<u>Annexure- A</u>	

SI No	Specific Conditions	Compliance Status	
	The company shall comply with new	Complied.	
i	standards/norms that are being proposed by the CPCB for petrochemical plants and refineries.	Basic Design Engineering Package / Process Package have been prepared in line with the revised standards / norms for Oil Refinery and implemented in the project.	
ii	The company shall comply with all the stipulations of environmental clearance issued vide File No. – 11011/375/2006-IA.II (I) dated 22 nd March, 2007.	BGR had advertised "Public Notice" in three local news papers that are widely circulated in the region namely "The Assam Tribune" English daily, "Asomiya Pratidin" an Assamese daily & "Sanseyari Bodosa" a Bodo daily on 26 th February, 2008.	
	The process emissions (SO2, NOx, HC, VOCs	Complied.	
	and Benzene) from various units shall conform to the standards prescribed by the Assam State Pollution Control Board from time to time. At no time, the emission levels shall go beyond the stipulated standards. In the event of failure of	Detailed Engineering for the project was carried out considering the revised standards / norms for Oil Refinery and conditions /guidelines issued by SPCB.	
iii	pollution control system(s) adopted by the unit, the unit shall be immediately put out of operation	Environment Monitoring and control facilities are installed to achieve the stipulated standards.	
	and shall not be restarted until the desired efficiency has been achieved.	Emission and ambient air (VOC) data attached as <u>Appendix-A1</u> .	
		HC Fugitive data in <u>Appendix-A5</u> .	
	The improvement project shall be through the	Complied.	
iv	etrofitting of existing Xylene fractionation, comerisation and Parex units and within the xisting land.	The improvement project is only through the retrofitting of existing Xylene Fractionation, Isomerisation and Parex units and within the existing land.	
v	Quarterly monitoring of fugitive emissions shall be carried out as per the guidelines of CPCB by fugitive emission detectors (GMI Leak Surveyor) and reports shall be submitted to the Ministry's regional office at Shillong.	Complied. Quarterly monitoring of fugitive emissions is carried out. Quarterly reports for the period of 1 st April, 2022 to 30 th September, 2022 are attached as <u>Appendix-A5</u> .	
	For control of fugitive emission all unsaturated	Complied.	
vi	hydro carbon will be routed to the flare system and the flare system shall be designed for smoke less burning.	Taken care during implementation of the project.	
	The company shall strictly follow all the	Complied.	
vii	recommendation mentioned in the charter on corporate responsibility for environmental protection (CREP)	The company followed all the recommendation mentioned in the charter on Corporate Responsibility for Environmental Protection (CREP) prior to coming of the Revised Standards applicable to refinery for Environment Protection.	
viii	Occupational health surveillance of worker shall be done on a regular basis and records maintained as per the Factory Act.	Complied. Occupational health surveillance of the workers are done on a regular basis and records maintained as per the Factories Act. The reports for the period of 1 st April, 2022 to 30 th September, 2022 attached as <u>Appendix-A12</u> .	

SI. No.	Specific Conditions	Compliance Status
	Greenbelt shall be developed to mitigate the effect of fugitive emission all around the plant in a minimum 30% plant area in consultation with DFO as per CPCB guidelines.	Greenbelt is already existed. More than 30% of plant area is having green cover. Tree Census has been carried out through DFO Chirang District in 2013 where 84545 Nos. of grown up trees were enumerated.
		Post IndMax & BS-VI project, following plantation done to achieve required greenbelt.
		In the financial year 2017-18 BGR has planted 29600 nos of Sapling
ix		In the financial year 2018-19, BGR has planted 30062 nos. of trees in and around the complex.
		In financial year 2019-20 BGR has planted 14340 nos. of tree sapling.
		In FY 2020-21 BGR has planted 25606 nos. of tree sapling.
		In the FY 2021-22 BGR has planted 1,00,000 nos. of tree sapling. In the FY 2022-23 BGR has planted 26610 nos. of tree sapling till now.
	The Company shall make the suitable arrangement for disposal of catalyst waste and	Complied.
X	alumina balls. The report of waste disposal shall be submitted to Ministry's Regional Office at Shillong.	Please refer Appendix-A6(a).
xi	The Company shall take necessary measures to prevent fire hazards, containing oil spill and soil remediation as needed. At place of ground flaring, the overhead flaring stack with knockout drums shall be installed to minimize gaseous emissions during flaring.	Complied. Necessary measures are in place to prevent fire hazards, containment of oil spill.
xii	To prevent fire and explosion at Oil and Gas facility, potential ignition sources should be kept to a minimum and adequate separation distance between potential ignition sources and flammable material shall be in place.	Complied. All necessary precautions are in place as per OISD Guidelines.

B. General Conditions:

S. No.	General Conditions	Compliance status
i	The project authorities must strictly adhere to the stipulations made by the concerned State Pollution Control Board (SPCB) and the State Government and any other statuary body.	Complied. Taken care during implementation of the project.
ii	No further expansion or modification in the project shall be carried without prior approval of the Ministry of Environment and Forests. In case of deviations or alternations in the project proposal from those submitted	Complied. EC was granted by MoEF&CC to BGR for IndMax & BS- VI projects vide letter F. no.J11011/48/2016-IA-II (I) , Dated 19th Apr'2017.
	to the Ministry for clearance, a fresh reference shall be made to the Ministry.	The project aims to enhance expansion of Crude processing from 2.35 to 2.7 MMTP, other associated projects, e.g. DHDT capacity from 1.2 to 1.8 MMTP, HGU from 25 KTPA to 30 KTPA, CRU-MSQ revamp and SDS(SRU) unit. All the units of the Project commissioned successfully.

SL. No.	General Conditions	Compliance status
iii	At no time, the emissions should go beyond the prescribed standards. In the event of failure of any pollution control system, the respective well site should be immediately put out of operation and should not be restarted until the desired efficiency has been achieved. Provision of adequate height of stack attached to DG sets & flare is to be done.	Complied. Taken care during implementation of the project. Emission data for the period of 1 st April, 2022 to 30 th September, 2022 are attached as <u>Appendix - A1</u> . No DG set was installed for the project.
iv	Wastewater shall be properly collected and treated so as to conform to the standards prescribed under EP Act & Rules and mentioned in the Consents provided by the relevant SPCB.	Complied. Waste water treatment and disposal system is designed to conform to this norm. No Treated Effluent water is discharged outside. 100% reused within the complex. Detail of Waste water treatment and disposal system is attached as <u>Appendix-A7</u> . Treated Effluent water quality from refinery is attached as <u>Appendix-A2</u> .
V	The overall noise levels in and around the premises shall be limited within the prescribed standards (75 dBA) by providing noise control measures including acoustic hoods, silencers, enclosures etc. on all sources of noise generation. The ambient noise levels should conform to the standards prescribed under EPA Rules, 1989 viz. 75 dBA (day time) and 70 dBA (night time).	Complied. Taken care during implementation of the project. Quarterly Noise Survey is being carried out regularly. Quarterly Reports for the period of 1 st April, 2022 to 30 th September, 2022 are attached as <u>Appendix-A8</u> .
vi	The project authorities must strictly comply with the provisions made in Manufacture, Storage and Import of Hazardous Chemicals Rules 1989 as amended in 2008 for handling of hazardous chemicals etc. Necessary approvals from Chief Controller of Explosives must be obtained before commission of the expansion project, if required. Requisite On-site and Off-site Disaster Management Plans will be prepared and implemented.	Complied. The rules and guidelines under Manufacture, Storage and Import of Hazardous Chemicals (MSIHC) Rules, 1989 is complied. Emergency Response & Disaster Management Plan (ERDMP) is in place at BGR and mock drills (on-site & off-site) conducted quarterly on various emergency scenarios.
vii	Disposal of hazardous wastes shall be as per the Hazardous Wastes (Management and Handling) Rules, 2008. Authorization from the State Pollution Control Board must be obtained for collections / treatment/storage/ disposal of hazardous wastes.	Complied. Authorization under Hazardous and Other Waste (Management, and Transboundary Movement) Rules 2016 obtained from PCBA and valid up to 31 st March, 2027. Copy attached as <u>Appendix-A6(b)</u> .
viii	The project authorities will provide adequate funds as non-recurring and recurring expenditure to implement the conditions stipulated by the Ministry of Environment and Forests as well as the State Government along with the implementation schedule for all the conditions stipulated herein. The funds so provided should not be diverted for any other purposes.	Complied. Sufficient fund is being made available at the time of implementation and operational phase of the project.

Sr. No.	General Conditions	Compliance status
ix	The company shall develop rain water	Complied.
	harvesting structures to harvest the runoff water for recharge of ground water.	Four more roof top RWH scheme have been commissioned during FY 2020-21. Total 23 nos.(19+4) nos. of Rainwater Harvesting Projects has been implemented covering roof area of 22267.1 SQM and surface area of 32900 SQM, having potential rainwater harvesting volume of 153822 M ³ .
		The harvested rainwater for ground water recharge is through recharge pits and recharge trench based on technical details and guidelines from Central Ground Water Board, North Eastern Region, Guwahati.
		Details attached as Appendix-A9.
x	The stipulated conditions will be monitored by the concerned Regional Office of this Ministry /Central Pollution Control Board/State Pollution Control Board. A six monthly compliance report and the monitored data should be submitted to them regularly. It will also be displayed on the Website of the Company.	Complied.
xi	The Project Proponent should inform the	Complied.
	public that the project has been accorded environmental clearance by the Ministry and copies of the clearance letter are available with the State Pollution Control Board/ Committee and may also be seen at Website of the Ministry of Environment & Forests at http://www.envfor.nic.in. This should be advertised within seven days from the date of issue of the clearance letter at least in two local newspapers that are widely circulated in the region of which one shall be in the vernacular language of the locality concerned and a copy of the same should be forwarded to the concerned Regional office of this Ministry.	BGR had advertised "Public Notice" in three local news papers that are widely circulated in the region namely "The Assam Tribune" English daily, "Asomiya Pratidin" an Assamese daily & "Sanseyari Bodosa" a Bodo daily on 26 th February, 2008. The information is already submitted to statutory agencies.
xii	A separate environment management cell	Complied.
	with full fledged laboratory facilities to carry out various management and monitoring functions shall be set up under the control of a Senior Executive.	BGR is having a separate environmental management cell of HSE department and fully fledged laboratory to carry-out environment management and monitoring functions. A well-equipped Laboratory exists in the complex. The
		Laboratory of BGR is accredited by NABL. <u>Appendix-A11</u>)
xiii	The project authorities shall inform the Regional Office as well as the Ministry, the date of financial closure and final approval of the project by the concerned authorities and the date of start of the project	Complied. Last capitalization date was 08/01/2015.

APPENDIX –A1 STACK MONITORING DATA: (1st April, 2022 to 30th September, 2022) A. SO_2 Emission (mg/Nm³):

0	F	Observed value		
Stacks	Emission Std.	Min	Avg.	Max
CDU-I		5.00	96.6	425.3
CDU-II		2.17	13.0	19.5
DCU-I		0.75	21.0	85.9
DCU-II		3.63	7.91	15.2
CPP	20	86.5	151.6	240.5
Reformer	∼ "	2.58	17.2	70.0
HO-1		7.90	62.0	382.4
HO-2	<u>, с п</u>	Shut Down		
Isomerisation	For F	0.52	23.2	102.6
DHDT		0.03	30.8	712.7
HGU		8.95	13.8	20.0
SRU		160.0	174.7	197.4
GTG		2.17	8.60	17.2

B. NO_x Emission (mg/Nm³)

Stacks		Observed value		
	Emission Std.	Min	Min Avg. Ma	Max
CDU-I		13.1	21.4	37.7
CDU-II		3.62	12.3	78.3
DCU-I		5.00	9.88	25.0
DCU-II		4.39	10.3	16.0
СРР	350	14.3	21.6	34.0
Reformer		13.1	47.1	59.1
HO-1		74.2	99.5	151.3
HO-2		Shut Down		
Isomerisation	For	11.2	35.7	51.7
DHDT		4.09	6.73	11.8
HGU		6.89	9.73	21.4
SRU		No Analyser		•
GTG		3.37	11.7	20.5

C. PM Emission (mg/Nm³)

Stacks	Emission Std.	Observed value		
	Emission Std. Mir		Avg.	Max
CDU-I		0.51	6.64	20.7
CDU-II		1.87	9.49	28.1
DCU-I		0.19	3.52	7.04
DCU-II		1.58	14.9	40.4
CPP	° -	5.81	10.3	14.9
Reformer	- <u>-</u>	1.78	5.28	10.7
HO-1	"	1.69	4.38	10.7
HO-2	2 Shut Down			
Isomerisation	For	1.02	5.34	9.30
DHDT		0.04	0.49	3.60
HGU		0.10	0.87	12.0
SRU		4.24	30.4	103
GTG		1.93	6.47	11.0

STACK MONITORING DATA: (1st April, 2022 to 30th September, 2022)

D. CO Emission (mg/Nm³)

Stacks	Emission		Observed value		
Stacks	Std.	Min	Avg.	Max	
CDU-I		0.47	8.4	15.2	
CDU-II		1.10	5.2	11.8	
DCU-I		3.48	8.6	18.7	
DCU-II		2.36	6.3	13.9	
СРР		9.98	14.3	24.3	
Reformer	= 200	3.19	7.8	10.5	
HO-1		5.60	12.5	16.4	
HO-2	For F		Shut Down		
ISOMERISATION		0.29	9.3	21.5	
DHDT		0.01	7.4	57.9	
HGU		3.11	10.5	16.6	
SRU		0.53	9.9	15.5	
GTG		1.68	24.3	62.2	

E. Ni + V Emission (mg/Nm³):

	Emission Std.	Observed value		
Stacks		Min	Avg.	Max
CDU-I		BDL	BDL	BDL
CDU-II		BDL	BDL	BDL
DCU-I		BDL	BDL	BDL
DCU-II		BDL	BDL	BDL
СРР		BDL	BDL	BDL
Reformer		BDL	BDL	BDL
HO-1/2	For F.O.	BDL	BDL	BDL
ISOMERISATION	ш	BDL	BDL	BDL
DHDT		BDL	BDL	BDL
HGU		BDL	BDL	BDL
SRU		BDL	BDL	BDL
GTG		BDL	BDL	BDL

AMBIENT AIR QUALITY AROUND BGR COMPLEX

(Average of monthly sample Schedule – VII) (1st April, 2022 to 30th September, 2022)

	Station	Continuous Monitoring Station	Near Tube Well No.14	Near LPG Bottling plant	Rural Health Centre	Bartala Rail Gate	Near TW No.7 in Township			
1	SO ₂ (Std. 50/80 μg/m ³)									
	Min	0.00	8.39	9.00	8.63	8.00	8.18			
	Average	4.56	14.2	14.1	14.2	13.4	13.4			
	Max	13.6	22.0	20.9	20.7	18.4	19.8			
	No. of observation	Continuous	52	52	52	52	52			
2	NO ₂ (Std. 40/80 µg/m	1 ³)								
	Min	0.06	10.8	15.4	15.7	14.4	15.4			
	Average	0.86	21.0	21.9	22.8	21.3	21.3			
	Max	6.01	27.2	28.1	30.9	26.7	27.9			
	No. of observation	Continuous	52	52	52	52	52			
3	PM-10 (Std. 60/100 μ	g/m³)	ıI			1	1			
	Min	20.0	62.5	61.7	63.1	62.7	62.1			
	Average	37.1	71.3	70.1	72.5	72.2	71.6			
	Max	50.7	81.2	80.4	85.2	84.3	82.7			
	No. of observation	Continuous	52	52	52	52	52			
4	PM-2.5 (Std. 40/60 μg/m ³)									
	Min	10.0	22.1	20.8	21.7	21.7	22.7			
	Average	13.6	32.5	31.6	33.0	32.8	31.8			
	Max	16.2	45.8	43.5	43.3	46.7	42.5			
	No. of observation	Continuous	52	52	52	52	52			
5	Ammonia (Std. 100/4	400 μg/m³)	11							
	Min	0.00	11.2	9.90	9.05	11.6	22.7			
	Average	2.52	16.6	15.1	15.2	16.9	31.8			
	Max	5.58	23.3	22.0	21.2	24.6	42.5			
	No. of observation	Continuous	52	52	52	52	52			
6	Pb (Std. 0.5/1.0 μg/m	1 ³)	11							
	Min		BDL	BDL	BDL	BDL	BDL			
	Average		BDL	BDL	BDL	BDL	BDL			
	Max		BDL	BDL	BDL	BDL	BDL			
	No. of observation		52	52	52	52	52			
7	Arsenic (As) (Std. 6	ng/m3)	ı		1					
	Min		BDL	BDL	BDL	BDL	BDL			
	Average		BDL	BDL	BDL	BDL	BDL			
	Max		BDL	BDL	BDL	BDL	BDL			
	No. of observation		52	52	52	52	52			

		Statio	n	Contir Monit Stat	oring	Near Tu Well No.		Near LF Bottling p	-	Rural Health Centre	Bartala Gate	Rall	Near TW No.7 in ownship
8	Ni (S	5td. 20	ng/m3)									
	Min					BDL		BDL		BDL	BD	L	BDL
	Avera	ige				BDL		BDL		BDL	BD	L	BDL
	Max					BDL		BDL		BDL	BD	L	BDL
	No. c	of obse	rvation			52		52		52	52		52
9	CO (Std. 2/4	4 mg/n	n3									
	Min			0.	14	0.02		0.020		0.02	0.02	2	0.02
	Avera	ige		0.	27	0.03		0.036		0.04	0.0	3	0.04
	Max			0.	52	0.05		0.057		0.06	0.0	6	0.06
	No. c	of obse	rvation	Conti	nuous	52		52		52	52		52
10				0 µg/m³ fo	or 8 hrs/	1 hr)							
	Min			3	1.7	12.8		2.8		13.7	12.8	В	13.4
	Avera	ige		34	4.0	19.1		19.4		20.2	19.	7	18.2
	Max	•		38	3.1	31.7		27.6		30.8	30.	5	28.2
	No. c	of obse	rvation	Conti	nuous	52		52		52	52		52
11	Benz	ene (St	td. 5μ	g/m³)									•
	Min			0.	06	BDL		BDL		BDL	BD	L	BDL
	Avera	ige		0.	24	BDL		BDL		BDL	BD	L	BDL
	Мах	U		0.	68	BDL		BDL		BDL	BD	L	BDL
		of obse	rvation	Conti	nuous	52		52		52	52		52
12	Benz	o (a) P	yrene (Std. 1 ng	/m³)								
	Min					BDL		BDL		BDL	BD	L	BDL
	Avera	ige				BDL		BDL		BDL	BD	L	BDL
	Max					BDL		BDL		BDL	BD	L	BDL
	No. c obse	of rvation				52		52		52	52		52
					А	verage	of Six	Stations	5				
	imete r	SO ₂	NO ₂	РМ- 10	PM- 2.5	NH ₃	Pb	As	Ni	Benzo (a) Pyrene	со	C ₆ H ₆	O ₃
U	Init		I	µg	/m ³				ng/m	1 ³	mg/m ³	μ	g/m ³
S	AAQ Std. 009	50/ 80	40/ 80	60/ 100	40/ 60	100/ 400	0.5/ 1.0	Max 6	Max 20	Max 1	2/4	Max 5	100/ 180
	<i>l</i> lin	0.00	0.06	20.0	10.0	0.00	BDL	BDL	BDL	BDL	0.02	0.23	2.83
Ave	erage	12.3	18.2	65.8	29.2	13.6	BDL	BDL	BDL	BDL	0.08	0.36	21.8
N	lax	22.0	30.9	85.2	46.7	24.6	BDL	BDL	BDL	BDL	0.52	0.47	38.1

APPENDIX-A2

Effluent Discharged (Figure in M³/Hr): (1st April, 2022 to 30th September, 2022)

Α	Industrial Effluent M ³ /Hr	151.0
в	Domestic Effluent from BGR Township M ³ /Hr	42.3
С	Total Effluent Treated (A + B) M ³ /Hr	193.3
D	Treated Effluent Reused M ³ /Hr	193.3
Ε	Effluent Discharged M ³ /Hr	0.00
F	M ³ of Effluent discharged for 1000 tons of Crude processed	0.00

1. Treated Effluent Quality

(1st April, 2022 to 30th September, 2022)

SI. No	Parameter	Std,2008	Min	Avg.	Мах
1	p ^H value	6.0 - 8.5	6.50	7.1	8.00
2	Oil and Grease, mg/l	5.0	2.00	4.1	5.00
3	Bio-Chemical Oxygen Demand (3 Day at 27°C), mg/l	15.0	4.00	8.0	15.0
4	Chemical Oxygen Demand (COD), mg/l	125.0	20.0	49.3	115.0
5	Suspended solids, mg/l	20.0	12.0	15.7	20.0
6	Phenolic compounds (as C6H5OH), mg/l	0.35	0.02	0.29	0.35
7	Sulphide (as S), mg/l	0.50	0.29	0.36	0.49
8	CN mg/l	0.20	0.02	0.03	0.04
9	Ammonia as N, mg/l	15.0	3.64	4.08	5.04
10	TKN, mg/l	40.0	7.98	9.15	10.36
11	P, mg/l	3.0	0.52	0.64	0.75
12	Cr (Hexavalent), mg/l	0.10	-	BDL	-
13	Cr (Total), mg/l	2.0	-	BDL	-
14	Pb, mg/l	0.10	-	BDL	-
15	Hg, mg/l	0.01	-	BDL	-
16	Zn, mg/l	5.0	0.16	0.35	0.58
17	Ni, mg/l	1.0	-	BDL	-
18	Cu, mg/l	1.0	0.29	0.38	0.48
19	V, mg/l	0.20	-	BDL	-
20	Benzene, mg/l	0.10	-	BDL	-
21	Benzo (a) pyrene, mg/l	0.20	-	BDL	-

2. Final Outlet (From the Complex) storm water channel Quality

SI. No.	Parameter	Std 2008	Min	Avg.	Max
1	p ^H value	6.0 - 8.5	6.50	7.48	8.50
2	Oil and Grease, mg/l	5.0	2.60	4.16	4.80
3	Bio-Chemical Oxygen Demand (3 Days at 27° C), mg/l	15.0	4.00	10.5	15.00
4	Chemical Oxygen Demand (COD), mg/l	125.0	30.0	69.5	122.0
5	Suspended Solids, mg/l	20.0	12.0	17.0	20.0
6	Phenolic compounds (as C_6H_5OH), mg/l	0.35	0.28	0.33	0.35
7	Sulphide (as S), mg/l	0.50	0.32	0.44	0.50
8	CN, mg/l	0.20	BDL	BDL	BDL
9	Ammonia as N , mg/l	15.0	3.23	3.64	4.20
10	TKN, mg/l	40.0	10.6	12.2	14.8
11	P, mg/l	3.0	0.54	0.64	0.71
12	Cr (Hexavalent), mg/l	0.10	-	BDL	-
13	Cr (Total), mg/l	2.0	-	BDL	-
14	Pb, mg/l	0.10	-	BDL	-
15	Hg, mg/l	0.01	-	BDL	-
16	Zn, mg/l	5.0	0.48	0.52	0.56
17	Ni, mg/l	1.0	BDL	BDL	BDL
18	Cu, mg/l	1.0	0.34	0.41	0.52
19	V, mg/l	0.20	-	BDL	-
20	Benzene, mg/l	0.10	-	BDL	-
21	Benzo (a) pyrene, mg/l	0.20	-	BDL	-

(1st April, 2022 to 30th September, 2022)

APPENDIX - A3

Tree Plantation (1st April, 2022 to 30th September, 2022)


The entire area inside BGR covered with greenery through massive plantation activities. Through massive plantation work and by giving protection to natural forest growth in side BGR premises, the entire area has become green. The entire plant area where processing plant facilities do not exist has a green cover. This helps in reduction of noise and air pollution level in one hand while on the other hand provides protection to ecological features of the area. The refinery has an excellent quality environment around its complex. Natural greenery can be seen all around the complex as well as in BGR Township in all seasons of the year.

Tree Census was done by Divisional Forest Office, Chirang. As per census, 84545 numbers of plants which include trees including shrubs, ocular estimated 33000 numbers bamboos in 1150 no. bamboo culms and also trees planted by BGR during 2003 to 2012

To comply IndMax BS-VI EC conditions, BGR has planted 29600 nos of saplings in the FY 2017-18, in FY 2018-19, 30,062 nos, in FY 2019-20 14340 nos, in FY 2020-21 25606 nos. and in FY 2021-22 BGR has planted 1,00,000 nos of saplings planted in and around the complex

During the FY 2022-23 BGR has planted 25610 nos. of tree saplings till September.

Tree Plantation 2017-18



Birhangaon State Dispensary Plantation, 10,000 nos. Sapling Planted by Miyawaki Method in the month of August,2017. Grouth as on May,2022 Tree Plantation 2018-19



BGR TOWNSHIP PLANTATION, Planted Van mahotsav 2018, Growth as on April'2022

Tree Plantation 2019-20



Birhangaon State Dispensary Plantation, 5375 nos. Sapling Planted by Miyawaki Method in the month of September, 2019 Grouth as on Nov, 2022.



On WED'2020, 3740 nos. of sapling planted in BGR Township, Grouth as on Nov, 2022.

Tree Plantation 2020-21



4810 nos of sapling Planted in the month of August'2020 at Hatipota Brahma Mandir, Grouth as on <u>Nov,2022.</u> Tree Plantation 2021-22 (One Lacks sapling planted during FY 2021-22)



Part of Plantation at Amguri Forest Range, Koila Moila, In collaboration with DFO Chirang



Tree Plantation 2021-22(One Lacks sapling planted during FY 2021-22)

Planted on WED'2021, in BGR Township, Grouth as on Nov,2022

Tree Plantation 2021-22(One Lacks sapling planted during FY 2021-22)



Planted on Aug,2021, in the complex, North side of new project(IndMax & BS-VI), Grouth as on Nov,2022

Tree Plantation 2022-23



Planted on WED'2022, in BGR Township, Grouth as on Nov,2022

APPENDIX – A 4

Additional Information

(1st October, 2021 to 31st March, 2022)

Effluent reused during the period is **100%** of the total effluent treated which includes plant effluent as well as BGR Township sewer.

Under the Leak Detection and Repair programme (LDAR), BGR is conducting quarterly Fugitive Emission Survey. During the period from 1st April, 2022 to 30th September, 2022, all potential leaky points checked and few Leaky points detected and rectified. By following LDAR programme in true spirit, the company could not only avoid potential loss of 0.05316 MT/D (approx.) of light Hydrocarbon to the atmosphere through fugitive sources but also able to keep healthy work environment in the plants.

To ensure work area quality and health of equipments, quarterly noise survey was conducted covering all the operating plants, control rooms and ambient surrounding the BGR. During 1st April, 2022 to 30th September, 2022, Noise Survey for two quarters of 2022-23(Q-1 & Q-2) has been completed and no abnormality was reported.

As a measure of Hazardous Waste Management, A third party has been engaged for processing tank bottom sludge through mechanized treatment. Another third party is engaged for processing of the oily sludge & recovery of oil from the oily sludge stored in the concrete lagoon. Melting pit facility is available for recovering oil from oily sludge.

One old slurry thickener in ETP from Petrochemical section was converted to confined space bioremediation reactor to treat oily sludge with help from IOCL-R&D. The process of bio-remediation started from July 2017. From 1st April, 2022 to 30th September, 2022, 30.5 MT of oily sludge has been processed in the Bio-reactor.



Bio-remediation facility of BGR

Further two more Rain Water Harvesting (Ground Water Recharging) schemes in BS-VI project have been implemented during 2019-20 and Two more implemented in the FY 2020-21 in Admn. building and BGR Township temple complex.

APPENDIX – A5

Quarterly Fugitive emission Data (LDAR) (1st April, 2022 to 30th September, 2022)



Note: Q-1 Survey could not be done due to some technical problem

APPENDIX-A6 (a)



Haz waste Return Form-4(2021-22).pdf Annexure –A6 (b)

Authorization from PCBA for Hazardous Waste (Management and Transboundary Movement) Rules 2016

No. WB/BONG/T-748/19-20/109



10.0

APPENDIX-A7

Detail of Waste water treatment and disposal system.



ANNEXURE-A8

Quarterly Noise Survey Data (1st April, 2022 to 30th September, 2022)

HSE (ENVIRONMENT) DEPARTMENT



Noise Survey Report Q-1 of 2022-23.pdf



Noise Survey report Q-2 of 2022-23.pdf

ANNEXURE-A9 Rain Water Harvesting Data

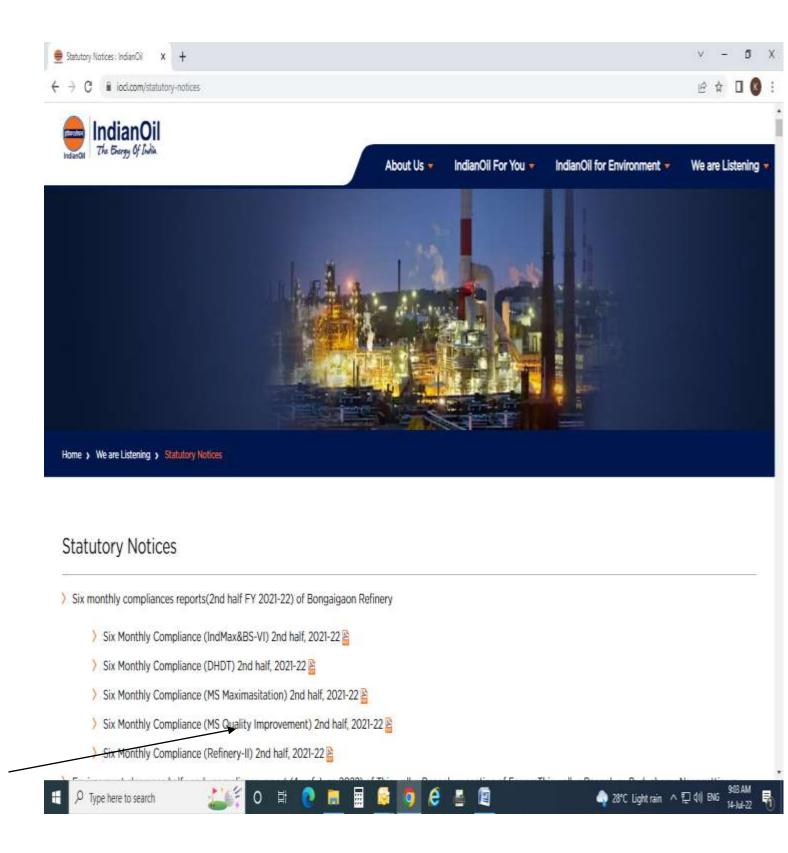
BGR: Rain Water Harvesting till March 2021

SI.No.	RWH systems	Area in m ²	Recharging, m ³ /Yr	Total Recharging, m ³ /Yr	Status	
1	Rainwater Harvesting at Mandir Complex Pond	7125	20748			
2	Manjeera Guest House	677	1848	1.0		
3	Deoshri Guest House	581	1585	99239.14	In operation	
4	Rainwater Harvesting at Parivesh Udyan Pond	5775	16817			
5	Rainwater Harvesting at Eco-Park Pond	20000	58240	C. C. J.	100 M	
6	Mandir Complex	833	2274			
7	Manas Guest House	639	1744		In operation	
8	BGR HS School, BGR Township	1361	3716	14597		
9	DPS Block-I	704	1922			
10	DPS Block-II	1810	4941		Sec. 1	
11	BGR Canteen, CISF Office & Scooter Shed	3134	8555	8556	In operation	
12	Champa Club (Officers Club)	1100	3003	10046	In operation	
13	Refinery Club cum Community Centre	2580	7043			
14	Employee Union Conference Hall Building	275	751	3003	In operation	
15	CISF Quarter Guards Building	825	2252		the spectrum and	
16	CISF Conference Hall & Barack	1050	2867	4541	In operation	
17	BGR Community Centre	650	1775	4941	in operation	
18	Foot Ball Stadium gallery					
19	Vollyball Stadium Gallery	988	2697	2697	In operation	
zu	Control Room - BS-VI	1372.5	3747	3747	Commissione	
21	Substation - BS-VI	942	2572	2572	in June'2020	
22	Admin. Block-B	1730	4723	4723	Commissione In Aug'2020	
23	Temple Complex(NEW)	1015.1	2771	2771	Commissione in March/2021	
	TOTAL	55,167	156593	156592		

Milial N' HSE)

ANNEXURE-A10

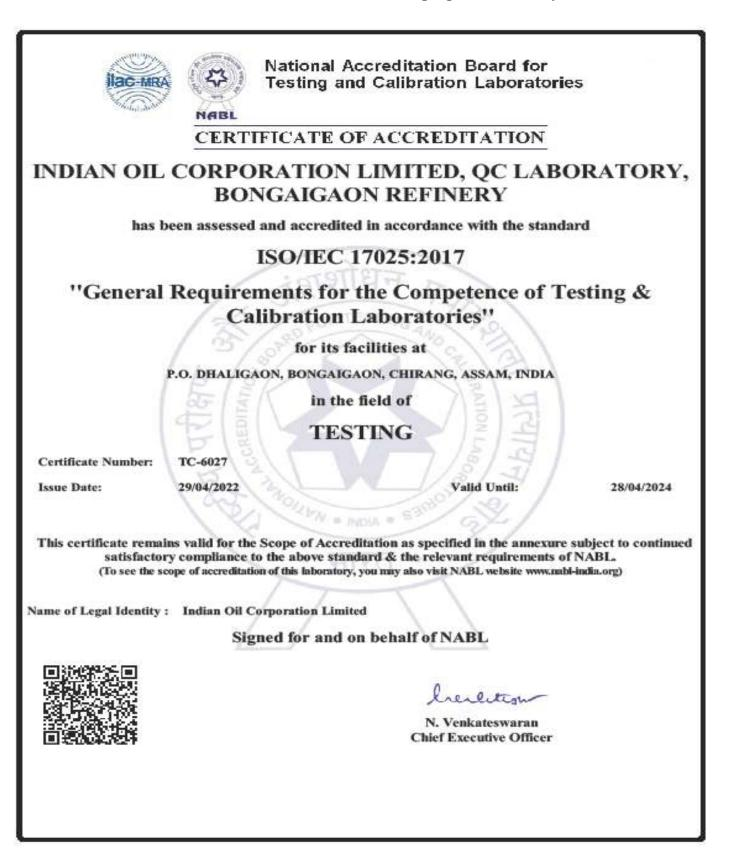
Screen Shot of IOCL Website upload of report Link: <u>https://iocl.com/statutory-notices</u>



13.0

ANNEXURE-A11

NABL certificate of QC Lab of Bongaigaon Refinery



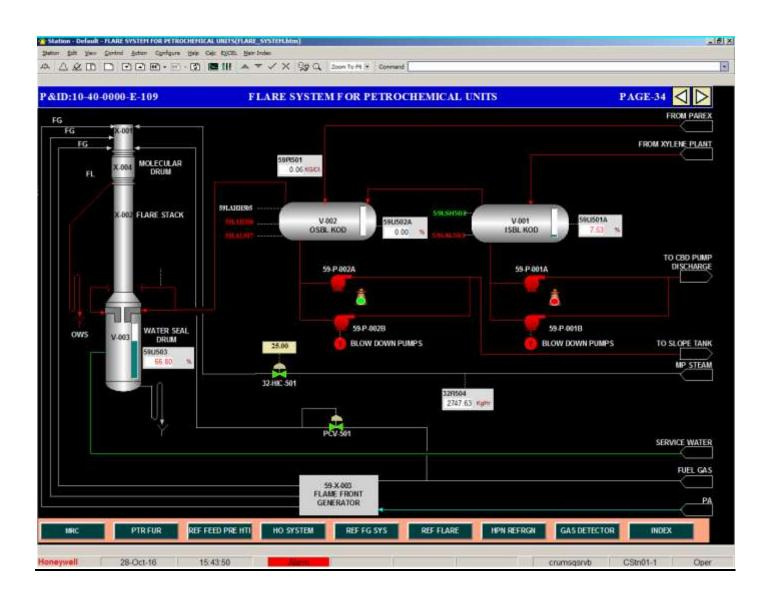
Appendix-A12

Employees Occupational Health Check up Status 2000 120 1622 1800 1612 1554 1497 1600 1459 1400 Total no. of 1200 employees called 020 1000 ~30 138 Total no. of 800 employees 554 attended 600 22 328 400 Percentage Compliance 96 200 93 ళ్ర 51 62 0,0 0 2017-18 2018-19 2019-20 2020-21 2021-22 2022-23 1st half

Employees Occupational Heath Check up Status

Note: Employees occupational health check up program affected in the year 2020-22, due to the COVID-2019 pandemic situation.

Appendix-A13



Flare system.

THANKS