

REF: IOC/BGR/ENV/REP/MoEF&CC/2020-21/01 Date: 12.12.2020

To
The Chief Conservator of Forests
Regional Office, North East Region
Ministry of Environment & Forests & Climate Change
Law-U-SIB, Lumbatngen, Near M.T.C. Workshop,
Shillong – 793021

Subject: Half Yearly Report for the period of (1<sup>st</sup> April, 2020 to 30<sup>th</sup> September, 2020) for "Refinery Expansion, De-bottlenecking of Reformer and LPG facility"

Dear Sir,

With reference to above, we are enclosing the Six Monthly Report for the period of 1<sup>st</sup> April, 2020 to 30<sup>th</sup> September, 2020 for your kind perusal.

The reports are being sent as per EIA Rules'2006 for the "Environmental Clearances" issued by MoEF&CC to Bongaigaon Refinery, (BGR) for "Refinery Expansion, De-bottlenecking of Reformer and LPG facility" Project.

Thanking you,

Yours faithfully,

(P. Ramchiary) DGM (TS)

#### Copy to:

- 1. Member Secretary, Pollution Control Board, Assam Bamunimaidam, Guwahati 781 021
- Zonal Officer, Central Pollution Control Board Eastern Zonal Office, 'TUM-SIR', Lower Motinagar, Near Fire Brigade H.Q., Shillong – 793014



#### इंडियन ऑयल कॉर्पोरेशन लिमिटेड

बोंगाइगाँव रिफाइनरी

डाकघर । पालीगाँव - 783 385 जिला । चिरांग (असम)

Indian Oil Corporation Limited Bongaigaon Refinery

P.O.: Dhallgaon, Dist.: Chirang, Assam-783385

Phone : 03664-

E-mail

Website: www.locl.com FAX: 03664-



Date: 12.12.2020

रिफाइनरी प्रभाग Refineries Division

REF: IOC/BGR/ENV/REP/MoEF&CC/2020-21/01

To
The Chief Conservator of Forests
Regional Office, North East Region
Ministry of Environment & Forests & Climate Change
Law-U-SIB, Lumbatngen, Near M.T.C. Workshop,
Shillong – 793021

Subject: Half Yearly Report for the period of (1<sup>st</sup> April, 2020 to 30<sup>th</sup> September, 2020) for "Refinery Expansion, De-bottlenecking of Reformer and LPG facility"

Dear Sir.

With reference to above, we are enclosing the Six Monthly Report for the period of 1<sup>st</sup> April, 2020 to 30<sup>th</sup> September, 2020 for your kind perusal.

The reports are being sent as per EIA Rules'2006 for the "Environmental Clearances" issued by MoEF&CC to Bongaigaon Refinery, (BGR) for "Refinery Expansion, De-bottlenecking of Reformer and LPG facility" Project.

Thanking you,

Yours faithfully,

(P. Ramchiary) DGM (TS)

Copy to:

- Member Secretary, Pollution Control Board, Assam Bamunimaidam, Guwahati - 781 021
- Zonal Officer, Central Pollution Control Board Eastern Zonal Office, 'TUM-SIR', Lower Motinagar, Near Fire Brigade H.Q., Shillong – 793014

# "Half Yearly Report for "Refinery Expansion Project" (1<sup>st</sup> April, 2020 to 30<sup>th</sup> September, 2020)

**Environmental Clearance for** Refinery Expansion, De-bottlenecking of Reformer and LPG facility Vide MoEF&CC letter No. J.11011/24/90-IA-II dated 03/06/1991



#### **Plant Commissioning dates:**

1. Crude Distillation Unit - II: 09.05.1995

2. Delayed Coker Unit – II : 06.03.1996

#### Submitted by:

**Indian Oil Corporation Limited Bongaigaon Refinery** 

P.O: Dhaligaon. District: Chirang. Assam

#### **INDEX**

SI. No	Conditions	Status
1.	The EC letter MoEF's letter No. J.11011/24/90-IA-II Dt. 03/06/1991	Photocopy Enclosed
2.	General & specific conditions Compliance status of Refinery Expansion Project	Annexure- A
3.	Six monthly Stack Monitoring/ Air Quality Data	Furnished in Appendix-A1
4.	Six monthly effluent discharged Quantity, Quality	Furnished in Appendix-A2
5.	Tree Plantation Data	Furnished in Appendix-A3
6.	Additional Information	Furnished in Appendix-A4
7.	Fugitive Emission Data	Furnished in Appendix-A5
8.	Annual return of hazardous waste	Furnished in Appendix-A6(a)
9.	Authorization from PCBA under Hazardous Waste (Management, Handling and Transboundary Movement Rules 2008)	Furnished in Appendix-A6(b)
10.	Details of Waste water treatment and disposal system	Furnished in Appendix-A7
11.	Quarterly Noise Survey Report.	Furnished in Appendix-A8
12.	Status of Rainwater Harvesting	Furnished in Appendix-A9
13.	Screen Shot of IOCL Website upload of report	Furnished in Appendix-A10
14.	Organogram of HSE Department	Furnished in Appendix-A11
15.	Gazette Notification of BGR Quality Control laboratory (QC Lab) approval under Environment (Protection) Act 1986.	Furnished in Appendix-A12
16.	Employees Occupational Heath Check up Status	Furnished in Appendix-A13
17	Flare system.	Furnished in Appendix-A14

#### Photo Copy of EC letter: MoEF's letter No. J.11011/24/90-IA-II Dt. 03/06/1991

No.J.11011/24/90-IA-IT Government of India
Ministry of Environment & Foresta
Department of Environment, Foresta & Wildlife
(TA-II Division)

Diary No.

Paryaveran Bhaver CGC Complex, Lodi Roed, New Delhi-110003

May-29; 1951. June 3

#### OFFICE MEMORANDUM

Subject:- Refinery expansion Debottlenecking the reformer and LPG facilities:-BongBigson Refineries and Petrochemics Ltd:- Environmental Clearance.

The undersigned is directed to refer to the above proposal and to state that the environmental espects of the project have been examined and the project is classed from environmental angle subject to the following stipulations:

1. The project authority must strictly adhere to the stipulatic made by the State Pollution Control Board and the State Government and a comprehensive BIA will be submitted within 18 months.

ii. Any expansion of the plant, either with the existing product mix or new products can be taken up only with the prior approval of this Ministry.

121. The gaseous emissions from various process units should 22. The gasecus emissions from various process units should conform to the standard prescribed by the concerned authorities, from time to time. At no time the emission level should go beyond the atipulated standards. In the event of failure of any pollution control system adopted by the unit, the respective unit should be put out of operation immediately and should not be restarted until the control measures are rectified to achieve the desired efficiency.

iv. Adequate number (a minimum of 5) of air quality monitoring stations should be set up in the downwind direction as well as where maximum ground level concentration is anticipated. Also, stack emission should be monitored by setting up of automatic stack emission should be monitored by setting up of automatic stack monitoring unit. The data on stack emission should be submitted to State Pollution Control Board once in them months and to this Ministry once in six months along with the statistical analysis. The air quality monitoring station should be selected on the basis of modelling exercise to represent the short-term ground level emcentration.

conted....2/-

A separate environmental management coll with suickly XW. qualified people to carry out verious functions she ld b; we under the control of senior exective sho will report direction to the head of the organization.

xv' The funds ear-marked for the environmental protection accounts should not be diverted for other purposes and year-will expenditure should be reported to this Ministry.

The Ministry or any other competent authority may stipul any further condition after reviewing the comprehensing is in essessment report or any other reports precared by prepart

The Ministry may revoke clearence if implementation of III. conditions is not satisfactory.

The above condition will be enforced invorable along IV. the Water (Prevention and Control of Pollution) Act, 1976, Air (Prevention and Control of Pollution) Act, 1981 and Environme (Protection) Act,1986 along with the their amendments.

> (R.AMAIDAKUWAR) SCIENTIST'S?'

Secretary, Deptt. of Petroleum & Matural Gas, Ministry of Petroleum & Chemicals, Shastri Bhavan, New Delhi-110001.

#### Copy to:-

- Chairman and Managing Director, Bongaigson Refineries, et Petrochemicals Ltd, P.O. Dheligaon, Distt. Bongaiogon, Assam-783 385.
- Chairman, Assam State Pollution Control Board, Bemuni Maid: Guwahati-762 021.
- 3. Chairman, Contral Pollution Control Board, Parivesh Bhavan, CPT-cum-office Complex, East Arjun Neger, Shahdara, Do'hi-
- Chief Conservator of Forests (Central) Regional Office (North East Region) Upland Road, LOTTWOODER, SHILLONG-793
- 5. Adviser (Energy) Planning Commission Yojana Bhavon, New Dell'
  - 6- Adviser (PAD) Planning Commission, Yojana Bhavan, New Delk.
  - Joint Secretary(Plan Finance), Deptt. of Expenditure Worth
- 8. Quand file:

# ANNEXURE – A

Sr. No	General Conditions	Compliance Status
1	The project authority must strictly adhere to the stipulations made by Assam State Pollution Control Board and State Government and the comprehensive EIA will be submitted within 18 months.	All stipulations by Pollution Control Board of Assam are strictly followed.
	Any expansion of the plant, either with the existing product mix or new products can be taken up only with the prior approval of this Ministry.	EC was granted by MoEF&CC to BGR for IndMax & BS-VI projects vide letter F. no.J11011/48/2016-IA-II (I), Dated 19 <sup>th</sup> Apr'2017.
2		The project aims to enhance expansion of Crude processing from 2.35 to 2.7 MMTP, other associated projects, e.g. DHDT capacity from 1.2 to 1.8 MMTP, HGU from 25 KTPA to 30 KTPA, CRU-MSQ revamp and SDS(SRU) unit.
	The gases emission from the various process units should conform to the standard prescribed by the	The process units are designed to meet the prescribed standards.
3	concern authorities, from time to time. At no time the emission level should go beyond the stipulated standards.	Units would be put out of operation in the event of mal functioning of pollution control practice at BGR.
		3. Please Refer Appendix - A1.
	Adequate number of (a minimum of 5) of Air quality monitoring stations should be set up in the down wind direction as well as where maximum ground level concentration is anticipated. Also, stack emission should be monitored by setting of automatic stack	are operating around the complex at BGR including one continuous analyzer set up for compilation of Ambient Air Quality data.
4	monitoring unit.	All these stations are selected based on modeling exercise representing short-term maximum ground level concentration.
		3. All major stacks in BGR are monitored with On-line continuous monitoring analyzers installed for SO2, NOx, PM & CO Analysis in all stacks as per CPCB guidelines and connected to CPCB & SPCB servers
	There should be no change in the stack design without the approval of State Pollution Control Board.	No changes are made to the stack design.
5	Alternative Pollution Control system and design (steam injection system in the stack) should be provided to take care of the excess emission due to failure in any system of the plant.	Steam injection facility is provided in burners of the furnaces.
6	The ambient Air Quality Data for winter season (November 1990 to January 1991) should be presented by June 1991.	These data were submitted as desired during 1991.
7	The project authority should recycle the waste to the maximum extent. Recycle plan should be submitted within one year. This should include use of recycled water for green belt development plan.	BGR has installed Tertiary Treatment Plant to facilitate reuse of treated effluent inside the complex as Cooling Water & Firewater Make up, unit housekeeping and watering in plantation areas inside. Only during monsoon nominal quantity of effluent is being discharged
		through eco pond to outside the complex.

Sr. No	General Conditions	Compliance Status
8	Adequate number of effluent quality monitoring stations must be set in consultation with State Pollution Control Board and the effluents monitored and should be statistically analysed and the report sent to this Ministry once in six month and State Pollution Control Board every three months.	<ol> <li>Three joint sampling points for effluent are fixed in and around BGR by Pollution Control Board, Assam (PCBA) to monitor the discharge effluent quality. Joint sampling by Pollution Control Board, Assam is conducted once a month. The samples are tested at PCBA Laboratory.</li> <li>Beside samples are tested at BGR Laboratory as per consent condition and also on a daily basis to track effluent quality.</li> </ol>
		3. All samples conform to the prescribed Revised Effluent Standards 2008 (Pl. Refer Appendix - A2).
9	The project authority should prepare a well-designed scheme for solid waste disposal generated during various process operations or in the treatment plant. The plan for disposal should be submitted to the ministry within six months.	<ol> <li>All solid waste generated during various process operations or in the treatment plant are handled and disposed off as per laid down procedures in environmentally friendly manner.</li> <li>All hazardous wastes are handled and disposed off as per provisions of the Hazardous and other Waste (Management &amp; Trans boundary Movement) Rules, 2016 and as per directions of statutory agencies.</li> <li>As a measure of Haz. Waste Management, a new third party is engaged for processing of the oily sludge &amp; recovery of oil from the oily sludge stored in the sludge lagoon. Equipment mobilization by the third party is under progress. During April'20 and September'20, 0.00 MT of oily sludge has been processed by mechanised processing. Melting pit facility is also available for recovering oil from oily sludge.</li> <li>A confined bio-remediation plant of 100 m3 capacity was set up in collaboration with IOCL R&amp;D in 2017 for treatment of oily sludge.</li> <li>During April'20 and September'20, 210 MT of oily sludge has been processed in the Bio- reactor.</li> <li>All statutory returns are sent to PCBA as per the</li> </ol>
10	A detailed risk analysis of LPG storage facility should be carried out and a report be submitted to the ministry within six months.	provision of rule.  Risk Analysis for LPG Storage was prepared and submitted to MOEF in 1992.  Environment Clearance from MOEF & CC obtained for mounded bullet as per M.B. Lal committee Report.  The project is under progress
11	A detailed risk analysis based on maximum credible accident analysis should be done once the process design and layout frozen. Based on this a disaster management plan has to be prepared and after approval of the nodal agency, should be submitted to this ministry within 6 months.	Detailed risk analysis was prepared and the report was submitted to MoEF&CC.  a) On site emergency plan exists and mock drills are conducted time to time to verify effectiveness of the plan as per OISD guidelines.  b) Off site emergency plan approved by District authorities exists. Mock drills are conducted time to time to verify effectiveness of the plan in coordination with district authorities.

Sr. No	General Conditions	Compliance Status
12	Detailed green belt development plan should be submitted within a year.	Green belt development plan was a part of the comprehensive EIA and the same is already submitted to MOEF. The plan was implemented and continued.
13	A report on occupational health of the workers with the incidents of diseases in the past five years as per record available with the BRPL and their correlation with type of occupational health problem the environment may cause may be submitted within six months.	The report is already submitted as desired.  Latest data is attached in Appendix A -13.
14	The project must setup a laboratory facility for collection and analysis sampling under the supervision of competent technical personal that will directly report to chief executive.	A well-equipped Laboratory exists in the complex. Environment Laboratory of BGR is accredited by NABL and recognized by <b>CPCB</b> as approved under Section 12 & 13 of Environment (Protection) Act 1986 and notified in the Govt. of India Gazette no. 439 dated November 4, 2018 vide. notification number Legal 42(3)/ 87 dated 3 <sup>rd</sup> October 2018. <b>(Copy attached as Appendix-A12)</b>
15	A separate environmental management cell with full-fledged laboratory facilities to carry out various management and monitoring functions should be set up under the control of Senior Executive.	BGR is having a separate environmental management cell of HSE department and full-fledged laboratory to carry-out environment management and monitoring functions.  Organogram of HSE Department is attached as Appendix - A11.
16	The funds earmarked for the environmental protection measures should not be diverted for any other purpose and year-wise expenditure should be reported to this Ministry and SPCB.	The funds earmarked for the environmental projects are used for this purpose only and not diverted or spent for other purposes.  Environmental protection related expenditure for FY 2019-20 was 503.84 Lacks and CER expenditure against IndMax & BS-VI is 249.9 Lacks till date.
17	The Ministry or any competent authority may stipulate any further condition(s) on receiving reports from the project authorities.	
18	The Ministry may revoke or suspend the clearance if implementation of any of the above conditions is not satisfactory.	
19	The above conditions will be enforced, inter-alia under the provisions of the Water (Prevention and Control of Pollution) Act, 1974, the Air (Prevention and Control of Pollution) Act, 1981, the Environment (Protection) Act, 1986 and the Public Liability Insurance Act, 1991 along with their amendments and rules.	

# <u>APPENDIX -A1</u> STACK MONITORING DATA: (1<sup>st</sup> April, 2020 to 30<sup>th</sup> September, 2020) A. SO<sub>2</sub> Emission (mg/Nm<sup>3</sup>):

011	Funitable v Otal	Observed value				
Stacks	Emission Std.	Min	Avg.	Max		
CDU-I		8.3	46.0	143		
CDU-II		20.2	22.5	270		
DCU-I		I/M	I/M	I/M		
DCU-II		15.4	27.4	71.2		
СРР	1700	17	178	453		
Reformer	17 = 5	8.3	11.4	22.8		
HO-1	O: R. B.	5.0	10.7	21.8		
HO-2	9. F.	Shut Down				
Isomerisation	For F	0.8	16.8	59.3		
DHDT		8.3	13.6	127.2		
HGU		9.1	10.1	13.0		
SRU		90.2	90.4	90.4		
GTG		0.8	10.2	25.9		

## NO<sub>X</sub> Emission (mg/Nm<sup>3</sup>)

Stacks	<b>F</b>	Observed value				
	Emission Std.	Min	Avg.	Max		
CDU-I		80	81	82		
CDU-II		55	56	255		
DCU-I		0.6	1.4	12.5		
DCU-II		28.3	87.5	206		
СРР	450 350	9.7	48.5	52.1		
Reformer	4 %	2.3	38.4	47.8		
HO-1		11.5	37.8	50.6		
HO-2	- G G	Shut Down				
Isomerisation	For	0.7	56.6	101		
DHDT		0.4	42.6	47.1		
HGU			12.3 13.1 15.			
SRU				r		
GTG		35.6	35.9	36.0		

#### C. PM Emission (mg/Nm<sup>3</sup>)

Stacks	Fusing in a Otal	Observed value			
	Emission Std.	Min	Avg.	Max	
CDU-I		0.40	0.59	10.4	
CDU-II		2.29	2.81	10.2	
DCU-I		0.11	3.17	27.3	
DCU-II		0.94	1.01	1.07	
СРР	0.0	0.07	0.82	65.5	
Reformer	100 - 100	0.89	0.90	0.93	
HO-1		2.21	5.49	17.0	
HO-2	è ш	Shut Down			
Isomerisation	For	0.30	0.31	0.31	
DHDT	_	1.23	1.26	1.47	
HGU		4.06	4.48	6.91	
SRU		5.31	8.34	13.6	
GTG		16.8	20.7	32.1	

# STACK MONITORING DATA: (1st April, 2020 to 30th September, 2020)

# D. CO Emission (mg/Nm³)

	Emission	Observed value				
Stacks	Std.	Min	Avg.	Max		
CDU-I		20.5	21.9	25.6		
CDU-II		12.4	27.6	190.1		
DCU-I		2.70	21.9	37.0		
DCU-II		1.49	1.63	1.76		
СРР		0.22	15.2	86.3		
Reformer	200 = 150	0.01	11.7	109.7		
HO-1	H.O. H.	0.62	13.1	78.7		
HO-2	F 0 F	Shut Down				
ISOMERISATION		14.8	18.5	31.4		
DHDT		0.99	5.10	10.5		
HGU		8.42	17.7	22.9		
SRU		14.9	15.0	17.5		
GTG		1.78	9.11	27.9		

# E. Ni + V Emission (mg/Nm³):

	Emission	Observed value				
Stacks	Std.	Min	Avg.	Max		
CDU-I		BDL	BDL	BDL		
CDU-II		BDL	BDL	BDL		
DCU-I		BDL	BDL	BDL		
DCU-II		BDL	BDL	BDL		
СРР	2	BDL	BDL	BDL		
Reformer	Ö	BDL	BDL	BDL		
HO-1/2	For F.O.	BDL	BDL	BDL		
ISOMERISATION	<u> </u>	BDL	BDL	BDL		
DHDT		BDL	BDL	BDL		
HGU		BDL	BDL	BDL		
SRU		BDL	BDL	BDL		
GTG		BDL	BDL	BDL		

#### **AMBIENT AIR QUALITY AROUND BGR COMPLEX**

(Average of monthly sample Schedule - VII)

(1<sup>st</sup> April, 2020 to 30<sup>th</sup> September, 2020)

	Station	Continuous Monitoring Station	Near Tube Well No.14	Near LPG Bottling plant	Rural Health Centre	Bartala Rail Gate	Near TW No.7 in Township
1	SO <sub>2</sub> (Std. 50/80 μg/m	1 <sup>3</sup> )					
	Min	4.28	4.00	4.00	4.00	4.00	4.00
	Average	4.30	6.11	5.65	7.14	6.76	5.29
	Max	4.85	10.60	8.80	13.50	12.40	10.20
	No. of observation	Continuous	27	27	28	28	28
2	NO <sub>2</sub> (Std. 40/80 μg/m	1 <sup>3</sup> )					
	Min	3.91	9.00	9.00	9.00	9.00	9.00
	Average	6.19	10.64	10.34	11.20	11.16	10.17
	Max	6.20	14.70	14.10	16.60	16.90	19.80
	No. of observation	Continuous	27	27	28	28	28
3	PM-10 (Std. 60/100 μ	g/m³)					
	Min	5.26	28.00	28.00	32.00	28.00	24.00
	Average	6.04	50.16	50.13	56.58	53.04	45.34
	Max	8.74	75.80	76.50	83.40	82.40	71.90
	No. of observation	Continuous	27	27	28	28	28
4	PM-2.5 (Std. 40/60 μς	g/m³)					
	Min	1.32	12.00	12.00	15.00	14.00	12.00
	Average	1.76	24.42	23.89	27.75	25.64	22.18
	Max	5.41	38.10	37.50	43.10	43.50	40.80
	No. of observation	Continuous	27	27	28	28	28
5	Ammonia (Std. 100/4	l00 μg/m³)					
	Min	4.64	5.00	5.00	5.00	5.00	5.00
	Average	7.40	8.06	7.45	8.43	7.45	6.59
	Max	7.42	15.10	12.20	16.20	12.50	15.10
	No. of observation	Continuous	27	27	28	28	28
6	Pb (Std. 0.5/1.0 μg/m	1 <sup>3</sup> )					
	Min		BDL	BDL	BDL	BDL	BDL
	Average		BDL	BDL	BDL	BDL	BDL
	Max		BDL	BDL	BDL	BDL	BDL
	No. of observation		27	27	28	28	28
7	Arsenic (As) (Std. 6	ng/m3)					
	Min		BDL	BDL	BDL	BDL	BDL
	Average		BDL	BDL	BDL	BDL	BDL
	Max		BDL	BDL	BDL	BDL	BDL
	No. of observation		27	27	28	28	28

		Statio	n	Contin Monito Stat	oring '	Near Tube No.14	_	Near LF Bottlin plant	g	Rural Health Centre	Bartala R Gate		Near TW No.7 in Township
8	Ni (S	td. 20	ng/m3)	•	•				•	•		<b>,</b>	
	Min					1.50		1.20		0.80	0.8	0	0.70
	Avera	ige				1.81		2.09		1.87	2.0	5	0.93
	Max	_				2.30		2.80		2.50	2.6	0	1.50
	No. c	of rvation				27		27		28	28	ı	28
9	CO (	Std. 2/4	4 mg/m	3									
	Min			0.0	0	0.22		BDL		0.16	0.3	3	0.29
	Avera	ige		0.1	4	0.22		BDL		0.24	0.3	3	0.29
	Max			0.4	<b>16</b>	0.22		BDL		0.31	0.3	3	0.29
	No. c	f rvation		Contin	uous	27		27		28	28		28
10	Ozon	e (Std.	100/180	μg/m³ fo	or 8 hrs	/1 hr)							
	Min			33.	22	5.00		5.00		5.00	5.0	0	5.00
	Avera	ige		37.	75	11.72	2	7.37		10.07	9.9	5	7.36
	Max			46.	46	26.40	)	20.00	)	21.20	23.5	50	22.10
	No. c	of rvation	ı	Contin	uous	27		27		28	28		28
11	Benz	ene (St	td. 5 μg	/m³)									
	Min			0.2	24	BDL	•	BDL		BDL	BDL		BDL
	Avera	ige		0.2	27	BDL	•	BDL		BDL	BD	BDL	
	Max			0.3	80	BDL	•	BDL		BDL	BD	BDL	
	No. c	of rvation		Contin	uous	27		27		28	28		28
12	Benz	o (a) P	yrene (S	Std. 1 ng	/m³)						·		
	Min					BDL		BDL		BDL	BDL		BDL
	Avera	ige				BDL	•	BDL		BDL	BD	L	BDL
	Max					BDL		BDL		BDL	BD	L	BDL
	No. c	of rvation				27		27		28	28		28
			·		,	Average	of Six	Stations	6				
	mete r	SO <sub>2</sub>	NO <sub>2</sub>	PM- 10	PM- 2.5	NH <sub>3</sub>	Pb	As	Ni	Benzo (a) Pyrene	CO	C <sub>6</sub> H	6 O <sub>3</sub>
U	Init		<u> </u>	μg	/m³	1	1		ng/ı	m <sup>3</sup>	mg/m³	Ļ	ıg/m³
S	AAQ Std. 009	50/ 80	40/ 80	60/ 100	40/ 60	100/ 400	0.5/ 1.0	Max 6	Max 20		2/4	Max 5	100/ 180
	/lin	4.00	3.91	5.26	1.32	4.64	BDL	BDL	0.70	BDL	0.00	0.26	5.00
Ave	erage	5.88	9.95	43.55	20.94	7.56	BDL	BDL	1.75	5 BDL	0.24	0.28	14.04
N	lax	13.5	19.8	83.40	43.50	16.20	BDL	BDL	2.80	BDL	0.46	0.28	46.46

# **APPENDIX-A2**

# Effluent Discharged (Figure in M³/Hr): (1st April, 2020 to 30th September, 2020)

Α	Industrial Effluent M³/Hr	169.16
В	Domestic Effluent from BGR Township M³/Hr	45.6
С	Total Effluent Treated (A + B) M³/Hr	214.8
D	Treated Effluent Reused M³/Hr	212.8
Е	Effluent Discharged M³/Hr	2.02
F	M <sup>3</sup> of Effluent discharged for 1000 tons of Crude processed	7.51

# 1. Treated Effluent Quality

(1<sup>st</sup> April, 2020 to 30<sup>th</sup> September, 2020)

SI. No	Parameter	Std,2008	Min	Avg.	Max
1	p <sup>H</sup> value	6.0 - 8.5	6.5	6.9	7.5
2	Oil and Grease, mg/l	5.0	1.2	3.6	5.0
3	Bio-Chemical Oxygen Demand (3 Day at 27°C), mg/l	15.0	2.0	7.0	14.0
4	Chemical Oxygen Demand (COD), mg/l	125.0	4.0	29.4	123.0
5	Suspended solids, mg/l	20.0	8.0	14.4	20.0
6	Phenolic compounds (as C6H5OH), mg/l	0.35	0.04	0.15	0.35
7	Sulphide (as S), mg/l	0.50	0.04	0.21	0.50
8	CN mg/l	0.20	0.10	0.10	0.10
9	Ammonia as N, mg/l	15.0	1.12	1.43	1.70
10	TKN, mg/l	40.0	4.50	4.84	5.30
11	P, mg/l	3.0	0.21	0.28	0.42
12	Cr (Hexavalent), mg/l	0.10	0.05	0.05	0.050
13	Cr (Total), mg/l	2.0	0.05	0.05	0.050
14	Pb, mg/l	0.10	0.02	0.04	0.06
15	Hg, mg/l	0.01	0.001	0.001	0.001
16	Zn, mg/l	5.0	0.24	0.39	0.52
17	Ni, mg/l	1.0	0.15	0.18	0.20
18	Cu, mg/l	1.0	0.12	0.16	0.18
19	V, mg/l	0.20	0.10	0.10	0.10
20	Benzene, mg/l	0.10	0.01	0.01	0.01
21	Benzo (a) pyrene, mg/l	0.20	0.01	0.01	0.01

## **EFFLUENT QUALITY**

# 2. Final Outlet (From the Complex) Effluent Quality

(1<sup>st</sup> April, 2020 to 30<sup>th</sup> September, 2020)

SI. No.	Parameter	Std 2008	Min	Avg.	Max
1	p <sup>H</sup> value	6.0 - 8.5	6.00	6.71	7.50
2	Oil and Grease, mg/l	5.0	0.60	3.59	5.00
3	Bio-Chemical Oxygen Demand (3 Days at 27° C), mg/l	15.0	2.00	6.2	14.00
4	Chemical Oxygen Demand (COD), mg/l	125.0	4.00	22.2	122.0 0
5	Suspended Solids, mg/l	20.0	4.00	12.4	20.00
6	Phenolic compounds (as C <sub>6</sub> H <sub>5</sub> OH), mg/l	0.35	0.03	0.13	0.35
7	Sulphide (as S), mg/l	0.50	0.04	0.16	0.45
8	CN, mg/l	0.20	0.01	0.01	0.01
9	Ammonia as N , mg/I	15.0	1.24	1.68	2.12
10	TKN, mg/l	40.0	3.50	4.78	5.80
11	P, mg/l	3.0	0.25	0.31	0.38
12	Cr (Hexavalent), mg/l	0.10	0.05	0.05	0.05
13	Cr (Total), mg/l	2.0	0.05	0.05	0.05
14	Pb, mg/l	0.10	0.01	0.035	0.06
15	Hg, mg/l	0.01	0.001	0.001	0.001
16	Zn, mg/l	5.0	0.28	0.350	0.45
17	Ni, mg/l	1.0	0.10	0.17	0.21
18	Cu, mg/l	1.0	0.14	0.166	0.2
19	V, mg/l	0.20	0.10	0.10	0.10
20	Benzene, mg/l	0.10	0.01	0.01	0.01
21	Benzo (a) pyrene, mg/l	0.20	0.01	0.01	0.01

#### **APPENDIX - A3**


Tree Plantation (1<sup>st</sup> April, 2020 to 30<sup>th</sup> September, 2020)

The entire area inside BGR covered with greenery through massive plantation activities. Through massive plantation work and by giving protection to natural forest growth in side BGR premises, the entire area has become green. The entire plant area where processing plant facilities do not exist has a green cover. This helps in reduction of noise and air pollution level in one hand while on the other hand provides protection to ecological features of the area. The refinery has an excellent quality environment around its complex. Natural greenery can be seen all around the complex and in all seasons of the year. Tree Census was done by Divisional Forest Office, Chirang. As per census, 84545 numbers of plants which include trees including shrubs, ocular estimated 33000 numbers bamboos in 1150 no. bamboo culms and also trees planted by BGR during 2003 to 2012

In the financial year 2018-19, BGR has planted 30,062 nos and in FY 2019-20 14340 nos. of sapling in and around the complex

During, 1<sup>st</sup> April, 2020 to 30<sup>th</sup> September, 2020 BGR has planted 19405 nos. of tree saplings

#### **Tree Plantation 2017-18**



COMPLEX OLD DEBRIS YARD DEVELOPED INTO GREEN BELT. Planted in July'17, GROWTH as on 04.10.19

#### **Tree Plantation 2017-18**



Birhangaon State Dispensary Plantation, 10,000 nos. Sapling Planted by Miyawaki Method in the month of August,2017. Grouth as on 30.06.2020

#### **Tree Plantation 2017-18**



IOCL, BGR TOWNSHIP PLANTATION. Planted on April'17 Growth as on 14.10.2020

#### **Tree Plantation 2018-19**



BGR TOWNSHIP PLANTATION, Planted Van mahotsav 2018, Growth as on 14.10.2020

Tree Plantation 2019-20



North Bongaigaon High School, 5250 Sapling Planted by Miyawaki Method in the month of September, 2019

## **Tree Plantation 2019-20**



Birhangaon State Dispensary Plantation, 5375 nos. Sapling Planted by Miyawaki Method in the month of September, 2019 Grouth as on 14.10.2020.

#### **Tree Plantation 2020-21**



On WED'2020, 3740 nos. of sapling planted in BGR Township.



4810 nos of sapling Planted in the month of August'2020 at Hatipota Brahma Mandir.



4000 nos of sapling planted at Kashikotra Model Hospital in Nov'2020

#### APPENDIX - A 4

#### **Additional Information**

(1st April, 2020 to 30th September, 2020)

Effluent reused during the period was around **99.06%** of the total effluent treated which includes plant effluent as well as BGR Township sewer.

Under the Leak Detection and Repair programme (LDAR), BGR is conducting quarterly Fugitive Emission Survey. During the period from 1<sup>st</sup> April, 2020 to 30<sup>th</sup> September, 2020, 2020, 18194 potential leaky points checked and 148 Leaky points detected and rectified. By following LDAR programme in true spirit, the company could not only avoid potential loss of 152.7 MTA (approx.) of light Hydrocarbon to the atmosphere through fugitive sources but also able to keep healthy work environment in the plants.

To ensure work area quality and health of equipments, quarterly noise survey was conducted covering all the operating plants, control rooms and ambient surrounding the BGR. During 1<sup>st</sup> April, 2020 to 30<sup>th</sup> September, 2020, Noise Survey for the two quarters of 2019-20 has been completed and no abnormality was reported.

As a measure of Hazardous Waste Management, A third party has been engaged for processing tank bottom sludge through mechanized treatment. Another third party is engaged for processing of the oily sludge & recovery of oil from the oily sludge stored in the concrete lagoon. Melting pit facility is available for recovering oil from oily sludge.

One old slurry thickener from Petrochemical section was converted to confined space bio-remediation reactor to treat oily sludge with help from IOCL-R&D. The process of bio-remediation started from July 2017 and at present per batch approximately 35 m3 of oily sludge is being processed. From 1<sup>st</sup> April, 2020 to 30<sup>th</sup> September, 2020, 210 MT of oily sludge has been processed in the Bio-reactor.



**Bio-remediation facility of BGR** 

Further two more Rain Water Harvesting (Ground Water Recharging) schemes in BS-VI project have been implemented during 2019-20 and one more in the FY 2020-21.

# **APPENDIX -A5**

# Quarterly Fugitive emission Data (1st April, 2020 to 30th September, 2020)



# FUG EMISSION DATA 1ST QTR 20-21.doc



FUG EMISSION DATA 2ND QTR 20-21.doc

# APPENDIX-A6 (a)



Haz Waste Return FORM-4 (2019-20).dc

# Annexure -A6 (b)

# Authorization from PCBA for Hazardous Waste (Management and Transboundary Movement) Rules 2016



# **APPENDIX-A7**

Detail of Waste water treatment and disposal system.



# **ANNEXURE-A8**

# Quarterly Noise Survey Data (1st April, 2020 to 30th September, 2020)

**HSE (ENVIRONMENT) DEPARTMENT** 



**NOISE SURVEY DATA** 1st QTR 20-21.docx



**NOISE SURVEY DATA** 2ND QTR 2020-21.do

# **ANNEXURE-A9**

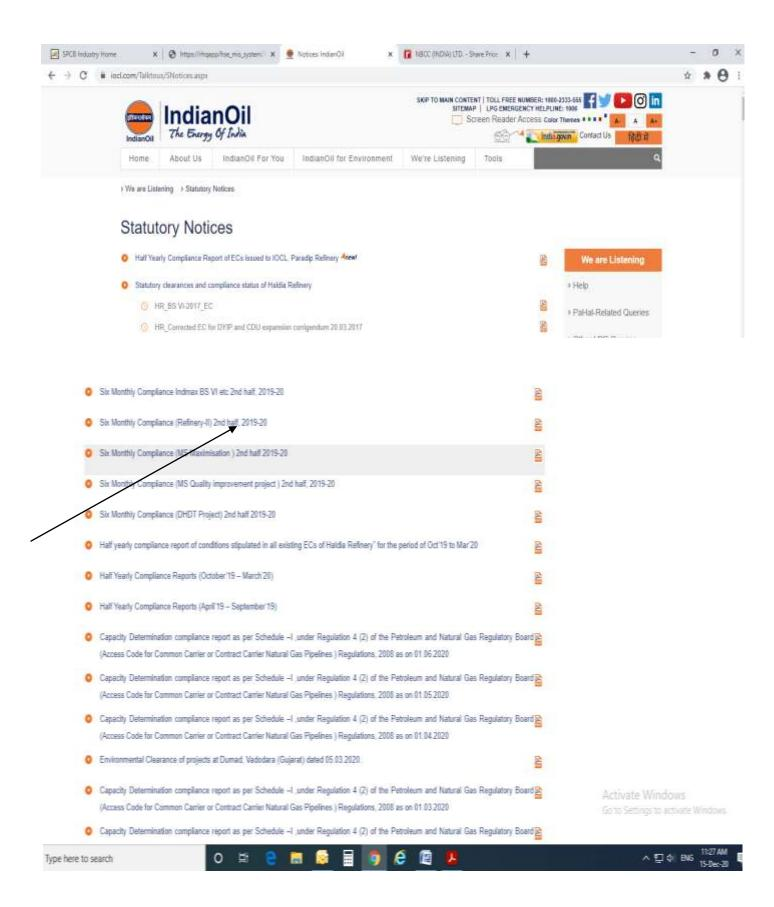
# **Rain Water Harvesting Data**

#### **BGR: Rain Water Harvesting till Sept 2020**

SI.No.	RWH systems	Area In m <sup>2</sup>	Recharging, m³/Yr	Total Recharging, m <sup>3</sup> /Yr	Status	
1	Rainwater Harvesting at Mandir Complex Pond	7125	20748			
2	Manjeera Guest House	677	1848		In operation	
3	Deoshri Guest House	581	1586	99239.14		
4	Rainwater Harvesting at Parivesh Udyan Pond	5775	16817			
5	Rainwater Harvesting at Eco-Park Pond	20000	58240			
6	Mandir Complex	833	2274		In operation	
7	Manas Guest House	639	1744			
8	BGR HS School, BGR Township	1361	3716	14597		
9	DPS Block-I	704	1922			
10	DPS Block-II	1810	4941			
11	BGR Canteen, CISF Office & Scooter Shed	3134	8556	8556	In operation	
12	Champa Club (Officers Club)	1100	3003	10046	In operation	
13	Refinery Club cum Community Centre	2580	7043	10040		
14	Employee Union Conference Hall Building	275	` 751	3003	In operation	
15	CISF Quarter Guards Building	825	2252			
16	CISF Conference Hall & Barack	1050	2867	4641	In operation	
17	BGR Community Centre	650	1775	4041	in operation	
18	Foot Ball Stadium gallery	988	2697	2697	In operation	
19	Vollyball Stadium Gallery	900	2057	2097		
20	Control Room – BS-VI	1372.5	3747	3747	Commissione in June'2020	
21	Substation - BS-VI	942	2572	2572		
22	Admin. Block-B	1730	4723	4723	Commissioned in Aug'2020	
	TOTAL	54,152	153821	153821		


R. Pamahiany

# ANNEXURE-A10 Screen Shot of IOCL Website upload of report Link: https://iocl.com/Talktous/SNotices.aspx



#### **APPENDIX-A11**

# **HSE Organogram of IOCL-BGR**



#### **ANNEXURE-A12**

# Gazette Notification of BGR Quality Control laboratory (QC Lab) Approval under Environment (Protection) Act 1986

Speed Post



केन्द्रीय प्रदूषण नियंत्रण बोर्ड CENTRAL POLLUTION CONTROL BOARD पर्वांक्रण, बन एवं जलबाबू परिवर्तन मंत्रालय भारत सरकार MINISTRY OF ENVIRONMENT, FORSET & CLIMATE CHANCE COVI. OF MUSA

C-11012/90/1998-Tech / 12 5

209

November 29,2018

To

Sh H.K.Sarma
Quality Control Manager
Quality Control Laboratory
Indian Oil Corporation Limited
Bangaigaon
P.O. Dhaligaon-783385
Dist. Chirang Assam

Sub: Notification of Government Analysts of Quality Control Laboratory of Indian Oil Corporation Limited Bangaigaon P.O. Dhaligaon-783385Dist. Chirang Assam, in Govt. of India Gazette-reg.

Ref. Your letter no.: Dated 23.04.2018

Our letter no.: C-11012/90/1998 Tech/3256 (Jateo 20.07.2016)

Sir,

Apropos above, it is to inform that the proposal of substitution of superannuated/fransferred Government Analysts of Quality Control Laboratory of Indian Oil Corporation Limited Bangaigaon P.O. Dhaligaon-783385 Dist. Chirang Assam was approved in the 181<sup>st</sup> Board Meeting, held on June 19, 2018—and afterward notified in the Covt. of India Gazette No. 439 Dated November 20, 2018 vide notification number Legal 42(3)/87 dated October 3, 2018. The copy of Gazette Notification is enclosed herewith for your reference and record please.

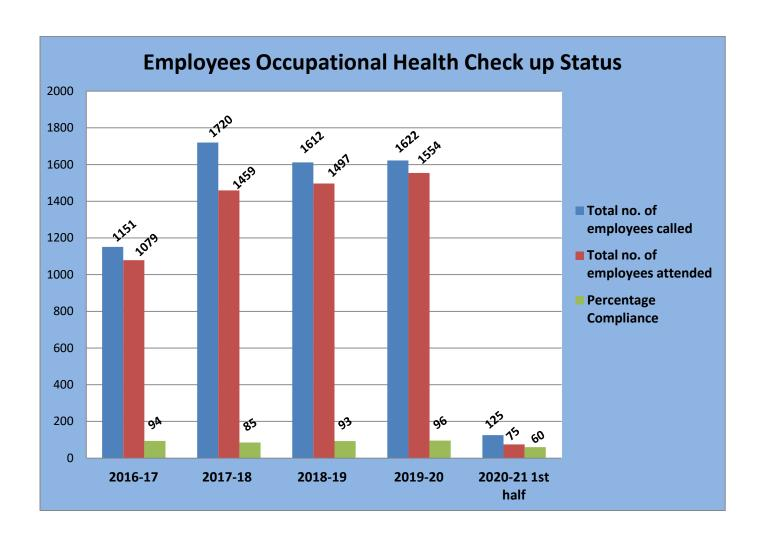
Yours Faithfully

(B.K. Jakhmola)

Scientist-E & Divisional Head Instrumentation Laboratory

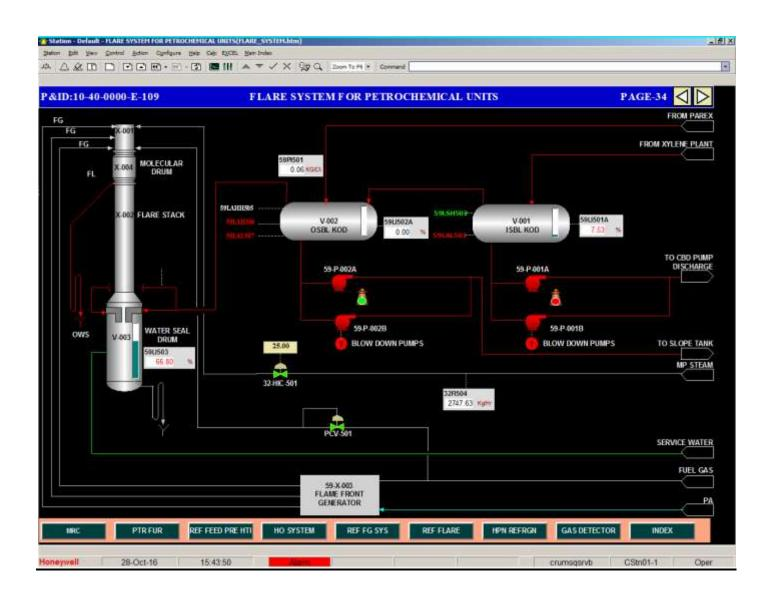
# **Appendix-A13**

# **Employees Occupational Heath Check up Status**



# **Appendix-A14**

Flare system.



#### **THANKS**