

Annual Press Conference 2019

Indian Oil Corporation Ltd.

17th May 2019









IndianOil







IndianOil

Complexities Simplified

Earning Trust as the Energy of India...

Championing Clean fuels

Strides in Renewable Energy

Shifting to Green Economy thru Gas

Keeping the energy flowing uninterrupted...





2419 Ensuring Availability and inclusive growth



Footfall of 15 Million per day at ROs



LPG for All

Rural Reach through 7864 **KSKs**

Refuelling -1,750 flights per day



Advanced Winter stocking forward Defence locations

2.5 Million **Cylinders** rolled out per day









Bringing Innovative Solutions to Business





Automation

CRM: one stop solution

ISO Containers in ATF Logistics Supply of ODC consignment through International waterways

Reverse Auction

TReDs for MSMEs

Vendor on-boardi ng on GeM

In house R&D tech: IndJET; IndMax; Octamax Indane Nanocut

And many more...





IndianOil

Complexities Simplifica



Championing Clean fuels

BS VI Projects on track – Pan-India

roll out by 1.4.2020

Preparedness for MARPOL

2nd Generation Ethanol Project at Panipat

Improving refinery efficiency and processes

Refinery off gas harvesting project for hydrocarbon production









Painted Storks nesting at Mathura Refinery



Strides in Renewable energy





LOIs issued to 236 parties for CBG

20 Retail Outlets identified for CBG dispensing



Wind Capacity of 168 MW (cumulative) installed



Solar Capacity of 45 MW (cumulative) installed



Strides in Renewable Energy







Shifting to Green Economy



40 CGDs under IOCL's Ambit

IndianOil (Standalone)	17
IndianOil-Adani Gas Pvt. Ltd. (IOAGPL) (with Adani Gas Ltd.)	19
Green Gas Ltd. (GGL) (with GAIL)	4

...with commensurate supply chain infrastructure and logistics



Inauguration of CNG station at Bokaro – GA won by IOCL on stand-alone basis



JVA Signing for Indradhanush Gas Grid Ltd.



Kept the energy flowing in Kerala .. -







Business Standard Report

Kerala floods: As forces stepped up rescue ops, IOC kept ATF supply going

At the Cochin Naval Base Airport, Indian Oil undertook 272 refuellings of rescue aircraft and choppers in a span of three days The floods that have devastated Kerala have also put Indian Oil Corporation Ltd (IOCL) on the war-footing. The state-owned oil and gas company has stepped up its supply of aviation turbine fuel (ATF) to the Thiruvananthapuram Airport multifold, from a normal rate of 180 kilolitres (KL) a day, in order to support the Army, defence aircraft and helicopters. From the evening of August 15. the Indian Oil Trivandrum aviation team has been refuelling and handling diverted civil flights, rescue helicopters of the Indian Air Force, defence aircraft and choppers. Refuelling has been happening on a war-footing and fuel requirements have increased three-fold, from a normal rate of 180 KL per day to 550 KL per day. All the fuel requirements of defence aircraft, like IL-76, Hercules C-130, and C-17, and rescue choppers, like MI-17/8, Chethak, and Sea King, were met by Indian Oil....

In the service of the Nation... always in readiness...







... and now in Odisha

Fani preparedness



No disruption at Paradip Refinery



RO Operating in BBSR

ATF Stocking at Bhubaneswar AFS

No Dryouts Sufficient Inventory at Paradip/ Jatni/ Jharsuguda/ Balasore



Industry Demands Met

✓DG Sets mobilized within 24 hrs



Fuel supply to customers thru mobile dispensers

Community Meals



Upholding Operational Excellence in 2018-19

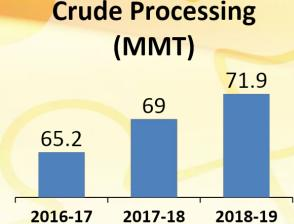




Crude Processing



- Highest-ever
 - Crude processed
 - Mathura Refinery (9.7 MMT)
 - Paradip Refinery (14.6 MMT)
 - Barauni Refinery (6.6 MMT)
 - Bongaigaon Refinery (2.5 MMT)
- Two term contracts for US Crude Oil for 2019-20
- Nine New Crude Grades included in Indian Crude basket (180 grades now)





Refining Benchmarks



- Best ever performance
 - Energy Intensity Index 97.9 Vs previous best of 98.5 in 2017-18
 - F&L at 8.57% Vs previous best of 8.75% in 2017-18
 - MBN 71.3 Vs 72.6 in 2017-18
- 1st ever equity crude from UAE



Highest-ever Production of

LPG	3.6 MMT
ATF	4.0 MMT
MS	10.9 MMT
HSD	32.7 MMT

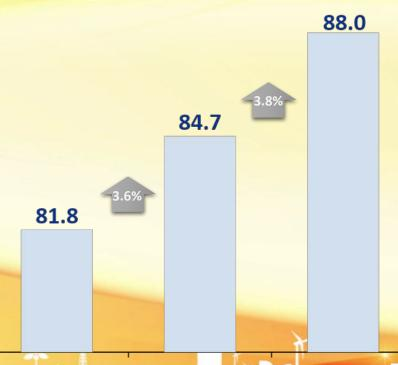
- GRM of US\$ 5.41/bbl
- 90% of fuel upgradationprojects completed



Pipeline Operations



Pipeline Throughput (MMT)



- Highest-ever
 - Crude pipeline throughput (51.36 MMT)
 - POL pipeline throughput (36.6 MMT)
 - Gas pipeline throughput (1832 MMSCM)
- Total pipeline (Crude + POL) network representing a capacity of 94.2 MMTPA
- Improving Energy Consumption





(Upto Q3)


2016-17 2017-18 2018-19



Network Expansion







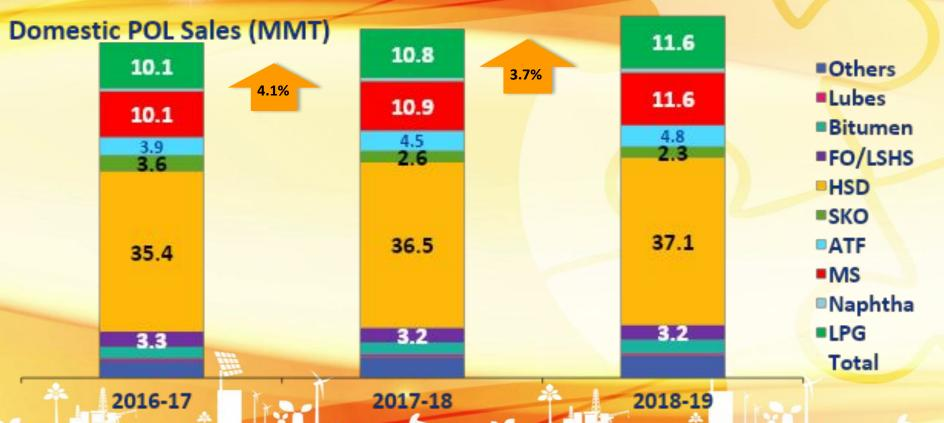
- 840 Kms added in the Network
- Projects/ Replacements Completed
 - Paradip-Haldia-Durgapur LPG Pipeline
 - Jaipur-Panipat Naptha Pipeline
 - 42"Crude Pipeline to CPCL
 - Kolkata ATF Pipeline
 - Panipat-Kohand LPG Pipeline
 - Last section of BKPL rerouting for Dedicated Freight Corridor
- Foundation Stone laid for Kandla-Gorakhpur LPG Pipeline





Fuelling India's Growth



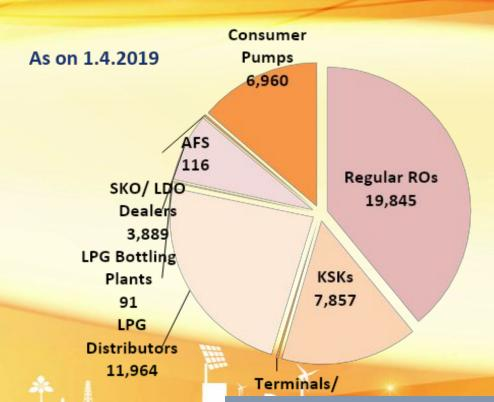


Sale of LPG crossed 1 MMT per month for the first time in December 2018.



IndianOil Touch Points





Commissioning during 2018-19		
ROs	313	
KSKs	335	
LPG Distributors	1,800	
Depot/ Terminal	1	
AFS	9	
Consumer Pumps	352	

Over 50,984 Touch Points vs 48,170 last year

Automation of all operational ROs / KSKs completed



Marketing: New Plateaus 2018-19



Supply of BS VI grade fuels commenced in NCT and 12 contiguous districts

Monthly LPG sale surpassed

1 MMT

LPG connections-more than 2 Cr

Operating 24 AFSs (Highest No.) at RCS Locations

Solarised 5,033 ROs in 2018-19 bringing cumulative solarised ROs no. 14,173 with installed capacity of ~ 71 MW









Focus on R&D



Developing / Commercialising Indigenous Innovative Technologies

IndeDiesel at Gujarat Refinery for BS VI compliance

> Indane Nanocut Sale: 1247 MT (18-19)

35% increase over last FY

Leveraging Start-ups

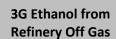
1000 effective patents as of 30.04.2019

Nano-additized batteries Nano-additized LPG

IndianOil Innovative Additive (INNOVA) for OEM approvals for lubes World's 1st CO2 to Lipid pilot plant

New Campus in Offing

5 TPD Bio-methanatio n Plant



FIPI innovation
/ CHT Award
for Octamax





New Launches





3G Biofuel technology with DBT & Lanzatech, USA &

Biomethanation plant for converting city waste of Faridabad into biogas



Support to Start-ups



Technology	Process	Re-engin	eering
------------	----------------	----------	--------

Bio-formulation

Emissions Reduction

Fuel Cell based Research

Deriving Fuel Substitutes

Nano particles based Research

Business Process Re-engineering

Enhanced Fleet Management

Electronic Leak Detection

Enhancing RO Automation

Automated TT Locking

Leveraging IT for Retail


Eco-Toilets

Projects under Phase 1

Phase 2 under implementation

Nine patents jointly filed





Value creation in Petrochemicals



Sales (TMT)

LAB

PX/PTA

■Glycols

■Polymers ■Butadiene

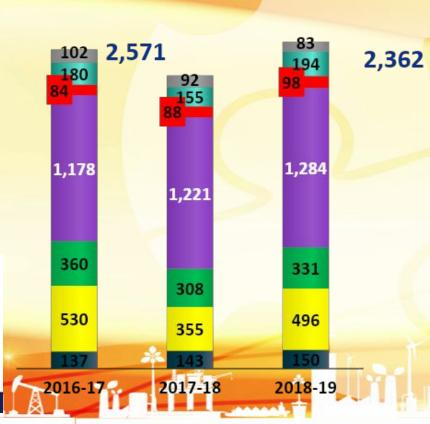
opyl<mark>ene</mark> ■Exports

_Benzene/2Pr

- Symbol Of Excellence In Plastics & Polymer Industries
- More than 100 OEM approvals
- Over 20 import substitute grades
- Preferred Supplier to HUL, ITC,
 Tupperware, Samsonite etc
- Venturing into deep downstream
 - □ Plastic and Textile Park in Odisha









Petrochemicals: Future Plans



Expansion of Panipat Naphtha Cracker

Ethylene Glycol at Paradip Plastic park at Paradip Textile Unit in Eastern India

Acrylic Acid/ Oxo Alcohol in Gujarat

PX/PTA at Paradip

Petcoke Gasification at Paradip Expansion of LAB unit at Koyali

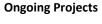
Expansion of Panipat PX/PTA

PP at Barauni PBR at Panipat

PVC at Gujarat

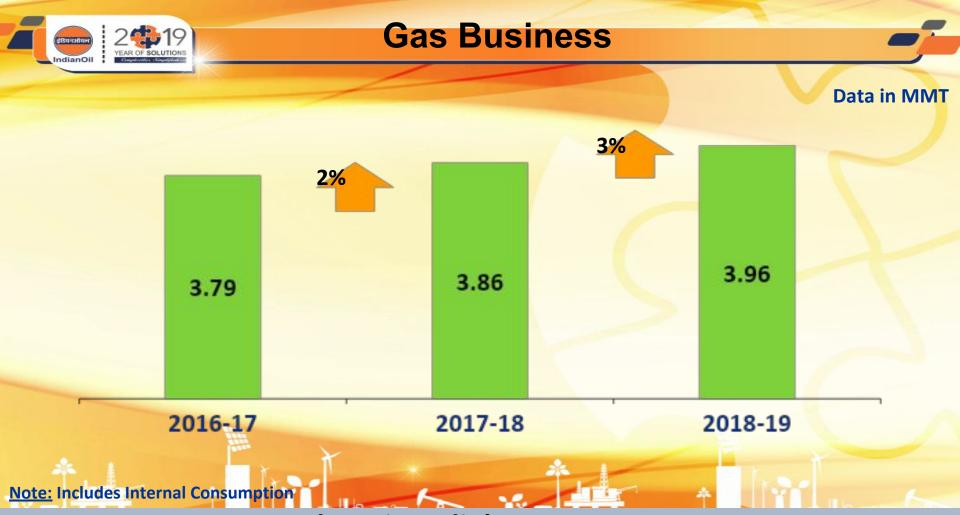






Awaiting Final Investment decision

Under conceptualization



17% share in India's R-LNG Segment



Gas Infrastructure





City Gas Distribution

- 40 Geographical Areas under ambit
- 29 CGDs won solo/ thru JV in 9th & 10th rounds
- CNG Station in Bokaro (9th round GA) commissioned on 23.2.2019

LNG Terminals

- Ennore Commissioned in March 2019
- Capacity booked in Dhamra LNG Terminal

Pipelines

- Considerable progress in 3 JV Pipelines
- Indradhanush Gas Grid Ltd in North-East
- Ennore Manali Section of ETBPNMT-PL

LNG at Doorstep

- 73 TMTPA agreements with key industrial customers
- 28 LNG/ LCNG highway ROs identified



Ennore LNG Terminal



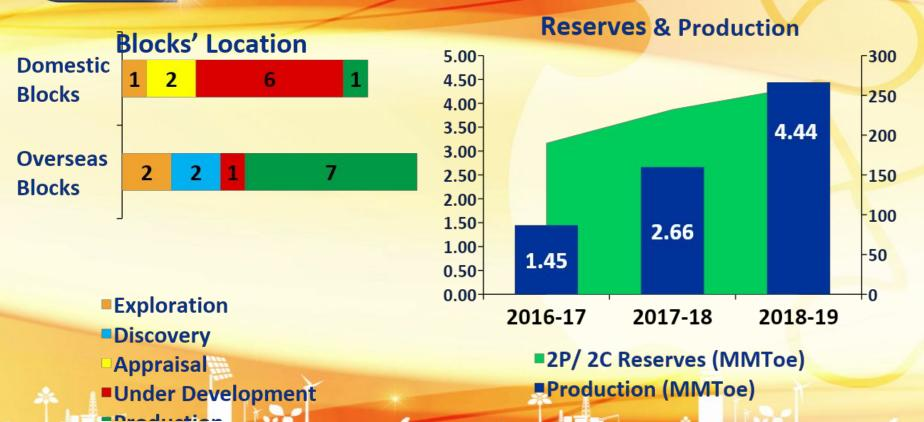
(dedicated to nation on 06.03.2019)





Upstream Portfolio







Recent Acquisitions



Location	Oman
Block	Mukhaizna
IOC Stake	17%
Status	Producing



Location	Israel
Block	Block 32
IOC Stake	25%
Status	Exploration



Location	Abu Dhabi
Block	Onshore Block 1
IOC Stake	50%
Status	Exploration

..and Umatara Cluster, Assam a domestic discovered field where IndianOil is lead operator with 90% participating interest



Increasing Global Visibility





Contracts for export of ATF / MS / HSD on B2B basis with Puma Energy, Singapore and Unipect Pte Ltd., Singapore



7 training programmes at Dung Quat Refinery, Vietnam



Manpower secondment

MoU with Emirates National Oil Company (ENOC)

One person already deployed



New representative Office in Nepal in addition to existing offices in Myanmar, Bangladesh and Singapore

Downstream Subsidiaries operating in Sri Lanka, Mauritius and Dubai



Exports

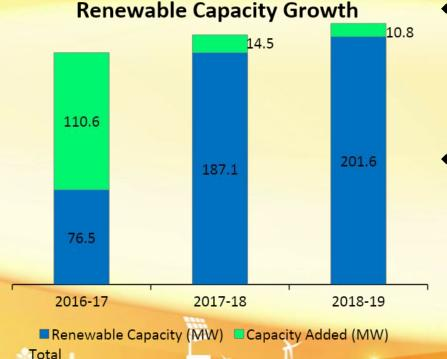
- IndianOil exported 5.2 MMT of products during 2018-19.
- Product exports to Nepal increased from 2.1 MMT to 2.4 MMT
- Export of Indane Nanocut (additised LPG for high-temperature industrial applications) commenced for Bangladesh
- 83 TMT Petrochemicals (of which 61 TMT being polymer) exported





Alternate Energy Space





- Highest Renewable Generation
 - 388 GWHr generation in2018-19
- Carbon Mitigation
 - Mitigated ~318 TMT
 equivalent CO₂ in 2018-19



2419 IndianOil's Largest Rooftop Solar Plant







Other futuristic projects



2G Ethanol

- Work commenced for 2G Ethanol Plant at Panipat
- Waste (Used Cooking Oil) to Bio-diesel.
 - Working on processing of UCO (through trans-esterification) for production of bio-diesel
- Other Avenues
 - H-CNG Trials on CNG buses
 - EV Charging at Delhi, Nagpur and Hyderabad
 - Battery (for EVs)

♦Waste to fuel

Three 5 TPD plants Varanasi operational





New Beginnings in Compressed Biogas _____





Operating 14 TPD CBG plant at IOTL, Namakkal 290 TPD of Press Mud, Chicken litter, Dairy Effluent

5 TPD Biomethanation plant commissioned at Faridabad under CSR

100 ton per day Cattle Dung to Bio-gas Plant is being set up at Jaipur



Working on Plastic Neutrality



- Waste generated
- plastic segregated

Office, household, manufacturing

- Polymer segregated
- Processed
- Pelletized

Recycler

IndianOil working towards facilitating the ecosystem


Plastic processor, OEM

Compounder

- Compounding
- Patenting (OEM / Application)

 Polymer processed/ converted to application







Major Projects Completed (18-19)



Polypropylene Plant at Paradip Refinery

Rs 3,150 Cr #Feb 2019 Distillates Yield Improvement Project (COKER) at Haldia Refinery

> Rs 4,190 Cr # Jun'18

Paradip-Haldia-Durgapur LPG Pipeline

Rs 1,330 Cr #Dec'18 Jaipur- Panipat- Naptha Pipeline

> Rs 611 Cr #Jan 2019

Raze, rebuild and revamp of Marketing Depot at Doimukh, Arunachal Pradesh

> Rs 248 Cr #Jan'19

LPG Bottling Plant at Banka, Bihar

> Rs 130 Cr #Mar'19

Grass Root POL ToP at Una, HP

Rs 356 Cr #Mar'19 **Ennore LNG Import Terminal**

Rs 5,150 Cr #Mar'19

Major Projects (>Rs 100 Crores) amounting to Rs. 11,000 Crores (Only equity portion of Ennore Considered) completed*

Major projects (> Rs 100 Crores) of Rs 76,000 Crores under implementation [Includes Rs. 5463 Crores against IOC's 9th round CGD Standalone Projects]

Major projects (>100 Crores) with envisaged Investments ~ Rs 32,550 Crores approved in 2018-19



Major Projects under Implementation



Refineries

Fuel Quality Upgradation Project - Barauni Refinery

> Rs 1,774 Cr #Oct'19

Facilities at Gujarat Refinery & Dumad for Koyali-Ahmednagar- Solapur Pipeline

Rs 906 Cr #Oct'20 Fuel Quality Upgradation Project - Gujarat Refinery

> Rs 1,315 Cr #Jun'19

Ethylene Glycol Project - Paradip Refinery

> Rs 5,654 Cr #Oct'20

INDMAX Project at-Bongaigaon Refinery

Rs 2,582 Cr #Nov'19 Rs 16,338 Cr #Feb'20/ Aug'21

BS-VI Projects - Refineries

NCU expansion & revamp of MEG & BEU unit

Rs 1,636 Cr #Aug'20 Off-gas to Ethanol using Lanzatech Technology – Panipat Refinery

> Rs 598 Cr #Feb'20

2G Ethanol plant - Panipat Refinery

> Rs 909 Cr #Jan'21

AVU Expansion- Barauni (6 to 9 MMTPA)

Rs 3,398 Cr #Jul'21

Rs 36,865 Crore in Major Projects (>100 Crores)



Major Projects under Implementation



Pipelines

Ennore -Trichy - Madurai LPG Pipeline

Rs 711 C

#Jun'20

Paradip Hyderabad Pipeline Project

> ks 3,338 Cr #Aug'20

Augmentation of Paradip – Haldia – Durgapur LPG Pipeline and its extension up to Patna and Muzaffarpur

> Rs 3,042 Cr #Dec'20

Jaipur – Panipat Naphtha Pipeline along with augmentation of Koyali-Sanganer Pipeline, KSPL

> Rs 887 Cr #Jun'19

Koyali - Ahmednagar -Solapur Pipeline Project Rs 1945 Cr

#Aug'21

Ennore – Thiruvallur – Bengaluru – Puducherry – Nagapattinam – Madurai – Tuticorin NG Pipeline

> Rs 6,025 Cr #Feb'21

Branch Pipeline from Patna to Motihari and Baitalpur on Barauni– Kanpur Pipeline

> Rs 664 Cr #Feb'20

30" Crude Oil Pipeline in H-B section of PHBPL & Conversion of 18" twin Pipelines in H-B section from Crude to Product and Gas service

> Rs 3,696 Cr #Jun'21

Augmentation of Mathura Tundla pipeline and its extension for hook-up with Barauni-Kanpur Pipeline at Gawria T Point

> Rs 676 Cr #Dec'21

Paradip-Somnathpur-Haldia Pipeline

Rs 1,297 Cr #Oct'21 Rs 24,155 Crores in Major Projects (>100 Crores)





Major Projects under Implementation



Marketing

Grass root POL Terminal at Malkapur, Hyderabad Rs 611 Cr #May'22 Grass Root POL Terminal at Motihari, Bihar
Rs 522 Cr
#Mar'21

LPG Import Terminal & Jetty at Cochin, Kerala

Rs 714 Cr

Augmentation of LPG Import Terminal at Kandla, Gujarat (0.6 MMTPA to 2.5 MMTPA) Rs 588 Cr

LPG Import Facility at Paradip, Odisha
Rs 690 Cr
#Oct'20





Rs 9,571 Crores in Major Projects (>100 Crores)





Moving Forward



60 MMTPA West coast refinery

Commercialization of R&D

Brownfield expansions - 28 MMTPA plus by 2030

Consolidating Core Business

Increasing pipeline and import capacity; widening product mix

Enhanced customer connect thru digital initiatives

Cost leadership thru business process transformation

> Scaling up Renewable **Energy Projects**

Digital Transformation Initiatives

Expanding footprints in attractive overseas geographies

Building Natural gas import and transportation capacity

> **Accelerating** Extended **Business**

Raising Upstream **Integration Ratio** from (5.4% - 12% by 29-30)

Petrochemical Capacity addition with expanding product portfolio

Bio-Fuel forays Waste-to-Energy 2G/3G Ethanol **Bio CNG**

Alternative Energy Research, Hydrogen, Fuel Cells and 3rd **Generation Biofuels**

... to continue to be India's flagship company

Getting Future Ready







Vigilance Excellence Award' by the Hon'ble President of India





luman Resource Management

FIPI - Human Resource Company of the Year





CSR Activities



Skill Development

- Training programs through NSDCs across the country
- Skill Development Institute,
 Bhubaneshwar



- AOD Hospital, Digboi
- Swarna Jayanti Samudayik Hospital, Mathura
- IndianOil Aarogyam, MMUs at3 refinery locations



Sanitation

- Toilets in Schools/ Community
Centers

Jal-Jeevan: Clean Drinking Water

Bore-wells & Hand pumps in identified villages



Education

- ICTM-IOC, Bhubaneshwar
- IndianOil Vidushi, BBSR & Noida
- IndianOil Gyanodaya Scholarships
- School Infrastructure

Assistive Devices to Divyangjans

In 21 states across the India





IndianOil Vidushi: A flagship CSR project





46 of the 56 girls coached at IndianOil Vidushi Centres in Bhubaneswar and Noida - cleared JEE Mains examination





Turnover

Turnover (Rs. crore)

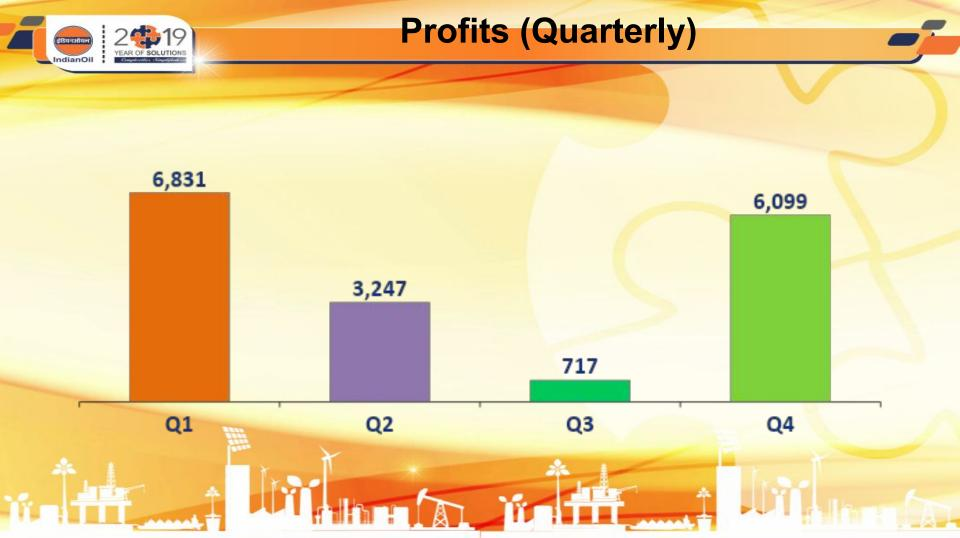
Rs. crore

Particular	2017-1 8	2018-1 9	Var (%)
Petroleum	449648	543,862	21.0%
Petrochemicals	17163	20,180	17.6%
Gas (Inc. Upstream sales)	6103	7,947	30.2%
Exports	24486	24,231	-1.0%
Turnover	497400	596,220	19.9%
Other Revenue including subsidy	9028	9,704	7.5%
Income from Operations	506428	605,924	19.6%

Q-4 19.9% 142689 Q-4 134524 Q-3 157740 Q-3 129370 Q-2 Q-2 148320 109436 Q-1 Q-1 147471 124070 2017 18 Variance: Rs. 6,338 cr 2018-19

Price Variation: Rs. 92,482 crore







Profitability for the year



Key Indicators (Rs. crore)

	2017-18	2018-19			
Net Profit/ (Loss)	21,346	16,894			
Major Reasons Contributing to the decrease in Profit:					
Inventory Gains/ (Loss) - Gross	6,795	4,172	•		
Foreign Exchange Gain / (Loss)	304	(1,503)	4		
(Provision)/ Write-back of Tax Disputes	2,814	1,155	•		
One-time Provision for SABF	-	(1,267)	-		
Provision for Taxes	(11,218)	(8,233)	1		

Deviations in Annual Profit from Previous Year

Decrease by Rs. 4,452 crore

Decrease by Rs. 2,623 crore

Decrease by Rs. 1,807 crore

Decrease by Rs. 1,659 crore

Decrease by Rs. 1,267 crore

Increase by Rs. 2,985 crore



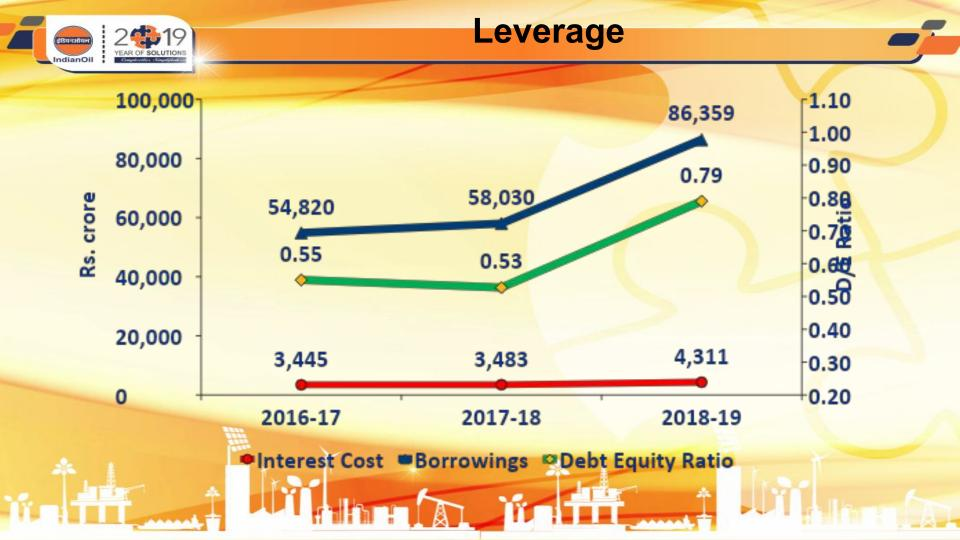
Under-Recoveries

Rs. crore

Parameter	2016-17	2017-18	2018-19
Under-Recovery on SKO	5,149	3,196	4,110
Claims thru DBTL – LPG	6,265	10,627	15,638
Total	11,414	13,823	19,748

All under-rec

eries are fully compensated.





Contribution to Exchequer



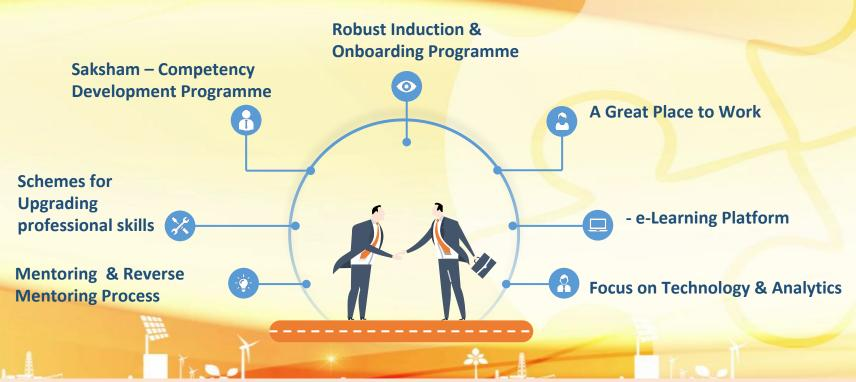




Evolving Human Capital



Driver – Leveraging People's Potential & Motivating Millennials



Enhancing Productivity and Infusing fresh Ideas

Encouraging Millonials ~ 40% of the total Officer Strongth



Our Superstars





And earlier in April 2018 at CWG



Accolades in the Asian Games (Sept' 18)

- Mr. Rohan Bopanna and Mr. Divij Sharan
 Gold medal in Tennis Men doubles
- Mr Aman Saini Silver medal in Archery
- Ms. Manika Batra Bronze medal in mixed doubles in TT
- Mr. A Sharath Kamal Bronze medal in team & mixed doubles events in TT
- Mr Manav Thakkar bronze medal in TT team Championship
 - Mr Simranjeet Singh & Mr Krishan Pathak
 - part of the bronze winning Hockey team







Looking Ahead







Marketing Rs 15,000 **Crores**

CGD Rs 6,000 **Crores**

AESD/E&P /BD Rs 25,000 **Crores**

Pipelines Rs 40,000 Crores

> Refineries Rs 1,00,000 Crores

PC Rs 30,000 **Crores**

~Rs. 2,15,000 Crore CAPEX envisaged during 2019 to 2024