

Indian Oil Corporation Limited

Investor Presentation
June 2017

Indian Oil Corporation: The Future of India Energy



Strong Support from the Government of India

- Maharatna Company; Gol Control: 57.34%
- Government nominated Directors on IOC Board
- Contribution to exchequer of INR 1,79,014 Cr in FY17



Largest Refiner in the Country

- 11 refineries with 80.7 MMTPA Capacity
- 35% of Domestic Refining Capacity



Pan-India Pipeline Infrastructure

Leading Market Share

Across Portfolio

- 12,700+ km pipelines for crude oil and products with a total capacity of 93.7 MMTPA
- 48% share in crude and product pipeline (by length)



- 45.1% petroleum market share in FY17 with over 46,500 touch points



Integrated Operations Across the entire Energy Value Chain

- 2nd largest domestic player in Petrochemicals
- E&P: 8 domestic and 9 overseas blocks



Strong Focus on Innovation Through R&D and Alternate Energy Sources

- Overall 554 patents as on 31.03.2017
- New focus on Alternate and Renewable Energy (Wind, Solar, Biofuels, Nuclear)



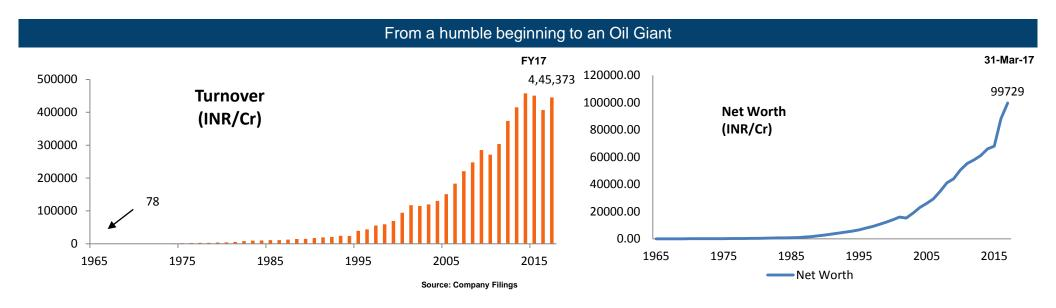
Driven by a Management Team That has Delivered Results

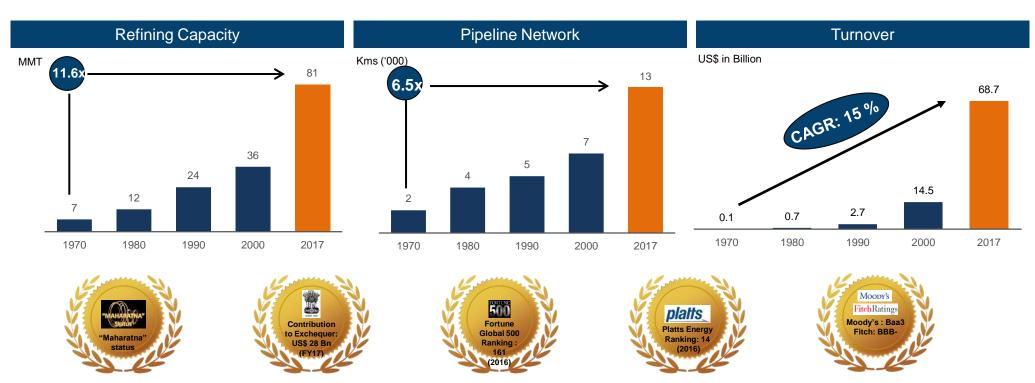
- Consistent growth and profitability
 - o FY11-FY17 Revenue CAGR: 6.59%
 - Debt / Equity of 0.55x (as on Mar 31, 2017)



Our Journey at a Glance







Well Poised to Leverage Strong Industry Dynamics

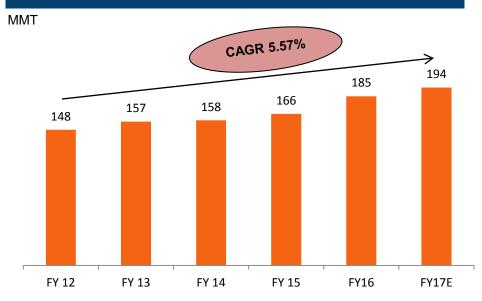


India is Among the World's Fastest Growing Economies

GDP Growth	2015	2016	2017 P	2018 P
India	7.9%	6.8%	7.2%	7.7%
China	6.9%	6.7%	6.6%	6.2%
ASEAN-5	4.8%	4.9%	5.0%	5.2%
Brazil	(3.8%)	(3.6%)	0.2%	1.7%
Russia	(2.8%)	(0.2%)	1.4%	1.4%

Source: IMF World Economic Outlook, April 2017 (GDP at constant Prices) ASEAN-5: Indonesia, Malaysia, Philippines, Thailand & Vietnam

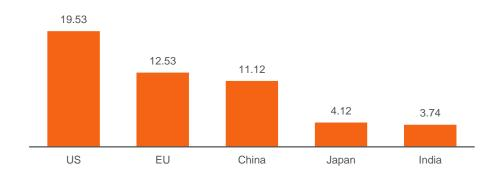
Oil Consumption Trends Have Been Rising Marginally...



Source: Petroleum Planning and Analysis Cell, Ministry of Petroleum and Natural Gas, Govt. of India.

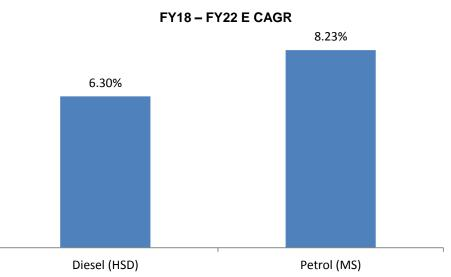
Low per Capita Oil Consumption Represents an Underpenetrated Opportunity...

Consumption in million barrel per day



Source: CIA World Fact book (2014 & 2015 Est.).-as per website on 30 May 2017

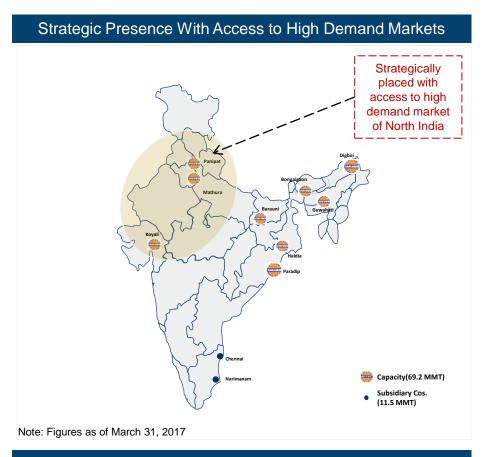
...With Strong Growth in Consumption Across Key Products



Note: HSD: High Speed Diesel and MS: Motor Spirit Source: Petroleum Planning and Analysis Cell

IOC - The Largest Refiner in India



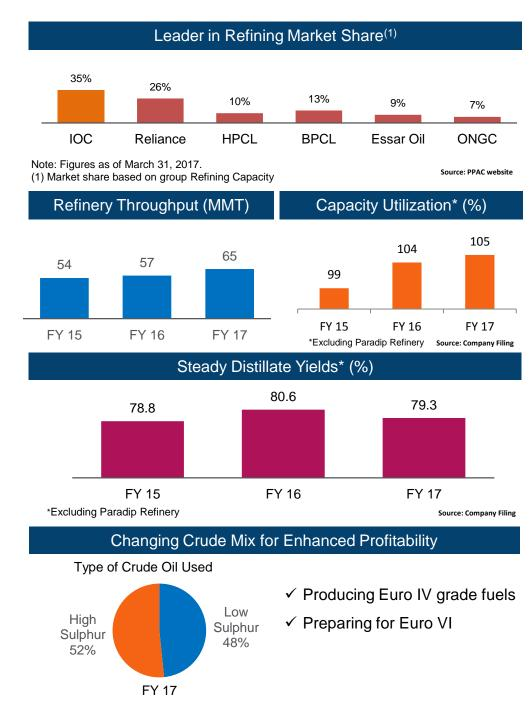


Importing Crude from Across the Globe



Total crude oil import: 63.79 MMT (including 7.74 MMT for CPCL)

Figures for FYE 2017 Source: Company Filing



Note: All figures for the year ended March 31 of the respective years.

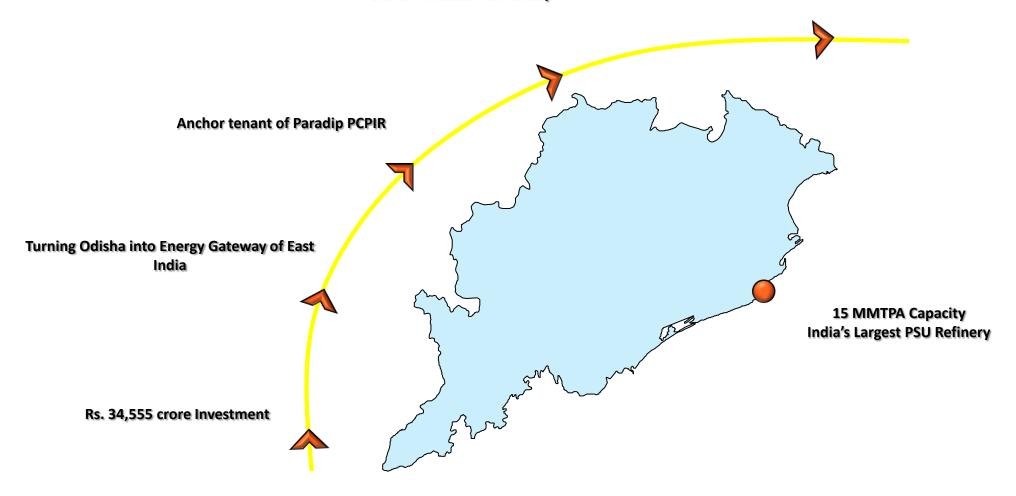
Source: Company Filing

Paradip Refinery – Modern Marvel



Further Downstream Projects in Odisha

700 KTA PP Plant: Petchem Initiation at Paradip



<u>Paradip Refinery Project – Salient Features</u>



Paradip Refinery: Augmenting IOC's Capacity

- Capacity: 15 MMPTA
- One of the most modern refineries:
 - 100% HS including 40% Heavy
 - Nelson Complexity Factor 12.2

Product Slate :

- MS 25%, HSD 38%, ATF/SKO 13%, LPG 5%, Petcoke 8%
- Distillate Yield 81%
 - Even with high percentage of heavy crudes
- Energy Index 50 MBN
 - Among the best in the industry

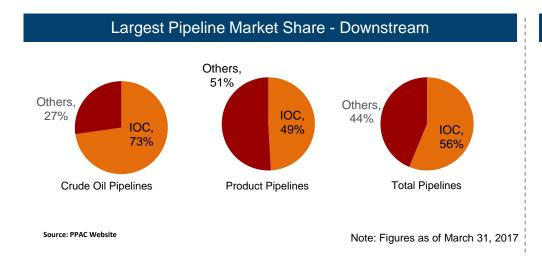
INDMAX Unit

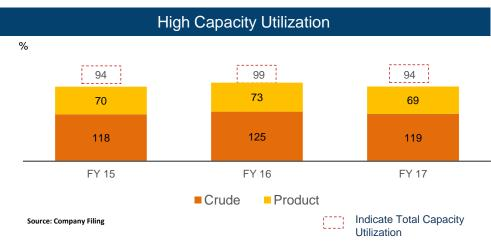


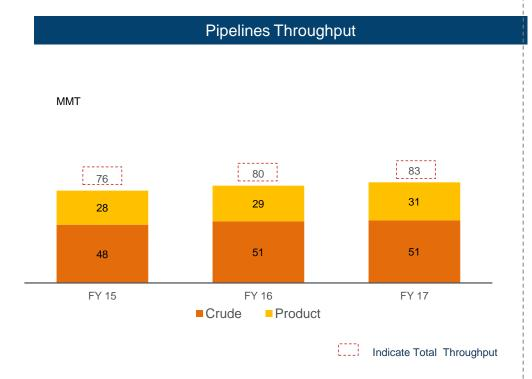


Unparalleled Network of Cross Country Pipelines









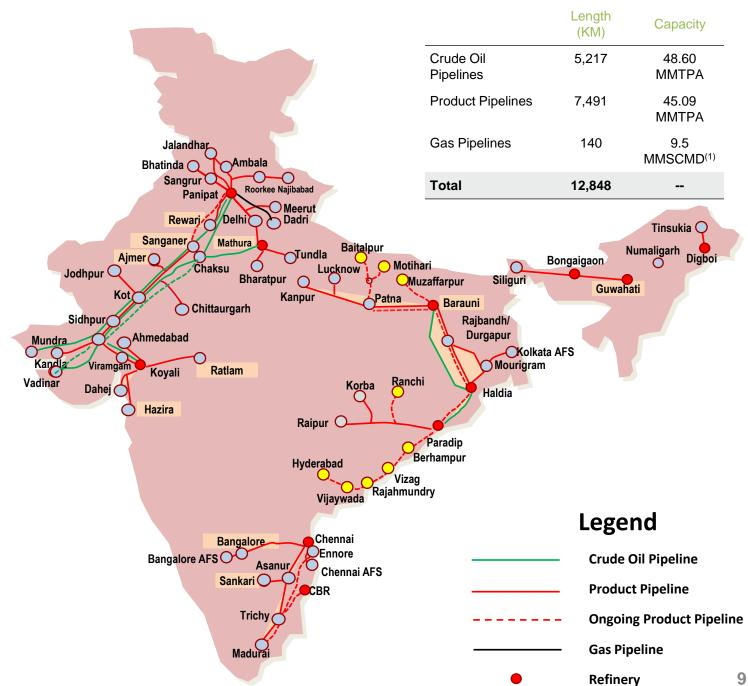
Steady Revenue Stream with healthy EBITDA





Extensive Network of Cross Country Pipelines



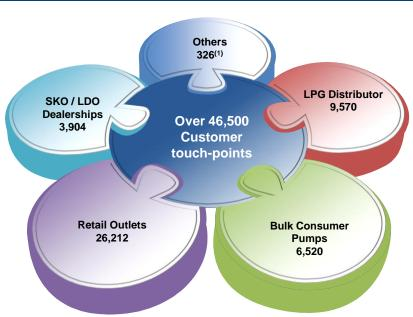


Marketing: Reach in Every Part of the Country



Source: Company Filing





All figures for the year ended March 31, 2017

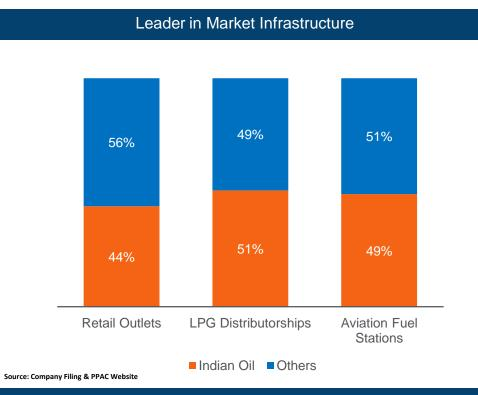
Source: Company Filing

Other Key Highlights

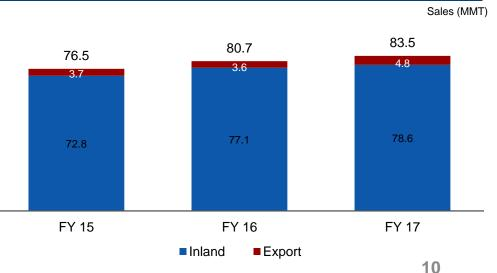
Rural Thrust and Penetration	✓ 7,051 Kisan Sevak Kendras (KSK)
LPG	✓ Supply to over 99 million households
Petroleum Product Market Share	✓ 45.1% share in petroleum products

Note: (1) Others includes Aviation Fuel Stations, Terminals, Depots and LPG Bottling Plants.

Source: Company Filing

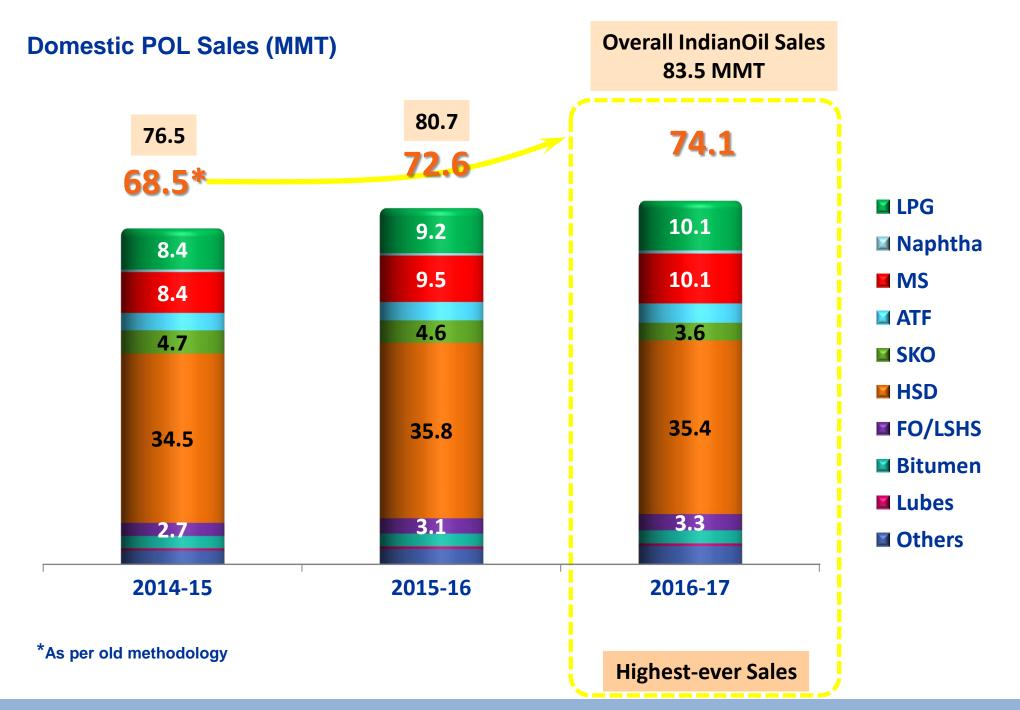






Unparallel Sales





Maintaining Leadership with 45.1% Market Share

Diversified Customer Base & Renowned Brands



Diversified Products & Brands

Branded Products

























Kisan Seva Kendra outlets for extending rural reach









Diversified Customer Base



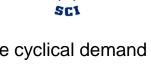


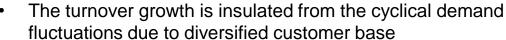










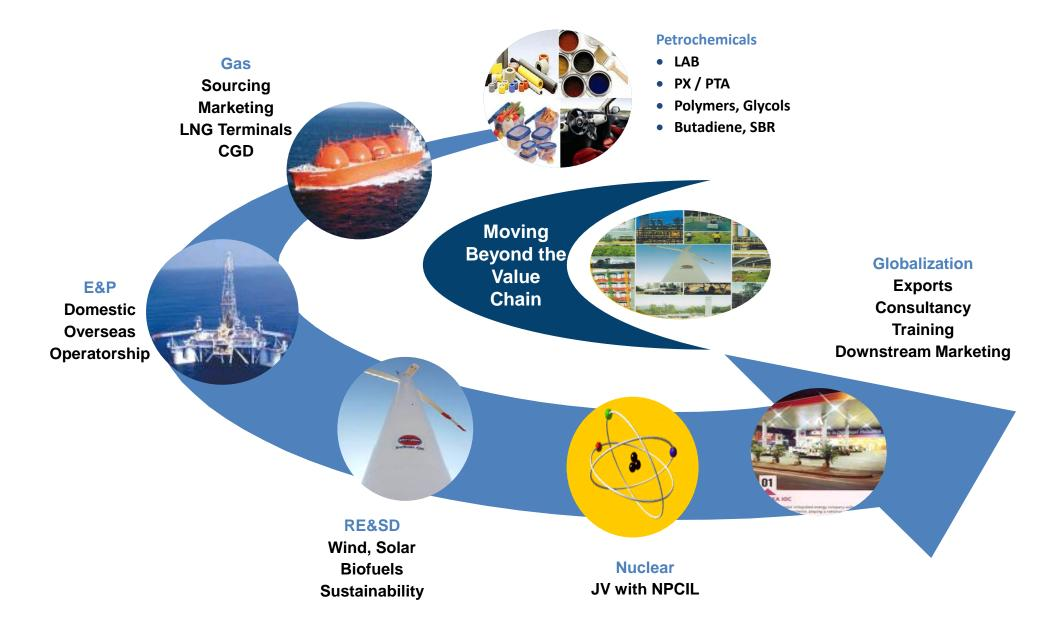




Retail Outlet at Boat house

Moving Beyond the Traditional Value Chain



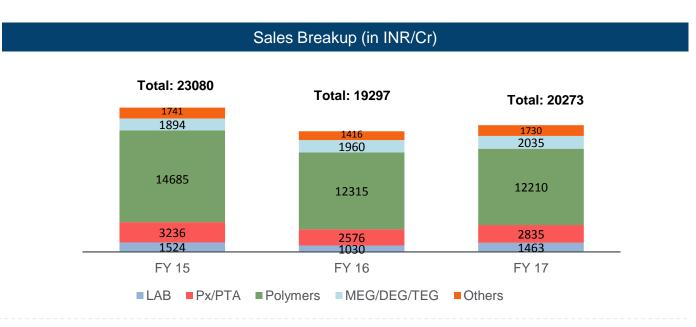


One of the Leading Producer of Petrochemical Products

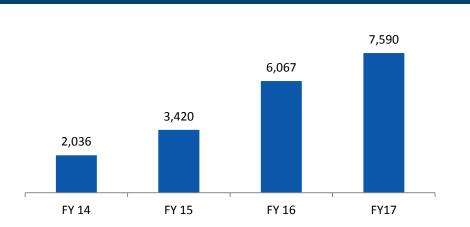


Capacity

Project	Capacity (MT)	Capex (US\$mn)
Guajarat LAB	120,000	175
Styrene Butadiene Rubber Plant	120 KTA	150
Panipat Px / PTA	553,000	508
Panipat Naphtha Cracker	1,460,000	2337
		Source: Company Filing



EBITDA (in INR/Cr)





Source: Company Filing

Backward Integration Through E&P

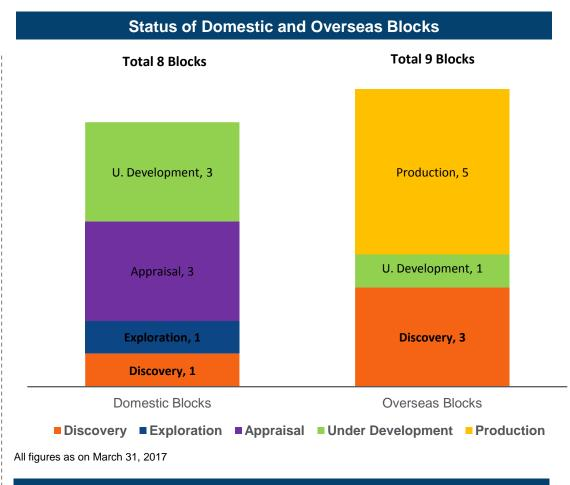


IOC: E&P Capabilities

- Stake in 17 exploration blocks
- 8 Domestic blocks
 - With ONGC / OIL / GAIL / GSPC
 - Including 2 Coal Bed Methane blocks with ONGC (20% participating interest)
- 9 International blocks
 - Libya (1), Yemen (1), Nigeria (1), Gabon (1),
 Venezuela (1), USA (1), Canada (1) and
 Russia (2)



A view of the drilling site at IOC Khambat 1



Recent Developments on E&P

- Increasing Equity Oil and Gas Production.
- New Asset
 - Taken stakes in Vankor and Taas Yuryakh (Roseneft's Russian Assets). Both are producing Assets.

Russian Asset Acquisition





Reserves	331 MMT
Production	21 MMTPA
Consortium Stake	23.9%
IndianOil Stake	8%

Taas: Tomorrow's Star

Reserves	196 MMT
Production	1 MMTPA
Peak Envisaged	5 MMTPA
Consortium Stake	29.9%
IndianOil Stake	10%

Investment Approval for \$1.23 billion



<u>Taas</u>

US\$ 408 million invested (till 31.03.2017)

Vankor

US\$ 598 million invested (till 31.03.2017)

Diversified Across Geographies and Energy Sources



Geographical Diversification

IndianOil Mauritius Ltd. (IOML) (100% Stake)

- Aviation, terminal & retail business
- 24,000 MT Storage
 Terminal
- Market Share: 24%



Diversification Across Sources





- JV for City Gas Distribution with presence in 9 Cities
- 5 MMTPA LNG import, storage and regassification terminal under construction at Ennore (Near Chennai)
- Ennore –Tuticorin Pipeline (1175 km)

Lanka IOC Plc.

(75.1% Stake)

- Storage, terminal & retail business
- 200 retail outlets
- Market Share 43.5%







- Wind 167.60 installed capacity
- 21 MW plant at Gujarat;
- 48.3 MW plant at AP
- 72.3 MW plant at Rajasthan

IOC Middle East FZE (100% Stake)

Marketing of Lubes





- 6000+ solar PV systems installed at Retail Outlets. Total installed capacity 24 MW (Mar'17).
- Other installed Solar PV capacity is 20 MW

Strong Focus on Research and Development



Focus on Products & Technology

INDMAX

 Technology developed to maximize light distillates from refinery residue

Indane NANOCUT LPG

- Hi-therm LPG based metal cutting gas
- Improved efficiency and safety standards

LanzaTech

Collaborations

Diesel Hydro treating

 Commercialized 1.2 MMTPA grass-root DHDT facility in Bongaigaon

Railroad Oils

 1st in India to introduce multigrade railroad oil to Indian Railways - significant fuel and oil savings Game-changing technology for Conversion of CO₂ to value added products

Naphtha Isomerization Retrofitting of Bongaigaon refinery for producing Euro-III/ IV motor spirit

Marine Oils

 One of six companies to develop "OEM Approved Marine Technology Equipment"

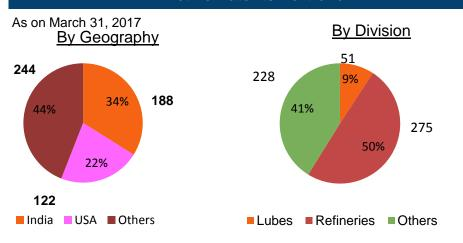
VITO
vision on technolog

Fuel Efficient Engine Oils

 Commercialization of R&D developed fuel efficient engine oil for gasoline & diesel car

Hot Rolling Oils Commercialization of R&D developed energy efficient hot rolling oil in association with RDCIS in steel plants Conversion of Carbon dioxide to chemicals

Active Patents Portfolio



Total Patents: 554

Investments in Research & Development

Indalin: Technology for conversion of naphtha to light olefins, LPG & aromatic rich gasoline; feasibility under study

Delayed Coking: Thermal cracking technology for conversion of long/short residue to distillates. Partnership with Engineers India Limited

Octamax: Technology for dimerization of cracked C4 to high octane (RON) component for Euro IV/V gasoline

FCC Catalyst Additives: CO - Combustion promoter, Coke Reduction Additive, Residue Upgradation Additive for bottom Upgradation

DHDS / DHDT Catalysts: Demonstrated at CPCL for ULSD in 2009. Partnership with Sud-Chemie India Limited (SCIL)

Vegetable Oil co-processing in DHDT: Successful technology demonstrated in 2013 including demetallation of vegetable oil

INDMAX – A New Era



INDMAX: INDane MAXimization



IndianOil R&D's "Make In India" Initiative

Indigenously developed technology to bridge India's LPG Deficit

Over 2 times LPG yield over regular FCC

Flexibility to cater to Seasonal Demand: LPG/ MS/ HSD Mode

High Octane MS (97-98 RON) production

R&D Prowess



Technology Commercialisation

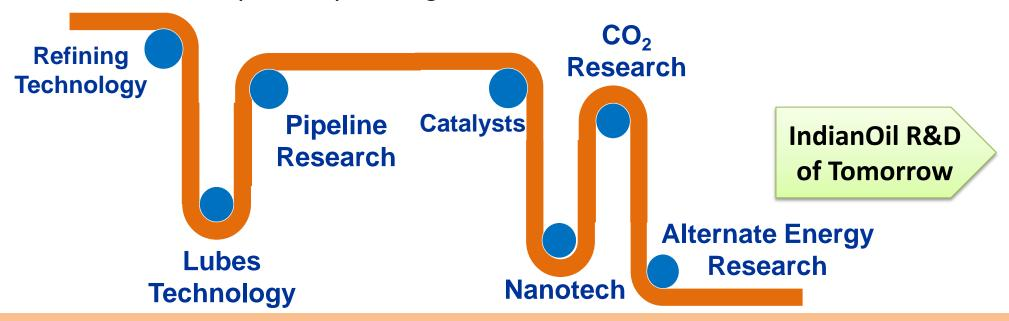


at Guwahati Refinery

Indigenous In-Line Pipeline
Inspection Tool



2nd R&D Campus – Upscaling Thrust Areas



New generation of Lead Acid Battery trials underway

Investing In Future Growth



Major Ongoing Projects

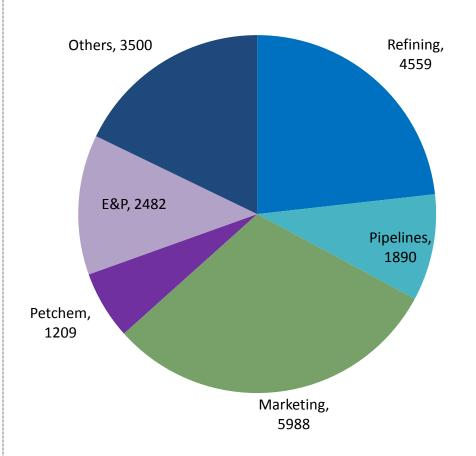
Project	Estimated Cost (Rs Crore)
Polypropylene unit at Paradip	3,150
Coker at Haldia	3,076
BS-VI Projects	15,411
INDMAX unit at Bongaigaon	2,582
Paradip-Hyderabad Pipeline	2,321

Major approved Capex Plans

Project	Estimated Cost (Rs Crore)
Ennore – Tuticorin Natural Gas Pipeline	4,497
Koyali – Ahmednagar – Solapur Pipeline	1,967
Phase – IV of Retail Automation	1,338
Haldia Barauni Product Pipeline	1,038

Planned Capital Expenditure Outlay (2017-18)

(INR/Cr.)



Capex planned for 2017-18, approx INR 19,628 Cr

Experienced Management Team & GOI Ownership and Support



Management Team



Sanjiv Singh
Chairman
35+ Year Experience

- Handled all aspects of refining activities.
 Previously headed the refinery division. Also worked with centre for High technology and with Nigeria Petroleum National Company.
- · Chemical engineer from IIT Roorkee



A K Sharma

Director (Finance)

32+ Year Experience

- Handled various assignments in finance functions.
 Was at the forefront of treasury operations to raise
 funds for IOC. Credited for issuing the first ever
 foreign currency bonds of IndianOil in the
 international market.
- Chartered Accountant (CA) by profession. Also possesses law degree.



Verghese Cherian

Director (HR)

32+ Year Experience

- Possesses a rich and comprehensive experience in human resource discipline in various positions at IndianOil. Also headed IIPM, an apex training centre of IndianOil
- Post graduate in Social Work (MSW).



Anish Agarwal

Director (Pipelines)

36+ Year Experience

- Has held various important portfolios in Pipelines, and has worked in various disciplines like operations, maintenance, engineering services, projects, etc.
- Electronics engineer from Punjab Engineering college and Executive MBA from MDI, Gurgaon.



B S Canth

Director (Marketing)
32+ Year Experience

- Has held several key portfolios including sales, operations, human resources etc. Has made significant contribution as a member of Retail Advisory Committee.
- PG in Personal Management & Industrial Relations and a Law graduate.



G K Satish

Director (Planning &

Business Development)

30+ Year Experience

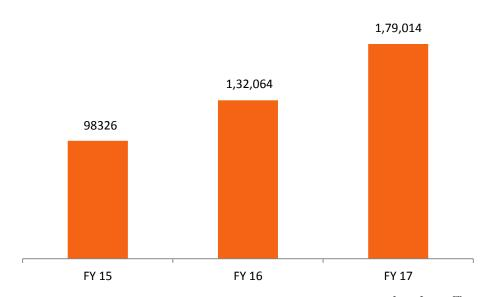
- Has experience in varied areas of business including International Trade, Business Development, Natural Gas, Marketing Operations, Logistics and Human Resources.
- A Graduate in Mechanical Engineering from the NIT Surat, and a Post-Graduate in Management from MDI, Gurgaon.



Dr. SSV Ramakumar *Director (R&D)* 30+ Year Experience

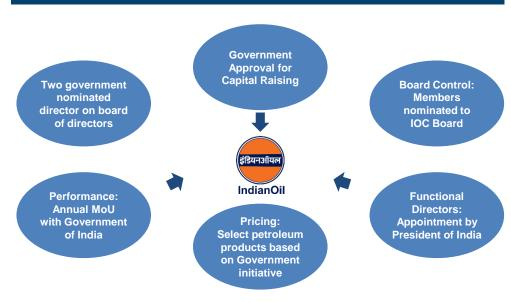
- Has three decades of R&D experience in downstream hydrocarbons sector, notably in the areas of refinery process research streams
- A doctorate in Chemistry from IIT-Roorkee

Contribution to Exchequer (in INR/Cr)



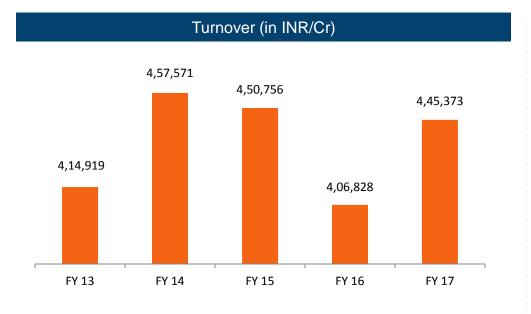
Source: Company Filing

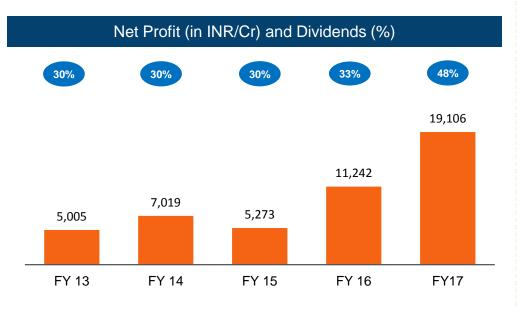
Strong Support From the Government of India

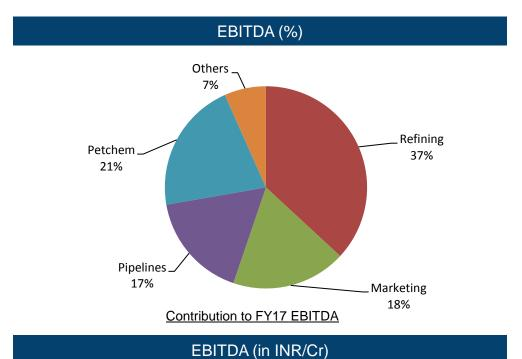


Our Differentiators: Strong Financials









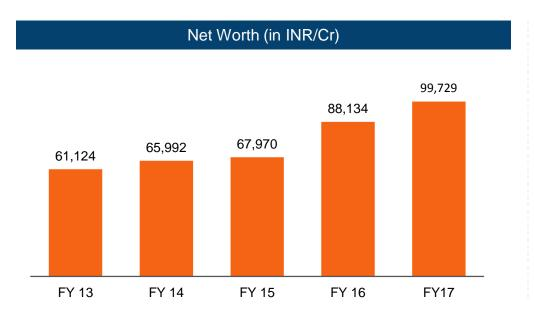


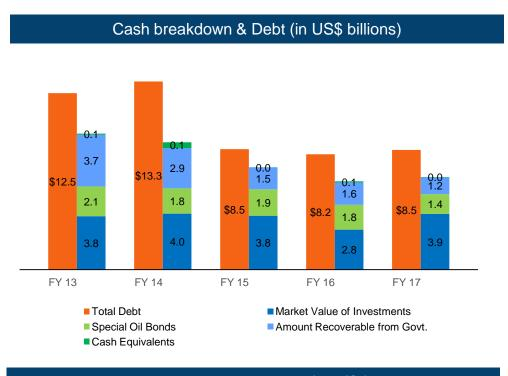
Exchange Rate 1USD= INR 64.8550 Dividend Payout Ratio (% of PAT)

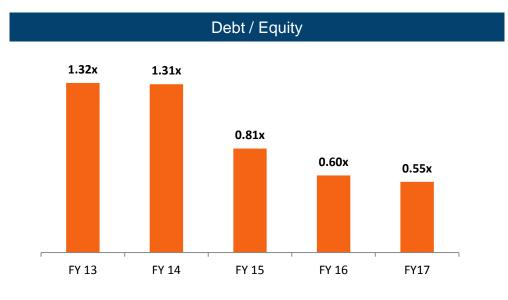
Source: All figures Company Filing

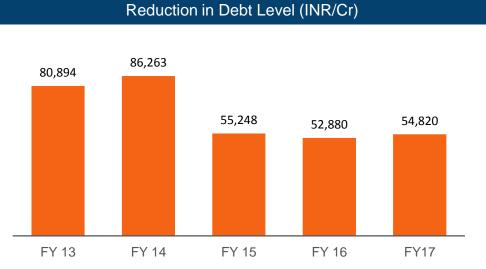
Our Differentiators: Strong Financials











Conclusion



India's Largest Oil Company

...Focused on Creating Shareholder Value

- Largest Refiner in the Country
- Pan-India Pipeline Infrastructure
- Leading Market Share Across the Portfolio
- Integrated Operations Across the entire Energy Value Chain
- Strong Focus on Innovation Through R&D and Alternate Energy Sources
- Driven by a Management Team That has Delivered Results
- With Strong Support from the Government of India

Key Risk Factors



• Fluctuations in commodity prices (e.g. crude oil)

Fluctuation in exchange rates (INR – US\$)

• Fluctuations in global petroleum product prices