



Indian Oil Corporation Limited

FY 2020-21

Indian Oil Corporation: The Future of India Energy

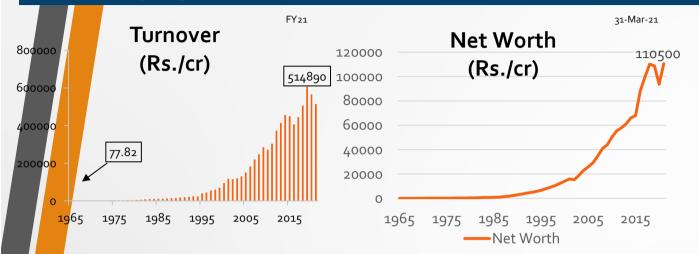


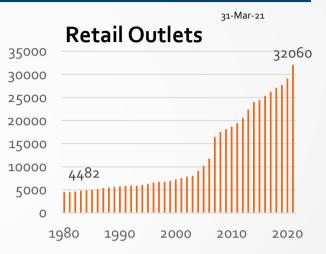


Our Journey at a Glance



From a humble beginning to an Oil Giant





Pipeline Network Refining Capacity Turnover US\$ in Billion Kms ('ooo) 11.6x 81 15 7.5 69.4 CAGR: 14% 7 36 5 24 12.7 12 2 7 2.4 0.6 0.1 1980 1970 1990 2000 2021 1980 1970 1980 1970 1990 2000 2021 1990 2000 2021 Moody's platts **Fitch**Ratings ortune Contribution Global 500 Platts Energy Moody's : Baa3 to Exchequer Ranking Fitch: BBE Ranking: 19 Maharatna US\$ 32 Bn statu Note: IOC is ranked 19th as per Platt Global Energy Company Rankings 2020. IOC is ranked 151 amongst Fortune Global 500 Companies (2020).

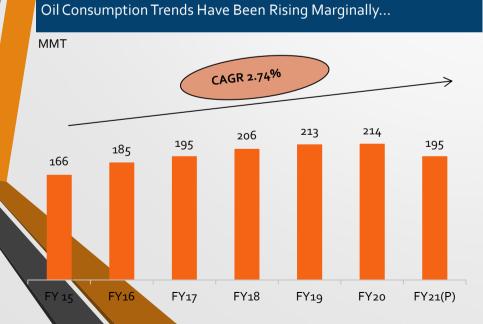
Well Poised to Leverage Strong Industry Dynamics



India is Among the World's Fastest Growing Economies

GDP Growth	2019	2020	2021 P	2022 P
India	4.0%	-8.0%	12.5%	6.9%
China	5.8%	2.3%	8.4%	5.6%
ASEAN-5	4.8%	-3.4%	4.9%	6.1%
Brazil	1.4%	-4.1%	3.7%	2.6%
Russia	2.0%	-3.1%	3.8%	3.8%

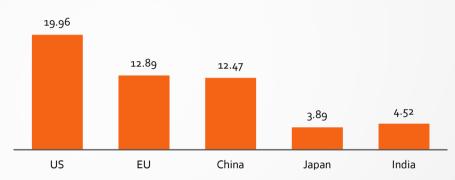
Source: IMF World Economic Outlook update April 2021 (Real GDP Growth)



Source: Petroleum Planning and Analysis Cell, Ministry of Petroleum and Natural Gas, Govt. of India.

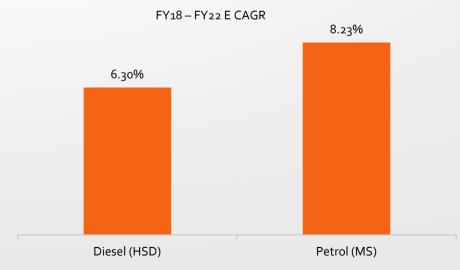
Low per Capita Oil Consumption Represents an Underpenetrated Opportunity...





Source: CIA World Fact book (2015 Est, 2016 Est. & 2017 Est.).-as per website on 21 May 2021

...With Strong Growth in Consumption Across Key Products



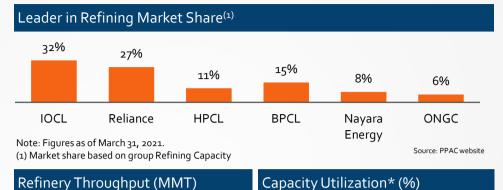
Note: HSD: High Speed Diesel and MS: Motor Spirit Source: Petroleum Planning and Analysis Cell

IOC - The Largest Refiner in India



Strategic Presence With Access to High Demand Markets Strategically placed with access to high demand market of North India Capacity (69.7 MMT) Subsidiary Cos. (11.5 MMT) Note: Figures as of March 31, 2021 Importing Crude from Across the Globe

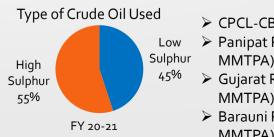








Changing Crude Mix for Enhanced Profitability



- CPCL-CBR new refinery (9 MMTPA)
- Panipat Refinery Expansion (15 to 25 MMTPA)
- Gujarat Refinery Expansion (13.7 to 18 MMTPA)
- Barauni Refinery Expansion (6 to 9 MMTPA)

Note: All figures for the year ended March 31 of the respective years.

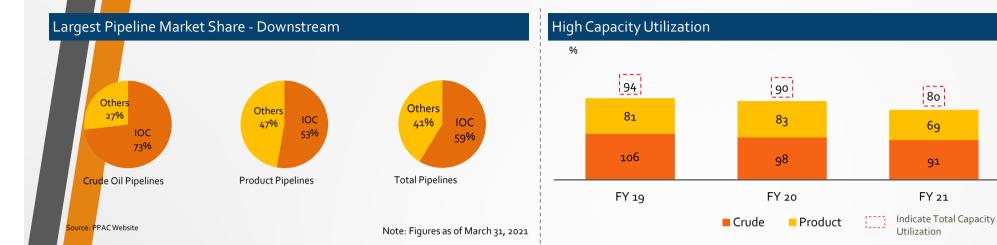
Championing Clean fuels



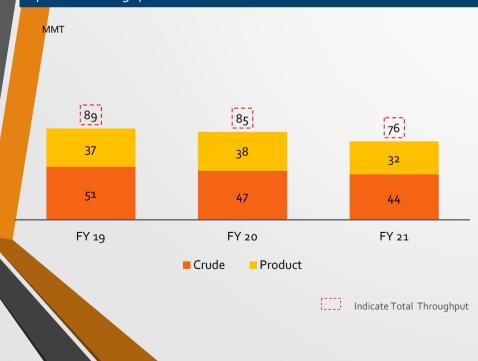


Unparalleled Network of Cross Country Pipelines

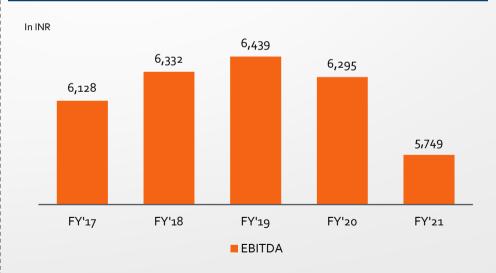




Pipelines Throughput



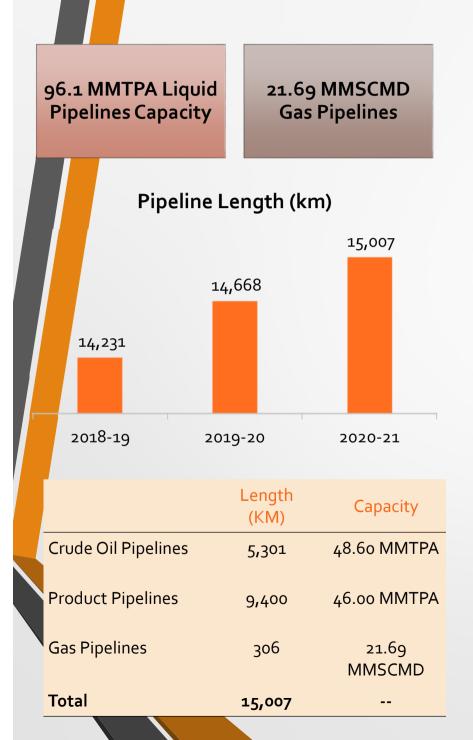
Steady Revenue Stream with healthy Pipeline EBITDA



All annual figures for the year ended March 31 of the respective years.

Network Expansion



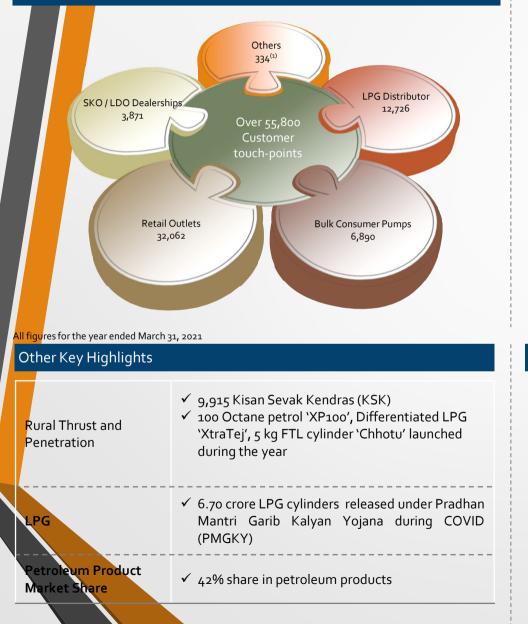


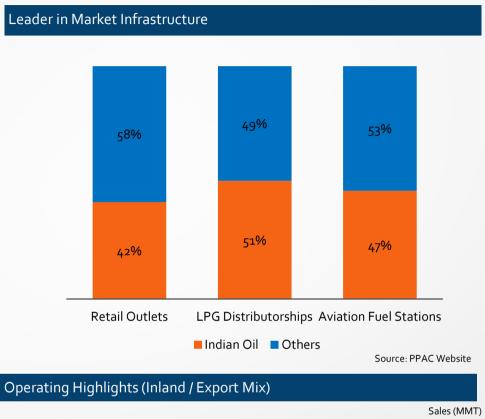
- 339 Kms added in the Network, achieved 15000 Kms of pipeline length
- CGD Work on GAs awarded to IOCL under-way
- Commissioning of 143 Kms section of Ramnathpuram Tuticorin Section of 1444 Km Ennore-Thiruvallur-Bangaluru-Puducherry-Nagapattinam-Madurai-Tuticorin (ETBPNMT) NG Pipeline
- Construction initiated on 2809 Km long cross country Kandla Gorakhpur LPG pipeline

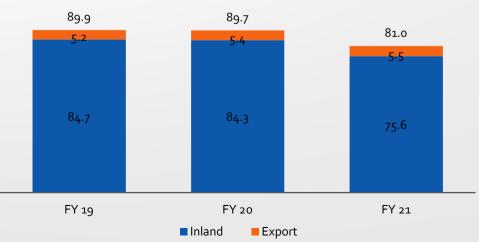
Marketing: Reach in Every Part of the Country











Note: (1) Others includes Aviation Fuel Stations, Terminals, Depots and LPG Bottling Plants.

Ensuring Availability and inclusive growth

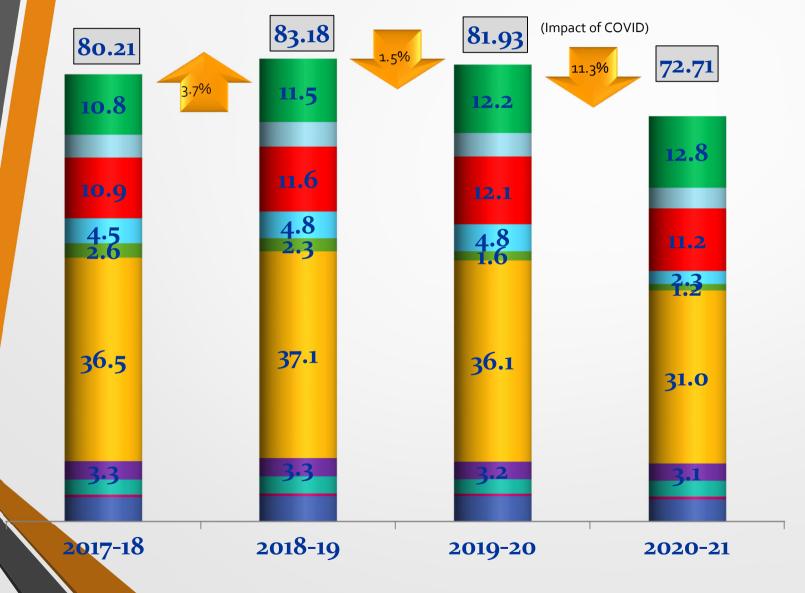




Fuelling India's Growth



Domestic POL Sales (MMT)



LPG
Naptha
MS
MS
ATF
SKO
SKO
HSD
HSD
FO/LSHS
Bitumen
Lubes
Others

Moving Beyond the Traditional Value Chain

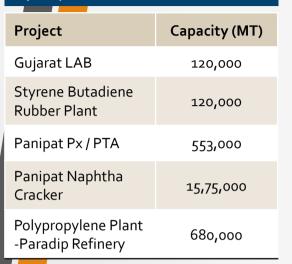




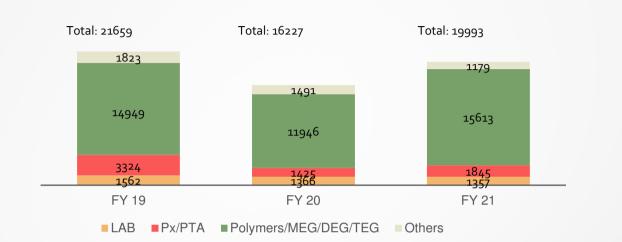
One of the Leading Producer of Petrochemical Products



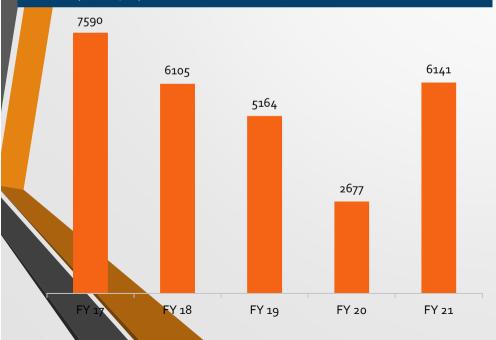
Capacity



Sales Breakup (in INR/Cr)



EBITDA (in INR/Cr)





Upstream Portfolio

0.00





Production

4.26

<mark>8.8</mark>6



2017-18 2018-19 2019-20 2020-21

- Discovery
- Exploration
- Appraisal
- Under Development
- Production

Research & Development



New avenues of collaboration

 SolPed International-Israel | BARC | L&T | SAIL | ONGC

Cutting-edge solutions

• Lubes | Catalysts | Additives | Petchem| Polymers | 2G/3G Bio-fuels | Hydrogen

1165 Active patents [as on 31.03.2021]

- 1294 patents filed till 31.03.2021
- 180 patents granted in 2020-21

FIPI INNOVATOR OF THE YEAR

Clarivate South and South East Asia Innovation Award 2020

Commercial demonstration of Eco-friendly Plastic to Fuel (IndEcoP₂F) technology –

(Conversion of waste plastic at Digboi Refinery with 95.4 wt% plastic to fuel conversion) IOC-R&D existing campus got Platinum Rated Green Campus certificate from Indian Green Building Council (IGBR)

EBMS transportation in all product evacuation lines of Mathura established and implemented Intent to seed Hydrogen Mobility by commoditizing surplus quantities of hydrogen at Gujarat Refinery (for hydrogen dispensing facility for fuel cell buses) Reducing import dependence through Biofuels



Awarded 1103 LoIs for Compressed Bio Gas (CBG)

Marketing of CBG taking place from 11 plants through 18 Retail outlets in 5 states

• More than 900 MT CBG sold in 2020-21

Biodiesel from Used Cooking Oil (UCO)

• 22 LOIs issued with potential of 22 crore liters per annum of biodiesel supply

Ethanol blending in MS increased to 5.95% from 4.4% achieved during previous year



Diversified Across Geographies and Energy Sources



Geographical Diversification

IndianOil Mauritius Ltd. (IOML) (100%

Stake)

 Aviation, terminal & retail business

 27,335 MT Storage Terminal

Lanka IOC Plc. (75.12% Stake)

IOC Middle

East FZE

(100%)

Stake)

Auto fuel, Bunkering,
 Lubricants and
 Bitumen business
 207 retail outlets

• 235 Servo Shops



Marketing of Lubes



Diversification Across Sources



 length) completed upto FY 2020-21.
 IndianOil's CGD JVs provided ~60000 Domestic PNG connections in 20-21

Wind & Solar Power

Electric Mobility

Al-Air Battery Technology

 IOC Phinergy Pvt Ltd, a JV formed with Israel's Phinergy to work on Al-Air Battery Technology.

• 18300+ Retail Outlets Solarized.

Wind – 170 MW installed capacity

In Standalone GAs -Laying of Steel PL

network of 5,800 Inch-km (600 km.

• Other Solar capacity is 60 MW

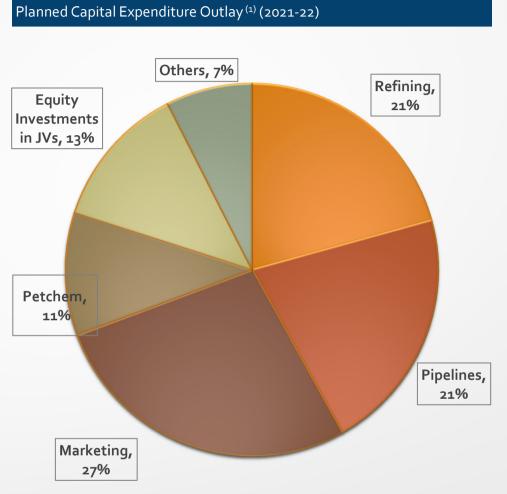
- 257 EV charging Stations
- 29 Battery Swapping Stations

Figures for the year ended March 31,2021

Investing In Future Growth



Major Ongoing Projects	
Project	Estimated Cost (Rs Crore)
Panipat Refinery from 15 MMTPA to 25 MMTPA (Inclusive of Petchem - Rs. 3250 Cr)	32,946
Gujarat Refinery Exp (13.7 MMTPA to 18 MMTPA) (Incl of Petchem - Rs. 3309 Cr)	18,936
Barauni Refinery Expansion from 6.0 to 9.0 MMTPA (Incl of Petchem- Rs. 1920 Cr)	14,810
PX-PTA Complex at Paradip Refinery	13,805
Ennore - Thiruvallur - Bengaluru - Puducherry - Nagapattinam - Madurai - Tuticorin Natural Gas Pipeline	6,025
Ethylene Glycol Project (MEG) - Paradip	5,654
30" Crude Oil Pipeline in H-B section of PHBPL & Conversion of 18" twin Pipelines in H-B section from Crude to Product and Gas service	3,696
Naphtha Cracker and PX-PTA Expansion Project at Panipat Refiney	2,851
City Gas Distribution Projects (17 standalone GAs)	13870

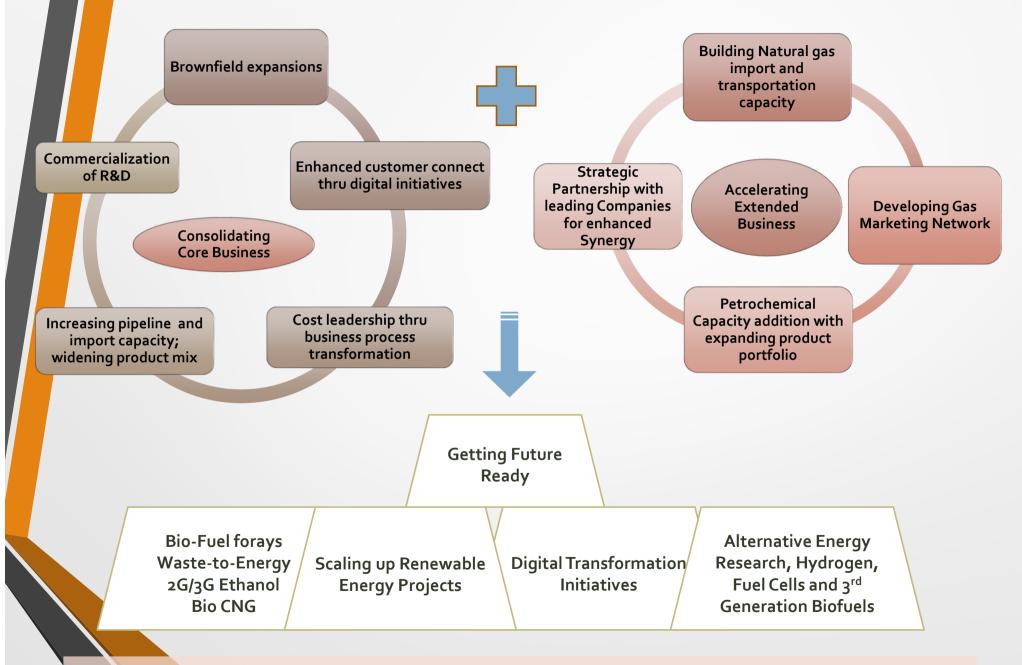


Capex planned for Major Projects 2021-22, approx INR 24,119 Cr

(1) Additional Rs.4428 Cr planned for small projects.

Moving Forward

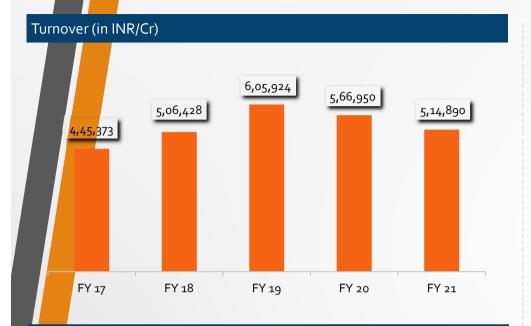




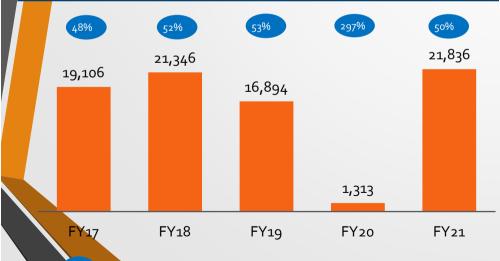
... to continue to be India's flagship company

Our Differentiators: Strong Financials

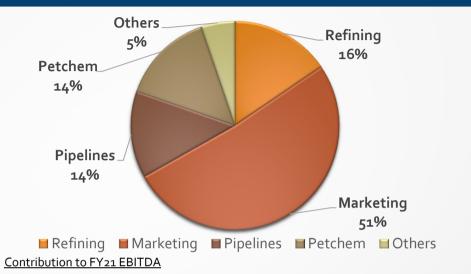




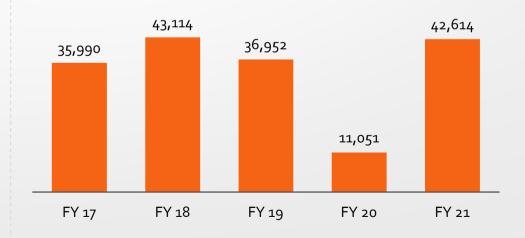
Net Profit (in INR/Cr) and Dividends (%)



EBITDA (%)



EBITDA (in INR/Cr)

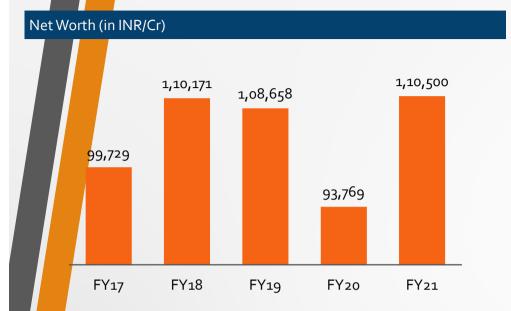


Dividend Payout Ratio (% of PAT)

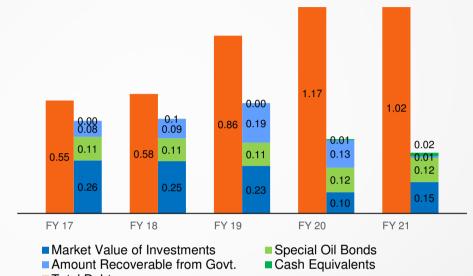
Note: Fall in crude prices in Mar'20 due to Covid-19 pandemic led to extraordinary inventory loss in FY'20

Our Differentiators: Strong Financials



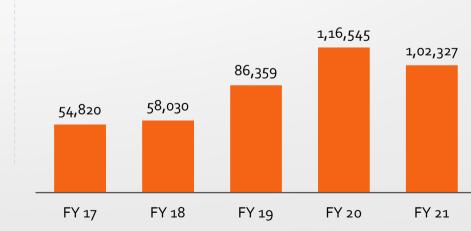


Cash breakdown & Debt (in INR/Trillion)



Total Debt

Debt Level (INR/Cr)



Debt / Equity



