REF: IOC/BGR/ENV/MSQ/MoEF&CC/2017-18/01 Date: 20.12.2017

The Chief Conservator of Forests

Regional Office, North East Region Ministry of Environment & Forests & Climate Change Law-U-SIB, Lumbatngen, Near M.T.C. Workshop,

Shillong - 793021

Subject: Half yearly Report for the period of 1st April 2017 to 30th September 2017 for MS Quality Improvement Project

Dear Sir,

With reference to above, we are enclosing the Six Monthly Report for the period of **30**th **September 2017** for your kind perusal. The reports are being sent as per EIA Rules, 2006 on the "Environmental Clearances" issued by MoEF&CC to Bongaigaon Refinery, (BGR) for "MS Quality Improvement Project".

Thanking you,

Yours faithfully,

(A.Basumatary) DGM (HSE)

Copy to:

- 1. Member Secretary, Pollution Control Board, Assam Bamunimaidam, Guwahati 781 021
- Zonal Officer, Central Pollution Control Board Eastern Zonal Office, 'TUM-SIR', Lower Motinagar, Near Fire Brigade H.Q., Shillong – 793014

Half yearly Report for MS Quality Improvement Project

(1st April 2017 to 30th September 2017)



Submitted by:

Indian Oil Corporation Limited
Bongaigaon Refinery

P.O: Dhaligaon District: Chirang. Assam

Compliance Status w.r.t. Env. Clearance of MS Quality Improvement Project

Six Monthly Status Report for the period (1st April 2017 to 30th September 2017)

Environmental Clearance for "MS Quality Improvement Project (Light Naphtha Isomerisation using existing Xylene Isomerisation unit)" at Dhaligaon, Chirang, Assam by M/s Bongaigaon Refinery & Petrochemicals Ltd. vide MoEF letter No. J.11011/1171/2007-IA-II (I) dated 5/02/2008.

Project was commissioned in September, 2011

SI. No	Conditions	Status		
1.	General conditions and Compliance status of MS Quality improvement Project. Annexure- A			
2.	Six monthly Stack Monitoring/ Air Quality Data	Furnished in Appendix-A1		
3.	Six monthly effluent discharged Quality	Furnished in Appendix-A2		
4.	Tree Plantation Data	Furnished in Appendix-A3		
5.	Additional Information	Furnished in Appendix-A4		
6.	Fugitive Emission Data Furnished in Appendix-A			
7.	Annual return of hazardous waste	Furnished in Appendix-A6(a)		
8.	Authorization from PCBA under Hazardous Waste (Management, Handling and Transboundary Movement Rules 2008)	Furnished in Appendix-A6(b)		
9.	Details of Waste water treatment and disposal system	Furnished in Appendix-A7		
10.	Quarterly Noise Survey Report.	Furnished in Appendix-A8		
11.	Status of Rainwater Harvesting	Furnished in Appendix-A9		
12.	Screen Shot of IOCL Website upload of report	Furnished in Appendix-A10		
13.	Organ gram of HSE Department	Furnished in Appendix-A11		
14.	Gazette Notification of BGR Quality Control laboratory (QC Lab) approval under Environment (Protection) Act	Furnished in Appendix-A12		
15.	Employees Occupational Heath Check up Status	Furnished in Appendix-A13		
16.	Flare system.	Furnished in Appendix-A14		

SI No	Specific Conditions	Compliance Status		
i	The company shall comply with new standards/norms that are being proposed by the CPCB for petrochemical plants and refineries.			
ii	The company shall comply with all the stipulations of environmental clearance issued vide File No. – 11011/375/2006-IA.II (I) dated 22 nd March, 2007.	BGR had advertised "Public Notice" in three local news papers that are widely circulated in the region namely "The Assam Tribune" English daily, "Asomiya Pratidin" an Assamese daily & "Sanseyari Bodosa" a Bodo daily on 26th February, 2008		
iii	The process emissions (SO2, NOx, HC, VOCs and Benzene) from various units shall conform to the standards prescribed by the Assam State Pollution Control Board from time to time. At no time, the emission levels shall go beyond the stipulated standards. In the event of failure of pollution control system(s) adopted by the unit, the unit shall be immediately put out of operation and shall not be restarted until the desired efficiency has been achieved.	Detailed Engineering for the project was carried out considering the revised standards / norms for Oil Refinery and conditions /guidelines issued by SPCB. Environment control facilities are being installed to achieve the stipulated standards.		
iv	The improvement project shall be through the retrofitting of existing xylenes fractionation, Isomerisation and parex units and within the existing land.	The improvement project is only through the retrofitting of existing Xylene Fractionation, Isomerisation and Parex units and within the existing land.		
v	Quarterly monitoring of fugitive emissions shall be carried out as per the guidelines of CPCB by fugitive emission detectors (GMI Leak Surveyor) and reports shall be submitted to the Ministry's regional office at Shillong.	Quarterly monitoring of fugitive emissions is carried out. The quarterly reports for the period of 1 st April 2017 to 30 th September 2017 are attached as Appendix –A5		
vi	For control of fugitive emission all unsaturated hydro carbon will be routed to the flare system and the flare system shall be designed for smoke less burning.	Taken care during implementation of the project.		
vii	The company shall strictly follow all the recommendation mentioned in the charter on corporate responsibility for environmental protection (CREP).	The company followed all the recommendation mentioned in the charter on Corporate Responsibility for Environmental Protection (CREP) prior to coming of the Revised Standards applicable to refinery for Environment Protection.		
viii	Occupational health surveillance of worker shall be done on a regular basis and records maintained as per the Factory Act.	Already in compliance. The quarterly reports for the period of 1 st April 2017 to 30 th September 2017 are attached as Appendix –A13		

SI. No.	Specific Conditions	Compliance Status
ix	Greenbelt shall be developed to mitigate the effect of fugitive emission all around the plant in a minimum 30% plant area in consultation with DFO as per CPCB guidelines.	Greenbelt is already existed. More than 33% of plant area is having green cover. Tree Census has been carried out through DFO Chirang District in 2013 where 84545 Nos. of grown up trees were enumerated. The company is planting around 2000 nos. of tree every year as a part of its corporate MOU. In the year 2017-18, till 30th September BGR has planted 29400 nos. of trees
x	The Company shall make the suitable arrangement for disposal of catalyst waste and alumina balls. The report of waste disposal shall be submitted to Ministry's Regional Office at Shillong.	Complied Please refer Appendix-A6(a)
xi	The Company shall take necessary measures to prevent fire hazards, containing oil spill and soil remediation as needed. At place of ground flaring, the overhead flaring stack with knockout drums shall be installed to minimize gaseous emissions during flaring.	Complied
xii	To prevent fire and explosion at Oil and Gas facility, potential ignition sources should be kept to a minimum and adequate separation distance between potential ignition sources and flammable material shall be in place.	All necessary precautions are in place as per OISD Guidelines

B. General Conditions

	General Conditions	
S. No.	General Conditions	Compliance status
-	The project authorities must strictly adhere to the stipulations made by the concerned State Pollution Control Board (SPCB) and the State Government and any other statuary body.	Taken care during implementation of the project.
ii ii	No further expansion or modification in the project shall be carried without prior approval of the Ministry of Environment and Forests. In case of deviations or alternations in the project proposal from those submitted to the Ministry for clearance, a fresh reference shall be made to the Ministry.	Noted
iii	At no time, the emissions should go beyond the prescribed standards. In the event of failure of any pollution control system, the respective well site should be immediately put out of operation and should not be restarted until the desired efficiency has been achieved. Provision of adequate height of stack attached to DG sets & flare is to be done.	Taken care during implementation of the project. Emission data for the period of 1 st April 2017 to 30 th September 2017 are attached as Appendix –A1. No additional DG set was installed for the project.
iv	treated so as to conform to the standards	Vaste water disposal system designed to conform to this norm. Detail of Waste water treatment and disposal system is attached as Appendix-A7 . Treated Effluent and discharge water quality from refinery is attached as Appendix-A2

S. No.	General Conditions	Compliance status
V	The overall noise levels in and around the premises shall be limited within the prescribed standards (75 dBA) by providing noise control measures including acoustic hoods, silencers, enclosures etc. on all sources of noise generation. The ambient noise levels should conform to the standards prescribed under EPA Rules, 1989 viz. 75 dBA (day time) and 70 dBA (night time).	Taken care during implementation of the project. Quarterly Noise Survey is being carried out regularly. Quarterly Reports for the period of 1st April 2017 to 30th September 2017 are attached as Appendix –A9.
vi	The project authorities must strictly comply with the provisions made in Manufacture, Storage and Import of Hazardous Chemicals Rules 1989 as amended in 2000 for handling of hazardous chemicals etc. Necessary approvals from Chief Controller of Explosives must be obtained before commission of the expansion project, if required. Requisite Onsite and Off-site Disaster Management Plans will be prepared and implemented.	Complied Authorization under Hazardous Waste (Management, Handling and Transboundary Movement Rules 2008) obtained from PCBA and valid up to 28 th February 2019. Copy attached as Appendix –A6(b)
vii	Disposal of hazardous wastes shall be as per the Hazardous Wastes (Management and Handling) Rules, 2003. Authorization from the State Pollution Control Board must be obtained for collections / treatment/storage/ disposal of hazardous wastes.	Complied. Authorization from PCBA for Hazardous Waste (Management, Handling and Transboundary Movement Rules 2008) is attached as Appendix –A6(b)
viii	The project authorities will provide adequate funds as non-recurring and recurring expenditure to implement the conditions stipulated by the Ministry of Environment and Forests as well as the State Government along with the implementation schedule for all the conditions stipulated herein. The funds so provided should not be diverted for any other purposes.	Sufficient fund is being made available at the time of implementation and operational phase of the project.
ix	The company shall develop rain water harvesting structures to harvest the runoff water for recharge of ground water.	16 nos. of Rooftop Rainwater Harvesting Projects has been implemented covering roof area of around 17440 SQM having potential volume of rainwater harvesting around 46727M³. The harvested rainwater for ground water recharge is through recharge pits and recharge trench on the basis of technical details and guidelines from Central Ground Water Board; North Eastern Region, Guwahati. Details attached as Appendix –A9
Х	The stipulated conditions will be monitored by the concerned Regional Office of this Ministry /Central Pollution Control Board/State Pollution Control Board. A six monthly compliance report and the monitored data should be submitted to them regularly. It will also be displayed on the Website of the Company.	Complied

Sr. No.	General Conditions	Compliance status
xi	The Project Proponent should inform the public that the project has been accorded environmental clearance by the Ministry and copies of the clearance letter are available with the State Pollution Control Board/Committee and may also be seen at Website of the Ministry of Environment & Forests at http://www.envfor.nic.in. This should be advertised within seven days from the date of issue of the clearance letter at least in two local newspapers that are widely circulated in the region of which one shall be in the vernacular language of the locality concerned and a copy of the same should be forwarded to the concerned Regional office of this Ministry.	BGR had advertised "Public Notice" in three local news papers that are widely circulated in the region namely "The Assam Tribune" English daily, "Asomiya Pratidin" an Assamese daily & "Sanseyari Bodosa" a Bodo daily on 26 th February, 2008. The information is already submitted to statutory agencies.
xii	A separate environment management cell with full fledged laboratory facilities to carry out various management and monitoring functions shall be set up under the control of a Senior Executive.	BGR is having a separate environmental management cell of HSE department and full fledged laboratory to carry-out environment management and monitoring functions. Organogram of HSE Department is
		attached as Appendix-A11. BGR Quality Control laboratory (QC Lab) is NABL accredited and CPCB approved under Section 12& 13 of Environment (Protection) Act 1986 and notified in the Govt. of India Gazette no. 272 dated July 4, 2016 vide notification number Legal 42(3)/ 87 dated 7th March 2016. (Copy attached as Appendix-A12)
xiii	The project authorities shall inform the Regional Office as well as the Ministry, the date of financial closure and final approval of the project by the concerned authorities and the date of start of the project	Last capitalization date was 08/01/2015:

APPENDIX -A1

STACK MONITORING DATA: (1st April 2017 to 30th September 2017)

A. SO₂ Emission (mg/Nm³):

Stocke	Emission Std.	Observed value			
Stacks	Emission Std.	Min	Avg.	Max	
CDU-I		19	277	450	
CDU-II		20	309	448	
DCU-I		14.89	132.3	448.4	
DCU-II	1700	21.18	346.5	449.5	
СРР		13.65	272.7	449.9	
Reformer	 	4.83	12.41	101	
HO-1	0.5.	4.62	13.28	79.53	
Isomerisation	For F	2.28	12.43	75.67	
DHDT] "	3.32	22.16	152.1	
HGU]	0.5	5.034	249.7	
SRU		53.91	359.8	554	
GTG		23.84	55.96	228.1	

B. NO_X Emission (mg/Nm³):

Stacks	Funitacion Ctal	Observed value			
	Emission Std.	Min	Avg.	Max	
CDU-I		10	53	273	
CDU-II		14	108	447	
DCU-I		10.44	54.69	180.1	
DCU-II	350	7.25	33.46	89.57	
СРР		5.22	178.5	437.4	
Reformer	11 11	12.59	73.8	106.2	
HO-1	0. 0.	13.25	76.25	168.8	
Isomerisation	For	12.79	63.45	71.94	
DHDT		7	31.99	426.3	
HGU		8.9	31.86	414.3	
SRU			No Analyse	r	
GTG		15.85	41.77	254.3	

C. PM Emission (mg/Nm³)

Stacks	Funitagion Ctal	Observed value			
	Emission Std.	Min	Avg.	Max	
CDU-I		0.2	7.0	32	
CDU-II		0.7	4.3	35	
DCU-I		0.02	4.6	32	
DCU-II		0.8	2.8	35	
CPP	100	0.01	15.5	72	
Reformer	п "	0.2	1.3	14.2	
HO-1/2	o ဗ	0.3	8.4	31	
Isomerisation	For F.G.	0.01	3.1	56	
DHDT	고	0.1	2.7	42.0	
HGU		0.1	1.6	46.3	
SRU		0.03	23.3	82.7	
GTG] [0.02	5.7	47.2	

STACK MONITORING DATA: (1st April 2017 to 30th September 2017)

D. CO Emission (mg/Nm³)

_	Emission	Observed value			
Stacks	Std.	Min	Avg.	Max	
CDU-I		1.3	18.4	93	
CDU-II		0.3	23.3	90	
DCU-I		1.3	18.3	89	
DCU-II		0.1	19.7	92	
СРР	200	0.1	28.1	89	
Reformer	1 11 11	0.7	20.1	41.4	
HO-1/2		2.5	20	78	
ISOMERISATION	For	1.2	19.9	71	
DHDT		0.3	31.6	90.5	
HGU		0.6	12.8	77.0	
SRU		0.02	6.8	72.7	
GTG		3.5	4.6	6.0	

E. Ni + V Emission (mg/Nm³):

Stacks	Emission	Observed value			
Stacks	Std.	Min	Avg.	Max	
CDU-I		BDL	BDL	BDL	
CDU-II		BDL	BDL	BDL	
DCU-I		BDL	BDL	BDL	
DCU-II		BDL	BDL	BDL	
СРР		BDL	BDL	BDL	
Reformer	Ö	BDL	BDL	BDL	
HO-1/2		BDL	BDL	BDL	
ISOMERISATION	For	BDL	BDL	BDL	
DHDT		BDL	BDL	BDL	
HGU		BDL	BDL	BDL	
SRU		BDL	BDL	BDL	
GTG		BDL	BDL	BDL	

AMBIENT AIR QUALITY AROUND BGR COMPLEX (Average of monthly sample Schedule – VII) (1st April 2017 to 30th September 2017)

	Station	Continuous Monitoring Station	Near Tube Well No.14	Near LPG Bottling plant	Rural Health Centre	Bartala Rail Gate	Near TW No.7 in Township
1	SO ₂ (Std. 50/80 μg/m	³)					
	Min	1.6	4.5	4.5	4.5	4.5	BDL
	Average	15.2	4.5	4.6	4.62	5.4	BDL
	Max	59.9	4.5	4.8	4.8	6.5	BDL
	No. of observation	Continuous	52	52	52	52	52
2	NO ₂ (Std. 40/80 μg/m	³)					
	Min	9.0	9.2	9.2	9.2	10.2	9.5
	Average	9.1	14.5	14.0	14.0	14.3	15.3
	Max	11.5	18.0	18.0	18.0	18.0	17.0
	No. of observation	Continuous	52	52	52	52	52
3	PM-10 (Std. 60/100 μ	g/m³)					
	Min	29.2	10.0	8.0	12.0	12.0	10.0
	Average	29.7	39.6	40.8	43.1	45.1	39.2
	Max	33.7	58.0	58.0	60.0	62.0	58.0
	No. of observation	Continuous	52	52	52	52	52
4	PM-2.5 (Std. 40/60 μς	J/m³)					
	Min	1.7	6.0	6.0	6.0	6.0	6.0
	Average	6.0	17.0	18.2	19.3	20.1	17.2
	Max	21.5	25.0	24.0	28.0	28.0	24.0
	No. of observation	Continuous	52	52	52	52	52
5	Ammonia (Std. 100/4	00 μg/m³)					
	Min	4.1	7.2	6.5	6.2	7.5	6.2
	Average	4.5	7.6	7.3	7.7	8.2	6.7
	Max	6.4	8.0	8.5	9.2	9.8	7.5
	No. of observation	Continuous	52	52	52	52	52
6	Pb (Std. 0.5/1.0 μg/m	³)			•	•	•
	Min		BDL	BDL	BDL	BDL	BDL
	Average		BDL	BDL	BDL	BDL	BDL
	Max		BDL	BDL	BDL	BDL	BDL
	No. of observation		52	52	52	52	52

7	Arsenic (As) (Std. 6 ng/m3)								
	Min		BDL	BDL	BDL	BDL	BDL		
	Average		BDL	BDL	BDL	BDL	BDL		
	Max		BDL	BDL	BDL	BDL	BDL		
	No. of observation		52	52	52	52	52		
8	Ni (Std. 20 ng/m3)								
	Min		BDL	BDL	BDL	BDL	BDL		
	Average		BDL	BDL	BDL	BDL	BDL		
	Max		BDL	BDL	BDL	BDL	BDL		
	No. of observation		52	52	52	52	52		
9	CO (Std. 2/4 mg/m3	3)					•		
	Min	0.02	BDL	BDL	BDL	BDL	BDL		
	Average	1.01	BDL	BDL	BDL	BDL	BDL		
	Max	3.93	BDL	BDL	BDL	BDL	BDL		
	No. of observation	Continuous	52	52	52	52	52		
10	Ozone (Std.100/180	µg/m³ for 8 hrs	/1 hr)						
	Min	9.5	8.0	6.0	6.0	8.0	6.0		
	Average	23.5	8.7	7.6	8.2	8.9	7.2		
	Max	43.7	10.0	10.0	10.0	10.0	8.0		
	No. of observation	Continuous	52	52	52	52	52		
11	Benzene (Std. 5 µg/	m³)							
	Min	0.02	BDL	BDL	BDL	BDL	BDL		
	Average	0.06	BDL	BDL	BDL	BDL	BDL		
	Max	0.16	BDL	BDL	BDL	BDL	BDL		
	No. of observation	Continuous	52	52	52	52	52		
12	Benzo (a) Pyrene (St	td. 1 ng/m³)		T	, ,				
	Min		BDL	BDL	BDL	BDL	BDL		
	Average		BDL	BDL	BDL	BDL	BDL		
	Max		BDL	BDL	BDL	BDL	BDL		
	No. of observation		52	52	52	52	52		

				A۷	erage	of Six	Station	าร				
Parameter	SO ₂	NO ₂	PM- 10	PM-2.5	NH ₃	Pb	As	Ni	Benzo (a) Pyrene	СО	С6Н6	О3
Unit	Jnit µg/m³ ng/m³ mg/m³ ,		μg	g/m³								
NAAQ Std. 2009	50/ 80	40/ 80	60/ 100	40/ 60	100/ 400	0.5/ 1.0	Max 6	Max 20	Max 1	2/4	Max 5	100/ 180
Min	1.6	9.0	8.0	1.7	4.1	BDL	BDL	BDL	BDL	0.02	0.02	6.00
Average	6.9	13.5	39.6	16.3	7.0	BDL	BDL	BDL	BDL	1.01	0.06	10.68
Max	59.9	18.0	62.0	28.0	9.8	BDL	BDL	BDL	BDL	3.93	0.16	43.70

APPENDIX-A2

Effluent Discharged (Figure in M³/Hr):(1st April 2017 to 30th September 2017)

Α	Industrial Effluent M³/Hr	180.4
В	Domestic Effluent from BGR Township M³/Hr	50.8
С	Total Effluent Treated (A + B) M³/Hr	231.2
D	Treated Effluent Reused M³/Hr	226.8
Е	Effluent Discharged M³/Hr	4.3
F	M ³ of Effluent discharged for 1000 tons of Crude processed	16.13

1. Treated Effluent Quality

(1st April 2017 to 30th September 2017)

SI. No	Parameter	Std,2008	Min	Avg.	Max
1	p ^H value	6.0 - 8.5	6.5	7.2	8.5
2	Oil and Grease, mg/l	5.0	1.0	1.3	2.0
3	Bio-Chemical Oxygen Demand (3 Day at 27°C), mg/l	15.0	3.2	7.3	14.8
4	Chemical Oxygen Demand (COD), mg/l	125.0	40.0	65.2	100.0
5	Suspended solids, mg/l	20.0	3.0	6.0	15.0
6	Phenolic compounds (as C6H5OH), mg/l	0.35	0.01	0.04	80.0
7	Sulphide (as S), mg/l	0.50	0.11	0.21	0.40
8	CN mg/l	0.20	BDL	BDL	BDL
9	Ammonia as N, mg/l	15.0	0.70	1.18	1.80
10	TKN, mg/l	40.0	1.10	3.35	6.20
11	P, mg/l	3.0	0.22	0.60	0.80
12	Cr (Hexavalent), mg/l	0.10	-	BDL	-
13	Cr (Total), mg/l	2.0	-	BDL	-
14	Pb, mg/l	0.10	-	BDL	-
15	Hg, mg/l	0.01	-	BDL	-
16	Zn, mg/l	5.0	-	0.20	-
17	Ni, mg/l	1.0	-	BDL	-
18	Cu, mg/l	1.0	-	0.10	-
19	V, mg/l	0.20	-	BDL	-
20	Benzene, mg/l	0.10	-	BDL	-
21	Benzo (a) pyrene, mg/l	0.20	-	BDL	-

EFFLUENT QUALITY

2. Final Outlet (From the Complex) Effluent Quality

(1st April 2017 to 30th September 2017)

SI. No.	Parameter	Std 2008	Min	Avg.	Max
1	p ^H value	6.0 - 8.5	6.5	7.3	8.5
2	Oil and Grease, mg/l	5.0	1.0	1.6	2.4
3	Bio-Chemical Oxygen Demand (3 Days at 27° C), mg/l	15.0	3.6	7.5	14.2
4	Chemical Oxygen Demand (COD), mg/l	125.0	40.0	66.7	101.0
5	Suspended Solids, mg/l	20.0	3.0	5.2	12.0
6	Phenolic compounds (as C ₆ H ₅ OH), mg/l	0.35	0.01	0.06	0.25
7	Sulphide (as S), mg/l	0.50	0.06	0.27	0.48
8	CN, mg/l	0.20	BDL	BDL	BDL
9	Ammonia as N , mg/l	15.0	0.00	1.38	2.60
10	TKN, mg/l	40.0	0.00	3.80	7.90
11	P, mg/l	3.0	0.00	0.39	0.80
12	Cr (Hexavalent), mg/l	0.10	-	BDL	-
13	Cr (Total), mg/l	2.0	-	BDL	-
14	Pb, mg/l	0.10	-	BDL	-
15	Hg, mg/l	0.01	-	BDL	-
16	Zn, mg/l	5.0	-	BDL	-
17	Ni, mg/l	1.0	-	BDL	-
18	Cu, mg/l	1.0	-	BDL	-
19	V, mg/l	0.20	-	BDL	-
20	Benzene, mg/l	0.10	-	BDL	-
21	Benzo (a) pyrene, mg/l	0.20	-	BDL	-

APPENDIX - A3

Tree Plantation (1st April 2017 to 30th September 2017)

The entire area inside BGR covers with Greenery through massive plantation activities. Through massive plantation work and by giving protection to natural forest growth in side BGR premises, the entire area has become green. The entire plant area where processing plant facilities do not exist has a green cover. This helps in reduction of noise and air pollution level in one hand while on the other hand provides protection to ecological features of the area. The refinery has an excellent quality environment around its complex. Natural greenery can be seen all around the complex and in all seasons of the year.

Tree Census was done by Divisional Forest Office, Chirang. As per census, 84545 numbers of plants which include trees including shrubs, ocular estimated 33000 numbers bamboos in 1150 no. bamboo culms and also trees planted by BGR during 2003 to 2012.

During, 1st April 2017 to 30th September 2017 BGR has planted 29400 nos. of trees.





NEW GREEN BELT IN OLD DEBRIS YEARD

TOWNSHIP PLANTATION



TOWNSHIP PLANTATION

BIRHANGAON STATE DISPENSARYPLANTATION

APPENDIX - A 4

Additional Information (1st April 2017 to 30th September 2017)

Effluent reused during the period was around **98.13** % of the total effluent treated which includes plant effluent as well as BGR Township sewer.

Under the Leak Detection and Repair programme (LDAR), BGR is conducting quarterly Fugitive Emission Survey. During the period from 1st April 2017 to 30th September 2017, 23519 potential leaky points checked and 163 Leaky points detected and rectified. By following LDAR program in true spirit, the company could not only avoid potential loss of 100.96 MTA (approx.) of light Hydrocarbon to the atmosphere through fugitive sources but also able to keep healthy work environment in the plants.

To ensure work area quality and health of equipments, quarterly noise survey was conducted covering all the operating plants, control rooms and ambient surrounding the BGR. During 1st April 2017 to 30th September 2017, Noise Survey for two quarters of 2016 -17 has been completed and no abnormality was reported.

As a measure of Haz. Waste Management, M/s Balmer Lawrie & Co. Limited was awarded the contract of mechanized treatment of tank bottom sludge. Melting pit facility is available for recovering oil from oily sludge.

One old slurry thickener from Petrochemical section was converted to confined space bio-remediation reactor to treat oily sludge with help from IOCL-R&D. The process of bio-remediation started from July 2017 and at present per batch approximately 35 m³ of oily sludge is being processed.



BIO-REMEDIATION FACILITY

Further two more Rain Water Harvesting (Ground Water Recharging) schemes in BGR Township have been implemented during 2016-17.

APPENDIX -A5

Quarterly Fugitive emission Data 1st April 2017 to 30th September 2017





APPENDIX-A6 (a)



Haz Waste Return FORM-4 (2016-17).da

Annexure -A6 (b)

Authorization from PCBA for Hazardous Waste (Management, Handling and Transboundary Movement Rules 2008)



Consent under HW Rules 2008.pdf

APPENDIX-A7

Detail of Waste water treatment and disposal system.

EFFLUENT TREATMENT FACILITIES AT BONGAIGAON REFINERY

Bongaigaon Refinery has a separate Waste Water Treatment Plant (WWTP) for treating the wastewater generated from the Refinery and the Petrochemical sections separately. The treated water from the wastewater treatment plant is further taken to a Tertiary Treatment Plant (TTP). The tertiary treated water is reused for cooling water & Fire water make-up of the complex. Surplus effluent is discharged to Eco-park.

The Waste Water Treatment Plants and TTP have the following facilities:

(A) Refinery Wastewater Treatment Plant:

The refinery wastewater includes phenol, sulphide, oil and grease, etc. Oil may appear in waste water as free oil, emulsified oil and as a coating on suspended matter. The sanitary sewage coming from plant / Bongaigaon Refinery Township and canteen effluent, is also treated along with the effluent from the refinery WWTP.

The Refinery waste water treatment plant has the following facilities:

Primary (Physical) Treatment System Surge Ponds.

- ii. Tilted Plate Interceptors (TPI): For separation of free floating oil from effluent.

 iii. Dissolved Air Floatation Units (DAF), two no.: For removal of free & emulsified oil.
- iv. pH Adjustment Section: To maintain pH within required level.
 v. Chemical (Polyelectrolyte & Alum) Dosing Section: For coagulation and flocculation to reduce TSS.

(b) Secondary (Bio) Treatment Facilities:

- (i) Trickling filter: For reduction of BOD load.

- (iii) Aeration Tanks (two no.): For further reduction of BOD.
 (iii) Clarifiers (two no.): For settling and separation of Bio-sludge.
 (iv) Guard Ponds (four no.): Storing of treated effluent for final quality tests prior to sending to the tertiary treatment facilities.

Oily waste streams from process units, laboratory, process / off-site pumping stations, loading areas, pipe trench drainage, etc. are collected in the main receiving sump and taken to the TPI.

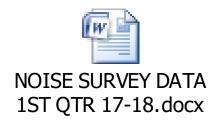
After free oil removal the in TPI effluent is collected in surge pond-1/2. After surge pond, the total flow is taken to Dissolve Air Floatation (DAF) section. Before effluent entering to the DAF, pH of the effluent is adjusted by sulphuric acid to about 7.5 to 8.0. The DAF separator removes most of the remaining oil from inlet effluent.

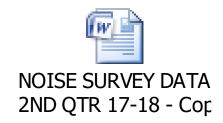
After primary treatment the effluent divided in two streams.

One stream goes to the trickling filter along with screened, de-gritted, domestic sewage (from the canteen / toilets etc.). The effluent from the trickling filter is taken to the transfer sump from where a part of it is re-circulated back to the trickling filter and the remaining part is sent to the Aeration tank -1. Nutrients mainly nitrogen and phosphorous in the form of urea and DAP are added to feed chamber of bio-filter as nutrient for the proper bio-oxidation of the organic matter.

ANNEXURE-A8 **Quarterly Noise Survey Data**

HSE (ENVIRONMENT) DEPARTMENT





ANNEXURE-A9

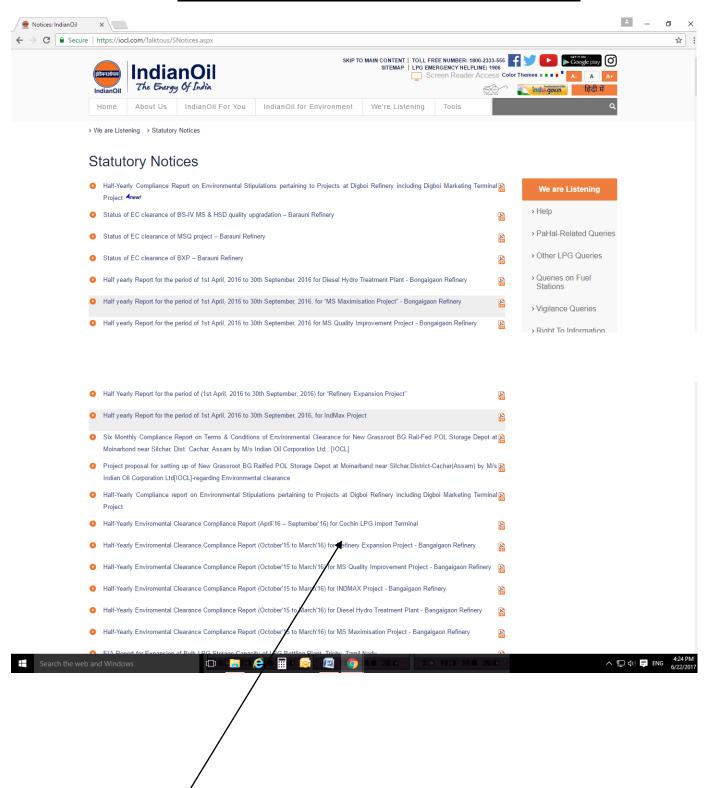
Rain Water Harvesting Data

Status of Rainwater Harvesting							
SI. No	Location	Roof top Area In M ²	Volume of Rainwater harvesting potential (CUM)	Year of implementation			
	lmį	olemented					
1	Rainwater Harvesting at Manjeera Guest House	677	1733	2008-09			
2	Rainwater Harvesting at Deoshri Guest House	581	1487	2008-09			
3	Mandir Complex	833	2132	2011-13			
4	MANAS GUEST HOUSE	639	1636	2011-13			
5	BRPL VIDYALAYA	1361	3484	2011-13			
6	DPS BLOCK-I	704	1802	2011-13			
7	DPS BLOCK-II	1810	4634	2011-13			
8	Artificial Recharge thru' TW # 3 Roof Top water from Canteen, Cycle/Scooter Shades, CISF bldg. etc.	3134	8023	2011-13			
9	Rainwater Harvesting from roof top area of Champa Club	1080	3100	2013-14			
10	Rainwater Harvesting from roof top area of Refinery Club Cum Community Centre	2833	8132	2013-14			
11	Rain Water Harvesting at CISF ADM Building	825	2368	2014-15			
12	Rain Water Harvesting at BGREU Office	275	789	2014-15			
13	CISF Barrack	1050	3013	2015-16			
14	BGR Community Hall	650	1865	2015-16			
15	Gallery of Football Stadium (BGR Township)	988	988 2529				
16	Gallery of Volleyball Stadium (BGR Township)	300	2029				
	Total	17440	46727				

ANNEXURE-A10

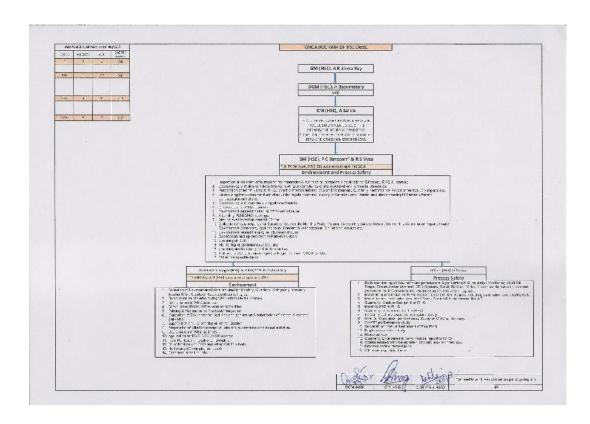
Screen Shot of IOCL Website upload of report

Link: https://iocl.com/Talktous/SNotices.aspx




APPENDIX-A11

HSE Organogram of IOCL-BGR



ANNEXURE-A12

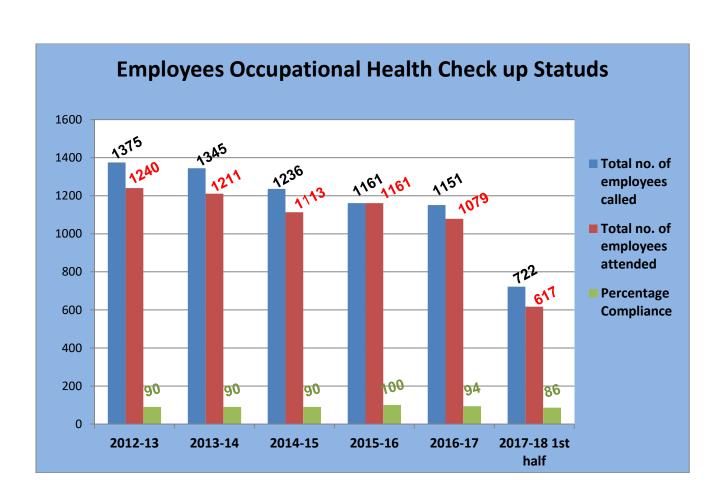
Gazette Notification of BGR Quality Control laboratory (QC Lab) approval under Environment (Protection) Act 1986.



16.0

Appendix-A13

Employees Occupational Heath Check up Status



Appendix-A14

Flare system.

